

# SPAIN Weekly snapshot - Week 6 (3 - 9 Feb 2025)

The charts below are based on figures from the Ministry of Interior and UNHCR estimates. All figures are provisional and subject to change

Refugees & migrants: sea and land arrivals in week 61



## **Arrivals in Spain**

**6,153**Arrivals as of 9 Feb 2025<sup>2</sup>

-39% Dif. 2024

**6,116**Sea Arrivals<sup>2</sup>
Dif. 2024: -39%

37 Land Arrivals<sup>2</sup> Dif. 2024: -27%

590 Arrivals Week 6<sup>1</sup> Dif. last week: +307%

Dif. 2024: -62%

### **■ Western Mediterranean**

**999**Arrivals as of 9 Feb 2025<sup>2</sup>

f Dif. 2024 **962** 

Sea Arrivals<sup>2</sup>
Dif. 2024: -23%

Land Arrivals<sup>2</sup> Dif. 2024: -27%

Arrivals Week 6<sup>1</sup>
Dif. last week: +795%
Dif. 2024: -41%

# Northwest African maritime (Canary Islands)

**5,154**Arrivals as of 9 Feb 2025<sup>2</sup>

-42% Dif. 2024

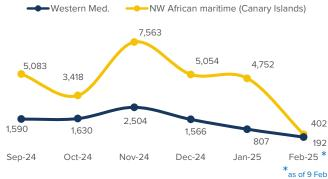
**5,154 Sea Arrivals**<sup>2</sup>
Dif. 2024: -42%

402 Arrivals Week 6<sup>1</sup> Dif. last week: +224% Dif. 2024: -67%

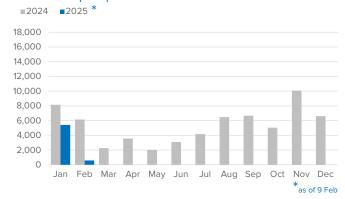
### Arrivals in Spain during the last five weeks<sup>1</sup>



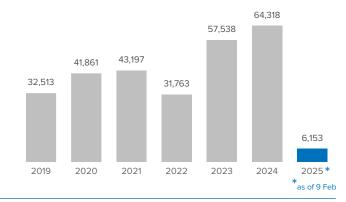
# Arrivals in Spain by route during the last six months<sup>2</sup>



#### Arrivals in Spain per month<sup>2</sup>



#### Arrivals in Spain per year<sup>2</sup>



#### UNHCR / 13 Feb 2025

<sup>2</sup>Based on figures from the Spanish Ministry of Interior and UNHCR estimates