

Uganda Country Refugee Response Plan (UCRRP) Critical Indicator Tracking Matrix - Nyumanzi Reception Centre

New arrivals

2,075

Arrivals since Jan 2025



349

Arrivals in the last reporting week

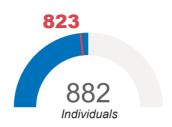
Occupancy

107%

The center is operating over capacity, accomodating a population of

882 compared to its capacity of

823 individuals





.5%	Sector	Indicator	Indicator Description / Standard	Target / Standard	Current status	What is being done - Comments	Status
3))).	Food	Food (Kilocalories/Person/Day)	2,100 kilo calories - The 2,100 kilocalories per person per day standard ensures basic energy and nutritional needs are met, typically provided through three balanced meals within the centres.	2100	2,100	New arrivals at this reception centre are receiving 3 hot meals a day.	•
\$	Health	% Of Arrivals Medically Screened	100 per cent	100	100	All individuals screened prior to registration. No outbreak detected.	•
		Crude Mortality Rate	1 death/10000/day	1	0	No death was reported during the week.	•
		Measles Vaccine Coverage Rate	100 per cent	95	100	157 children were vaccinated against measles. There are adequate vaccines, vaccine supplies and commodities available.	•
		Skilled Birth Attendance	100 per cent	100	0	No delivery was registered.	•
		Under Five Mortality Rate	2 deaths/10000/day	2	0	No death was reported during the week.	•
D	Nutrition	Global Acute Malnutrition	< 10%	10	20	The GAM rate is within the acceptable standards of less than 10% with 11 (10 moderately & 1 severely) malnourished out of 54 children screened.	•
		Severe Acute Malnutrition Rate	< 2%	2	2	1 child was found to be severely malnoursihed of 54 screened for malnutrition.	•
\$	Protection	% Of Persons Individually Registered	100 per cent of the new arrivals should be registered in ProGres V4	100	0	There was no regisitration within the reporting period.	•
Î	Shelter	Accomodation Space	3.5 SQM/person (Has holding capacity of 1,136 individuals)	823	882	The transit centre is at 107% occupancy capacity.	•
H	WASH	Bathing Facilities	One facility per 50 people	18	64	No gap	•
•		Health Promoters Per Refugees	One for 500	2	6	No gap	•
		Latrine Coverage	One latrine stance for 20 persons	44	73	No gap	•
		Water Coverage	Min of 15 litres/person/day	15	43	No gap	•

Indicates that there's a gap

Author: UNHCR Representation in Uganda



Uganda Country Refugee Response Plan (UCRRP) Critical Indicator Tracking Matrix - Nyakabande Transit Centre

New arrivals

Occupancy

Daily new arrivals

5,776

Arrivals since Jan 2025

7

1,464

Arrivals in the last reporting week

214%

The center is operating over capacity, accomodating a population of

2,427 compared to its capacity of

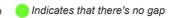
1,136 individuals



Individuals



	Sector	Indicator	Indicator Description / Standard	Target / Standard	Current status	What is being done - Comments	Status
300	Food	Food (Kilocalories/Person/Day)	2,100 kilo calories - The 2,100 kilocalories per person per day standard ensures basic energy and nutritional needs are met, typically provided through three balanced meals within the centres.	2100	2,100	New arrivals at this transit centre are receiving 3 hot meals a day.	•
Ż	Health	% Of Arrivals Medically Screened	100 per cent	100	100	All individuals screened prior to registration. No outbreak detected.	•
•		Crude Mortality Rate	1 death/10000/day	1	0	No death was reported during the week.	•
		Measles Vaccine Coverage Rate	100 per cent	95	100	575 children were vaccinated against measles. There are adequate vaccines, vaccine supplies and commodities available.	•
		Skilled Birth Attendance	100 per cent	100	0	No delivery was registered.	•
		Under Five Mortality Rate	2 deaths/10000/day	2		No death of under 5 years was reported during the week.	•
P	Nutrition	Global Acute Malnutrition	< 10%	10	7	16 children (14 moderate and 2 severe) were found to be malnourished out of 240 children assessed for malnutrition. Those identified have been enrolled on treatment and being monitored.	•
		Severe Acute Malnutrition Rate	< 2%	2	1	2 children were found to be severely malnourished out of 240 children screened. Pendular movements are affecting treatment schedules for patients enrolled in the nutrition program.	•
	Protection	% Of Persons Individually Registered	100 per cent of the new arrivals should be registered in ProGres V4	100	44	Registration activities resumed on 13 January 2025 and are gradually gaining momentum.	•
Î	Shelter	Accomodation Space	3.5 SQM/person (Has holding capacity of 823 individuals)	1136	2,427	The transit centre is at 214% occupancy capacity.	•
<u> </u>	WASH	Bathing Facilities	One facility per 50 people	49	23	There's a gap of 26 bathing facilities.	•
		Health Promoters Per Refugees	One for 500	5	7	No gap	•
		Latrine Coverage	One latrine stance for 20 persons	121	95	There's a gap of 79 latrine stances.	•
		Water Coverage	Min of 15 litres/person/day	15	45	No gap	•





Uganda Country Refugee Response Plan (UCRRP) Critical Indicator Tracking Matrix - Matanda Transit Centre

New arrivals

Occupancy

4,273

Arrivals since Jan 2025

856

Arrivals in the last reporting week

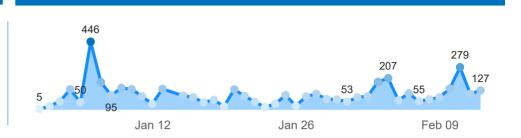
329%

The center is operating over capacity, accomodating a population of

2,366 compared to its capacity of

720 individuals





Daily new arrivals

Sector	Indicator	Indicator Description / Standard	Target / Standard	Current status	What is being done - Comments	Status
Food	Food (Kilocalories/Person/Day)	2,100 kilo calories - The 2,100 kilocalories per person per day standard ensures basic energy and nutritional needs are met, typically provided through three balanced meals within the centres.	2100	2,100	New arrivals at this transit centre are receiving 3 hot meals a day.	•
Health	% Of Arrivals Medically Screened	100 per cent	100	100	All individuals screened prior to registration. No outbreak detected.	•
	Crude Mortality Rate	1 death/10000/day	1	0	No death registered.	•
	Measles Vaccine Coverage Rate	100 per cent	95	100	255 children were vaccinated against measles. There are adequate vaccines, vaccine supplies and commodities available.	•
	Skilled Birth Attendance	100 per cent	100	100	1 delivery was registered.	•
	Under Five Mortality Rate	2 deaths/10000/day	2	0	No child under 5 died during this reporting period.	•
Nutrition	Global Acute Malnutrition	< 10%	10	6	10 children were identified malnourished (7 moderate and 3 severe) out of the 167 children screened for malnutrition.	•
	Severe Acute Malnutrition Rate	< 2%	2	2	3 children were found to be severely malnourished out of 167 children screened for malnutirtion.	•
Protection	% Of Persons Individually Registered	100 per cent of the new arrivals should be registered in ProGres V4	100	23	Registration activities are gradually gaining momentum despite the ongoing influx of arrivals.	•
Shelter	Accomodation Space	3.5 SQM/person (Has holding capacity of 720 individuals)	720	2,366	The transit centre is at 329% occupancy capacity.	•
WASH	Bathing Facilities	One facility per 50 people	47	25	There is a gap of 22 bathing facilities.	•
•	Health Promoters Per Refugees	One for 500	5	2	There is a gap of 3 hygiene promoters.	•
	Latrine Coverage	One latrine stance for 20 persons	118	25	There is a gap of 93 latrine stances.	•
	Water Coverage	Min of 15 litres/person/day	15	46	No gap	•

Indicates that there's a gap

Uganda Country Refugee Response Plan (UCRRP) Critical Indicator Tracking Matrix - **Kiryandongo Reception Centre**

As of 07/02/2025 - 13/02/2025

New arrivals

5,761

Arrivals since Jan 2025



1,021

Arrivals in the last reporting week

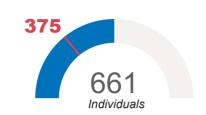
Occupancy

176%

The center is operating over capacity, accomodating a population of

661 compared to its capacity of

375 individuals





200	Sector	Indicator	Indicator Description / Standard	Target / Standard	Current status	What is being done - Comments	Status
	Food	Food (Kilocalories/Person/Day)	2,100 kilo calories - The 2,100 kilocalories per person per day standard ensures basic energy and nutritional needs are met, typically provided through three balanced meals within the centres.	2100	2,100	New arrivals at this reception centre are receiving 3 hot meals a day.	•
	Protection	% Of Persons Individually Registered	100 per cent of the new arrivals should be registered in ProGres V4	100	86	Registration actvities are progressing smoothly with minimal gaps.	•
Î	Shelter	Accomodation Space	3.5 SQM/person (Has holding capacity of 1,136 individuals)	375	661	The transit centre is at 176% occupancy capacity.	•
H	WASH	Bathing Facilities	One facility per 50 people	13	33	No gap	•
•		Health Promoters Per Refugees	One for 500	1	2	No gap	•
		Latrine Coverage	One latrine stance for 20 persons	33	26	There's a gap of 7 latrine stances.	•
		Water Coverage	Min of 15 litres/person/day	15	61	No gap	•



Health indicators are not included as the new arrivals are already screened at the Nyumanzi reception centre

Indicates that there's a gap

Author: UNHCR Representation in Uganda

Uganda Country Refugee Response Plan (UCRRP) **Critical Indicator Tracking Matrix - Lokung Collection Point**

As of 07/02/2025 - 13/02/2025

New arrivals

2,255

Arrivals since Jan 2025

295

Arrivals in the last reporting week

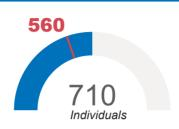
Occupancy

127%

The center is operating over capacity, accomodating a population of

710 compared to its capacity of

560 individuals





Sector	Indicator	Indicator Description / Standard	Target / Standard	Current status	What is being done - Comments	Status
Food	Food (Kilocalories/Person/Day)	2,100 kilo calories - The 2,100 kilocalories per person per day standard ensures basic energy and nutritional needs are met, typically provided through three balanced meals within the centres.	2100	2,100	New arrivals at this reception centre are receiving 3 hot meals a day.	•
Health	% Of Arrivals Medically Screened	100 per cent	100	100	All individuals screened prior to registration. No outbreak detected.	•
	Crude Mortality Rate	1 death/10000/day	1	0	No death was reported during the week.	
	Measles Vaccine Coverage Rate	100 per cent	95	100	146 children were vaccinated against measles. There are adequate vaccines, vaccine supplies and commodities available.	•
	Skilled Birth Attendance	100 per cent	100	0	No delivery was registered.	•
	Under Five Mortality Rate	2 deaths/10000/day	2	0	No death was reported during the week.	•
Nutrition	Global Acute Malnutrition	< 10%	10	22	11 children were identified malnourished (9 moderate and 2 severe) out of the 50 children screened for malnutrition.	•
	Severe Acute Malnutrition Rate	< 2%	2	4	2 children were found to be severely malnourished out of the 50 children screened for malnutirtion.	•
Protection	% Of Persons Individually Registered	100 per cent of the new arrivals should be registered in ProGres V4	100	51	Registration activities are gradually gaining momentum and progressing smoothly.	•
Shelter	Accomodation Space	3.5 SQM/person (Has holding capacity of 1,136 individuals)	560	710	The transit centre is at 127% occupancy capacity.	•
WASH	Bathing Facilities	One facility per 50 people	14	112	No gap	•
	Health Promoters Per Refugees	One for 500	1	4	No gap	•
	Latrine Coverage	One latrine stance for 20 persons	36	89	No gap	•
	Water Coverage	Min of 15 litres/person/day	15.4	155	No gap	•

Indicates that there's a gap



Uganda Country Refugee Response Plan (UCRRP) Critical Indicator Tracking Matrix - **Bubukwanga Transit Centre**

New arrivals

524

Arrivals since Jan 2025



115

Arrivals in the last reporting week

Occupancy

24%

The center is operating within capacity, accomodating a population of

125 compared to its capacity of

520 individuals





Daily new arrivals

200.	Sector	Indicator	Indicator Description / Standard	Target / Standard	Current status	What is being done - Comments	Status
333	Food	Food (Kilocalories/Person/Day)	2,100 kilo calories - The 2,100 kilocalories per person per day standard ensures basic energy and nutritional needs are met, typically provided through three balanced meals within the centres.	2100	2,100	New arrivals at this reception centre are receiving 3 hot meals a day.	•
\$	Health	% Of Arrivals Medically Screened	100 per cent	100	100	All individuals screened prior to registration. No outbreak detected.	•
		Crude Mortality Rate	1 death/10000/day	1	0	No death was reported during the week.	•
		Measles Vaccine Coverage Rate	100 per cent	95	100	41 children were vaccinated against measles. There are adequate vaccines, vaccine supplies and commodities available.	•
		Skilled Birth Attendance	100 per cent	100	0	No delivery was conducted during the week	•
		Under Five Mortality Rate	2 deaths/10000/day	2	0	No death was reported during the week.	•
B	Nutrition	Global Acute Malnutrition	< 10%	10	0	No malnutrition detected from the 16 child screened	•
		Severe Acute Malnutrition Rate	< 2%	2	0	No malnutrition detected from the 16 child screened	•
	Protection	% Of Persons Individually Registered	100 per cent of the new arrivals should be registered in ProGres V4	100	80	Registration activities are gradually gaining momentum and progressing smoothly.	•
Î	Shelter	Accomodation Space	3.5 SQM/person (Has holding capacity of 1,136 individuals)	520	125	The transit centre is within capacity.	•
F	WASH	Bathing Facilities	One facility per 50 people	3	25	No gap	•
•		Health Promoters Per Refugees	One for 500	1	4	No gap	•
		Latrine Coverage	One latrine stance for 20 persons	6	25	No gap	•
		Water Coverage	Min of 15 litres/person/day	15	216	No gap	•

Indicates that there's a gap

Author: UNHCR Representation in Uganda