



5.7M

Refugees and asylum seekers

5.3M Refugees

470K **Asylum seekers**

7→ 18.4MInternally Displaced Persons 17.1M | 1.3M Conflict Natural/Other

198K Refugee returnees in 2025

Annual Statistical Report 2024

Sudan Situation

3.1M **Sudanese** Refugees

Post 15 Apr 2023

10.5M

Internally Displaced in Sudan

842K

Refugees hosted in Sudan

107K

Refugee returnees in 2025



2.3M

South Sudanese Refugees

2.0M

Internally Displaced in South Sudan

560K

Refugees hosted in South Sudan

82K

Refugee returnees in 2025

Ethiopia Situation



162K

Ethiopian Refugees

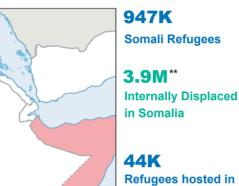
1.9M***

Internally Displaced in Ethiopia

1.1M Refugees hosted in

3K Refugee returnees in 2025

Somalia Situation



98 Refugee returnees

Somalia

Burundi Situation



321K

Burundi Refugees

92K

Internally Displaced in Burundi

92K****

Refugees hosted in Burundi

4K

Refugees: 44K

Returnees: 98

3.9M**

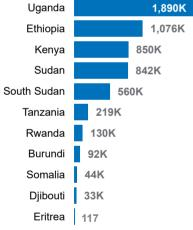
IDPs:

***For further details on the methodology used to derive this figure, please refer to the

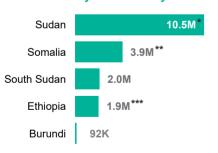
Feedback: DIMAEHAGL@unhcr.org

Refugee returnees in 2025

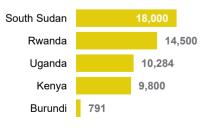
Refugees and Asylum seekers by CoA




Total IDPS by host country



Stateless Persons by host country



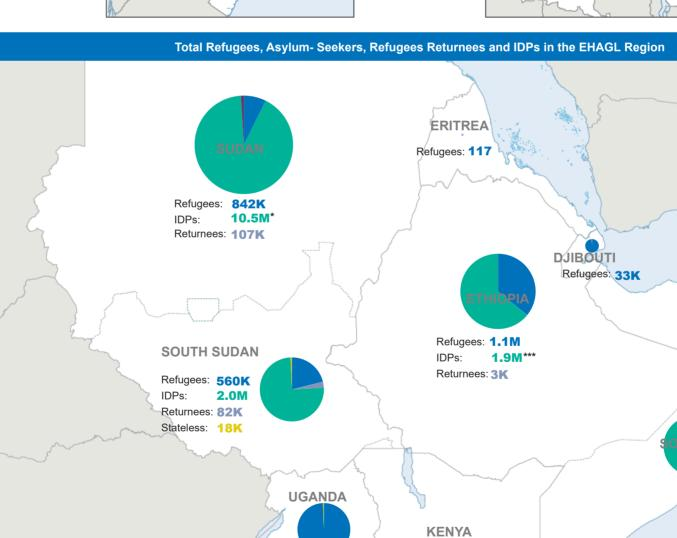
Refugee Returnees in 2025



Ethiopia



in 2025



Refugees: 1.9M

Stateless: 10K

RWANDA

Refugees **TANZANIA** BURUNDI *The decrease is primarily due to increased return movements. Refugees: 92K**** **This figure includes seasonally displaced individuals due to natural disasters.

Refugees: 850K

Stateless: 10K

Returnees: 4K

Stateless: 1K

Returnees

Stateless

Refugees: 130K

92K

Stateless: 15K

Returnees: 1K