

South Sudanese Refugees in Sudan

as of 30 June 2025

South Sudanese Refugees and Asylum-seekers1



198.481 Households

Average Family Size

Registration Status

461.065 Individual registration

104.342

Household registration

89,580 Un-registered

16%

Population Distribution

67% of population live in camps



Persons with Disabilities



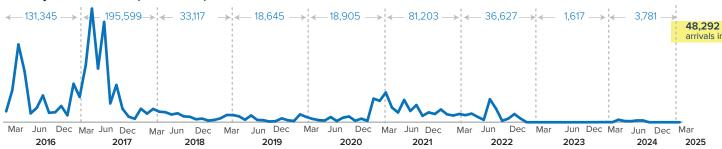
3% of registered population are persons with disabilities

Unaccompanied and Separated Children

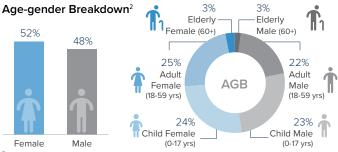


10,407

Monthly Arrival Trends (2016-2024)



¹ Total number of refugees is the sum of UNHCR/ Commissioner of Refugees (CoR) registered population and Immigration and Passport Police (IPP) registered & unregistered refugees. Government sources estimate a total of 1.3 million South Sudanese refugees in Sudan; however, these data require verification.



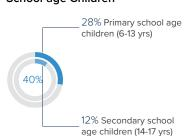
Reproductive- age Women/Girls²



Household Distribution²



School-age Children²



Population distribution statistics are based on registered individuals only

