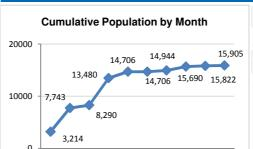


GENDRASSA

Camp Snapshot April 2013

Refugee Population 15,905 as of 30/04/2013 Camp Opened: July 2012



Population Snapshot						
n by Month	Nbr of Household	3,675				
45.005	Avg Household size	4.3				
15,905 1,706 15,690 15,822	% of Children (<18)	59%				
	% of Women & Children	82%				
	Refugee Registration:					
	Level II registration completed					
1 1 1 1	Riometric verification on going					

Geographic Snapshot

Gendrassa Camp is located in Guffa Payam, Maban County, Upper Nile State

GPS Coordinates Long 33.825531

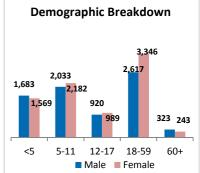
Lat 9.976653

Distance from Border

Size of Camp Area 347 hectares

m²/Person 232





Contextual Background

Area of Origin Sudan, Blue Nile State (Kukur, Buak, Kulak and Soda areas)

Ethnicity Mainly Ingassana and Jumjum, Urduk, Baldago, Balila, Birga, Dwala, Fur, Jundi, Magaya, Mayak, Nuba **Main Occupation** Predominant is agriculture (around 70%), nomadic pastoralist and, for Ingassana, artisanal gold mining

	Meeting Calendar	Administrative Structure						
7	14:30 Health/Nutrition @UNHCR	Upper Nile State Authorities						
MON	11:00 Education Coordination @UNHCR (biweekly)	Governor: M. Simon k RRC Director Malakal:		Deputy Governor: M. John Ivo				
TUE	15:00 Gendrassa WASH/outbreak @OXFAM	Local Authorities County Commissioner: John Juma						
	16:00 Logistic @UNHCR	RRC Coordinator Mab	an: M. Alex Balla	RRC Refugee Coordinator:	RRC Refugee Coordinator: M. Yohannes Luul			
	11:00 Nutrition Coordination @UNHCR		Operational Re	efugees Committees				
G	11.00 Nutrition Coordination (#ONACI	Camp Committee	15 members (13% F)	Joint Committees	24 members (25% F)			
WED	14:30 Maban WASH Coord @Solidarite	Women Committee	20 members (100% F)	PTAs	25 members (50% F)			
	(Gendrassa)	Youth Committee	20 members (50% F)	Education Committee	25 members (50% F)			
	14:30 Security @UNHCR	Community Watch	32 members (0% F)					
王	15:00 Coordination Meeting @UNHCR	Highlights UNHCR began on 06 May 2013, the relocation of 18,200 Sudanese refugees from flood prone Jamam						
	14:30 Case management @UNHCR	refugee camp, to the new site, Kaya, ahead of the onset of this year's seasonal rains. Clashes between host and refugee communities in Doro camp illustrate the possible threat of civil						
Æ	15:00 Protection @ UNHCR (both biweekly)	unrest across Maban. Efforts are underway to bring the two communities together. Over 95% of refugee children have been immunized during the national polio immunization campaign this month. To date over 9,500 refugee children have been registered in camp schools in Doro, Gendrassa and Jamam.						
	15:00 Health Coord @UNHCR							

UNHCR gratefully aknowledges the support of the following prtners in Doro Camp











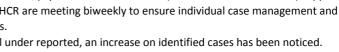


Gendrassa Monthly Updates

Protection

By the end of April, preparations for biometric verification are in full swing. UNHCR and camp management are spreading messages on schedules and making preparations to support vulnerables. The experience of Doro demonstrated that through targeted measures such as transport assistance for vulnerables and repeated communication of messages on schedules the numbers of no-shows and inactivations can be reduced.

SGBV	SGBV Referral System	activated follow up	al pathway finalised: health, psychosocial and material (based on individual needs) suppo ed. Partners and UNHCR are meeting biweekly to ensure individual case management an up of identified cases. h SGBV cases are still under reported, an increase on identified cases has been noticed.							
S	# Reported cases		n/a							
	# Cases receiving support		n/a		0					
	# Refugees Trained in GBV		n/a	AL SA						
# of Child Friendly Spaces Monthly Average Attendance % Girls attending UM-SC Mechanism		;	8							
		ance	n/a							
rot	% Girls attending	% Girls attending								
면 UM-SC Mechanism		Family Tra	cing and Reunification	Mechanism	ı established					
წ	# LIM SC identified & doc	umantad	n/a	# Positive ETR	n/a	# Foster care arrangements n/a				





Foster care arrangements

n/a

% of Female Teachers

JNHCR/P. Rulashe Photo Credits:

n/a

50%

nd Reunification Mechanism established # UM-SC identified & documented

n/a

Education Indicator Value Standard % F Indicator Value Standard						
Indicator	Value	Standard	% F	Indicator	Value	Standard
of Refugees Enrolled in Primary School*	83.4%	100%	40.8%	Number of Students per Teacher	54	40

Positive FTR

Registration and analysis of data is ongoing. The first phase os teachers training in English Language had been completed.

* Crude Enrollement Rate: students older than 13 years have been taken into account

Water and sanitation									
Indicator	Indicator	Value	Standard						
Avg water available (litres/person/day)	25	>=20	Crude Toilet Coverage	14	<=20				
Nbr of persons per usable water taps	88	<80	% of families with family shared latrines**	114%	100%				
Water collected at HH level (litres/person/day)	n/a	>=20	% of PoC receiving >=450g soap/person/month	100%	100%				

2 productive boreholes have been completed this month. Pumping tests are on going to determine the yield of these boreholes.37 latrines were completed for schools. Decomissionning and replacement of latrines are continuing across the camp. Gendrassa shows good wash indicators with 14 persons per latrine and 25l /pers/day.

**Family latrines are shared among more or less 4 families, based on a average household size of 5 members, to respect the standard of 20 persons per drop-hole. A pourcentage higher than 100% means that in some cases latrines are shared among 3 families or less

Health/Nutrition										
Indicators	Value	Standard	Indicator	Value	Standard	Indicator	Value	Standard		
CMR/10,000/day	0.2	<1	# Persons/Health Facility	5,280	<10,000	% of U5 GAM	12.1%	<10%		
U5 MR/10,000/day	0.4	<2	Health Facility Utilisation	4.8	<50	% of U5 SAM	3.5%	<2%		



Photo Credits: UNHCR/P.

% Average Monthly Attendance

The crude and under five mortality kept below the emergency threshold.

UNHCR and Partners provided primary health services to refugees and access improved to health posts. The most common cause of OPD consultations are LRTI, URTI, AWD and malaria. HepE outbreak is on-going since May 2012and as of April 28, 2013, a total of 1,111 HepE cases and 14 deaths recorded sinc start of outbreak .Attack rate for symptomatic jaundice was 7% for epidemologocal week 17. No other outbreak reported. Targeted and Blanket Supplementary feeding programmes for children under fives, pregnant and lactating women

resumed in April following one month of Interruption.IMC took over running of outpatient therapeutic feeding programme from MSF-H.The programme will be run at 4 nutrition centres.

General Food Distribution								
Date of last distribution 26th of March Length of ration 30 Days Next planned distribution 27th of April								
Avg Kcal/person/day provided	2,109	Planned beneficiaries	3	15,900		Served beneficiairies	15,900	