

# REFUGEE SURVEILLANCE UPDATE (MABAN AND YIDA)

## **Epidemiological Week 24**

10<sup>th</sup> – 16<sup>th</sup> June 2013

#### **Highlights**

- The proportion of health facilities in Maban that submitted the weekly reports to the state and central level was 19 bringing completeness to 82.6% (19 out of 23). (See list of health facilities in Maban and supporting partners on page 2). All facilities serving the refugees in Maban reported on time in week 24, while those serving the host communities were 12 out of 16 facilities.
- All the three health facilities serving Yida refugee camp reported on time this week.
- Acute watery diarrhea was the leading priority disease recorded in the refugee camps (70.7%), followed by Malaria (16.5%), AJS (6.7%), and Acute bloody diarrhea (6.0%).
- One hundred and fifty one (151) suspected Acute Jaundice Syndrome (AJS) cases (or Hepatitis E cases) and 4 related deaths were recorded from Maban and Yida in week 24. Of the total cases, 138 (91.4%) were reported from Maban refugee camps, and 13 (8.60%) from Yida refugee camp. No case was reported from the host community this reporting week.
- Of the cases from Maban, 43.5% of the cases were reported from Doro, followed by Gendrassa 33.3%, Batil 13.0%, and Kaya 10.2%.
- The cumulative AJS cases recorded from Maban refugee camps are 10,569 and 191 related deaths, while 435 AJS cases and 13 related deaths have been recorded in Yida from the beginning of the outbreak till week 24.
- Four measles cases were reported this week in Gendrassa and Kaya.
- Measles mass vaccination in all camps has been conducted from  $17^{th} 22^{nd}$  June 2013
- Three Meningitis cases were reported this week in Doro and Kaya and samples were taken to rule out Neisseria Meningitides

## **Reporting Performance**

The total number of health facilities in Maban expected to report for *Early Warning and Alert Response Surveillance* (EWARS) system this week is 23. Of these, 16 serve the host community, seven serve refugee camps in Maban, and three serve Yida refugee camp. Two of the three silent health facilities serving the host community are operating but not reporting due to the long distance from Bunj town and lack of communication facilities.

Table 1: Health facilities serving refugee and host communities in Maban and Yida

FACILITY IN MABAN	WK18	WK19	WK20	WK21	WK22	WK23	WK24
Doro camp clinic - MSF-B	1	1	1	1	1	1	1
Jamam CAMP - MSF-H CLINIC	1	1	1	1	1	1	closed
Batil - GOAL clinic(west & South)	1	1	1	1	1	1	1
Batil - MSF-H	1	1	1	1	1	1	1
Batil - Medair SE Clinic	1	1	1	1	1	1	1
Gendrassa - MSF H	1	1	1	1	1	1	1
Gendrassa - IMC	1	1	1	1	1	1	1
Kaya - IMC					1	1	1
Bunj PHCC - Relief International	1	1	1	1	1	1	1
Bunj Hospital SP - MoH	1	1	1	1	1	1	1
Dangaji PHCU - Relief International	1	1	1	1	1	1	1
Gesm Allah PHCU- Relief International	1	1	1	1	1	1	1
Jamam PHCU - GOAL	1	1	1	1	1	1	1
Genkwata PHCU - MOH	1	1	1	1	1	1	1
Thuaye PHCU - MOH	1	1	1	1	1	1	1
New Guffa PHCU - MOH	1	1	1	1	1	1	1
Khor Tumbak PHCU - MOH							
Puomky PHCU - Relief International							
Doro PHCU - SIM	1	1	1	1	1	1	1
Liang PHCU - Relief International	1	1	1	1	1	1	1
Nila PHCU - Relief International	1	1	1	1	1	1	1
Sheta PHCU - Relief International	1	1	1	1	1	1	1
Baugaya PHCU - GOAL							
Thonkayo						1	
<b>Total Facilities Reporting</b>	19	19	19	19	20	21	19
FACILITIES IN YIDA	WK18	WK19	WK20	WK21	WK22	WK23	WK24
Wang Kuat PHCC - Care International	0	1	1	1		1	1
Yida PHCC - Care International	0	1	1	1		1	1
MSF-France Clinic	1	1	1	1	1	1	1
<b>Total Facilities Reporting</b>	1	3	3	3	1	3	3

## **Epidemic Prone Disease Reported**

### **Acute Watery Diarrhea (AWD)**

A total of 1585 AWD cases were reported in Maban and Yida Refugee camps during this reporting week with no related death. AWD accounted for 70.7% of the priority diseases reported this week. Proportion of cases below five years was at 62.9% of all reported AWD cases in all the camps.

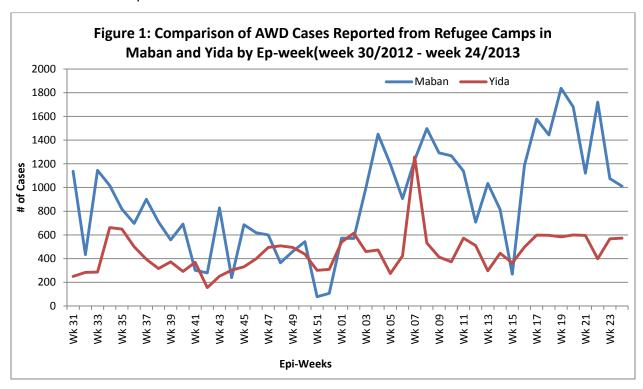


Figure 1 shows a comparison of AWD cases reported by Epi-week in year 2012 -2013 from facilities serving the Refugees in Maban and Yida. The incidence rate of AWD in the camps of Maban decreased in week 24. The cases among the Host community in Maban decreased to 237 from 281 the previous week with no related death.

#### **Dysentery (ABD)**

A total of 135 cases of ABD with no related death were reported in week 24 from the refugee camps. This week recorded more cases compared to the previous week (116). Proportion of cases in children below five years increased to 50.4% from 46.5% the previous week.

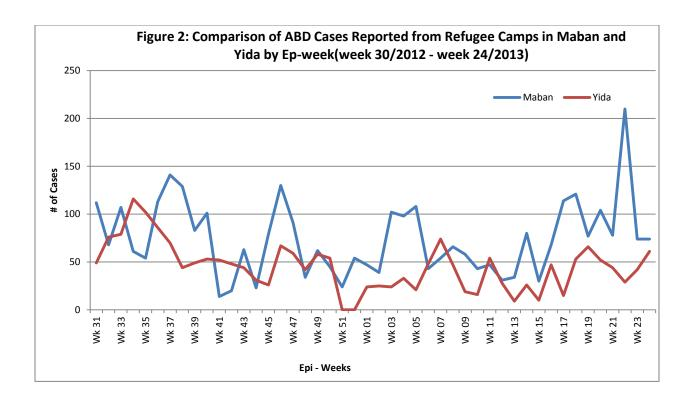
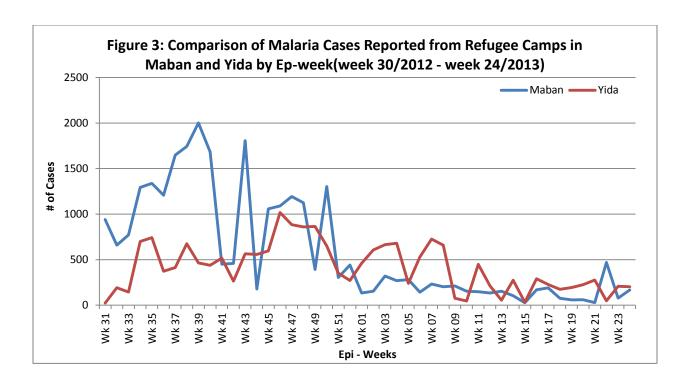


Figure 2 above shows a comparison of ABD cases reported by Epi-week and year 2012 – 2013 in Maban and Yida camps. The ABD trend reported from the refugee camps in Maban increased this week. The ABD incidence among the host community in Maban decreased to 102 from 157 cases in the previous week.

#### Malaria

Malaria incidence increased this week to 370 compared to 286 cases in the previous week with no related death. Out of all the cases, 26.8% were reported in children below five years of age. In Maban County, 547 cases of malaria with no related death were reported from facilities serving the host community. Malaria cases increased this week compared to those recorded in the previous week (502). The under 5 years old in the host community had a higher incidence of malaria (38.2%) than those in the refugee camps (26.8%). The incidence of malaria among children has for a long time been higher in the host community than in the refugee camps in Maban.

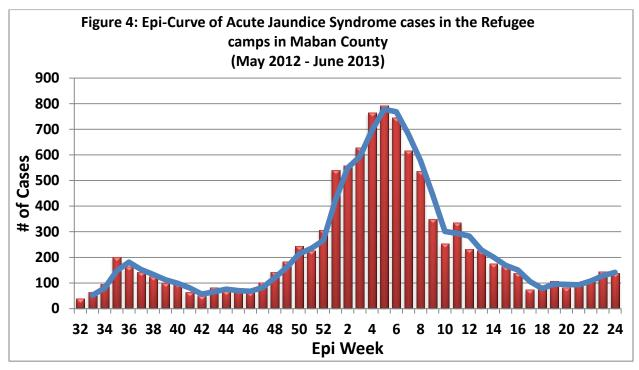
Figure 3 below shows a comparison of the incidence of malaria in Maban and Yida.

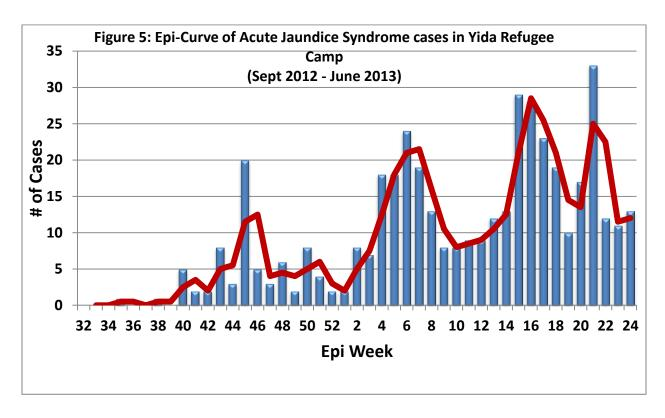


### **Acute Jaundice Syndrome (AJS)**

A total of one hundred and fifty one (151) suspected Acute Jaundice Syndrome cases (or Hepatitis E cases) and four related deaths were recorded from Maban and Yida in week 24. 91.4% of new AJS cases were recorded in Maban refugee camps, and 8.6% in Yida refugee camp (figure 4 and 5 for AJS Epi-Curve in Maban and Yida). No case was reported from the host community this week. As shown in figures 4 and 5 below, a cumulative AJS cases recorded from Maban refugee camps was 10,569 and 191 related deaths, while 435 AJS cases and 13 related deaths were recorded in Yida from the beginning of the outbreak till week 24. Cases in Yida remained low this week. New cases recorded in Maban refugee camps continued to present an irregular pattern for several weeks in a row. Compared to previous weeks, AJS/HEV cases from Batil have reduced remarkably since mid-February. Gendrassa and Jamam (Now Kaya) are still reporting high numbers of AJS/HEV cases compared to the previous months. Cases from Doro this week have doubled. According to information from the community in the Doro camp, many HEP. E suspected cases are not visiting health facilities. They instead prefer visiting traditional healers. Similarly, deaths in the community due to Hep E are not being captured. Together with UNHCR and partners, we are introducing a community reporting mechanism and health promotion program to improve the epidemic reporting and create more awareness about the disease. The pattern of the epidemic is unpredictable as upsurges and declines are irregular.

Community awareness and good sanitation and hygiene practices continue to be emphasized throughout the camps and the host community. MoH, WHO, UNHCR, and other health and WASH partners continue to implement different activities to improve the control of the outbreak.





Other Disease: No Cholera, Viral Hemorrhagic fever or Influenza like illness was reported during this week.

Table 2: Summary of Priority Diseases in Maban and Yida Refugee camps week 24

Camps	Dor	·o	Batil		Gendrass a		Kaya		Maban TOTAL		Yida		Yida TOTAL		Host Communit y	
Cases/ Death																
	С	D	С	D	С	D	С	D	С	D	С	D	С	D	С	D
Suspected Cholera	0	0	0	0	0	0	0	0	0	0	0	0	0	0	0	0
AWD	399	0	441	0	83	0	85	0	1008	0	573	1	573	1	237	0
BD	26	0	7	0	24	0	15	0	72	0	61	0	61	0	102	0
Meningitis	2	0	0	0	0	0	1	0	3	0	0	0	0	0	0	0
Measles	0	0	0	0	3	0	1	0	4	0	0	0	0	0	0	0
AFP	0	0	0	0	0	0	0	0	0	0	0	0	0	0	0	0
AJS	60	1	18	1	46	0	14	2	138	4	13	0	13	0	0	0
VHF	0	0	0	0	0	0	0	0	0	0	0	0	0	0	0	0
Malaria	111	0	30	0	3	0	23	0	167	0	203	0	203	0	547	0
Neonatal Tetanus	0	0	0	0	0	0	0	0	0	0	0	0	0	0	0	0
Total	598	1	496	1	159	0	139	2	1392	4	850	1	850	1	886	0

<u>Key:</u> AWD – Acute Watery Diarrhea, , ABD – Blood Diarrhea/Dysentery, Men – Meningitis, AJS – Acute Jaundice Syndrome, AFP – Acute Flaccid Paralysis/Polio , NT - Neonatal Tetanus, 0 -Zero Report, C – Cases , D - Deaths , Timely reports - Reports received before Wednesday 10:00am, Completeness - Proportion of health facilities reporting in a county/state, Timeliness - Proportion of county in a state reporting on time. HFs- Health Facilities, EPI-Expanded program for immunization

For comments or questions, please contact: Surveillance Department, MoH-RSS, Tel: 0955551147; 0922186571; E-mail: outbreak\_ss\_2007@yahoo.com, HF radio frequency: 8015 USP; CELL CALL: 7002





The Weekly Surveillance Bulletin is produced with the support UNH