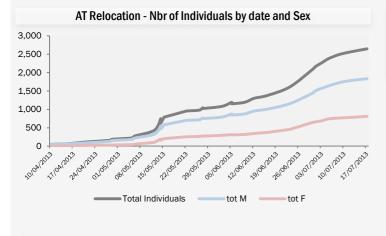
## **Ajuong Thok Relocation**

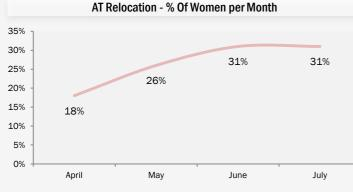
22 July 2013

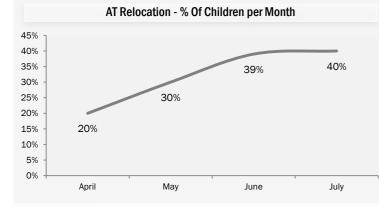
## The UN Refugee Agency

**UNHCR Juba** 

## **Trends in Refugee Population Movements**





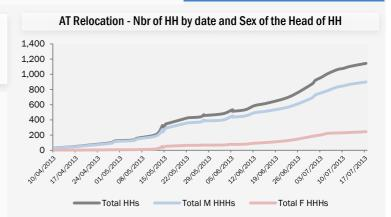


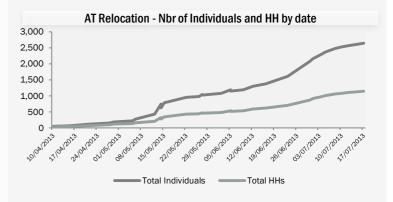
## Refugee relocation to Ajuong Thok **Trends analysis**

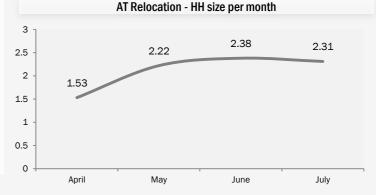
Two pics in relocation (first two weeks of May and second half of June), both followed by a reduced movement:

- Women presence start to increase since the second half of June passing from 18% of the total population to 31% in June but it is now stable. Children presence follows a similar trend:
- Number of household is growing slower than number of individuals indicating or family reunifications on going or late movements of households involving all or more members. In fact household average size growth from 1.53 (April) to 2.38 (June). A stop is observed during the month of July.
- Female Headed Household, who were no present during the first month of relocation, start to relocate since the second half of May but the trend seems to stop at the beginning of July.
- According to ProGres data, as of 13th of June 2013, among Refugees relocated from Yida (73.4% of total AT population), 181 household (for a total of 381 individuals) still has family members in Yida (for a total of 543 individuals).

Figures seem to indicate an initial hesitation, followed by a more clear interest in relocation, involving not only adult men but also women and children. The movement seems to get arrested at the end of June/beginning of July.







Sources ProGres, AT Relocation updates For more information, contact

TORNIERI@unhcr.org