POPULATION STATISTICS AS OF 30-Nov-13 DORO

UNHCR
The UN Refugee Agency

WEEKLY NEW REGISTRATION
Week 48 (24-Nov-13 to 30-Nov-13)

Gender & age breakdown

No New Registration

New Registrations include New Arrivals and New Births

CUMULATIVE STATISTICS

Monthly New Registration Trends

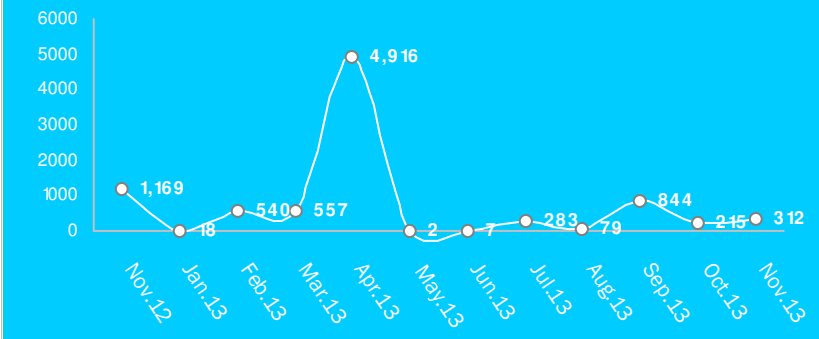

New Registrations include New Arrivals and New Births

Cumulative Gender & age breakdown



Gender & age breakdown by standard sectoral categories

Education

Age Group	M	F	Total
3-5 years	3,237	3,063	6,300
6-13 years	6,282	5,949	12,231
14-17 years	1,711	1,672	3,383

Health

Age Group	M	F	Total
0-5 months	651	635	1,286
6-23 months	1,607	1,494	3,101
24-35 months	1,538	1,453	2,991
36-59 months	2,216	2,061	4,277
<1 years	1,159	1,068	2,227
1-4 years	4,853	4,575	9,428
5-14 years	7,778	7,362	15,140
15-49 years	8,364	9,893	18,257
50+ years	1,043	1,064	2,107

Weekly New Registration Trends

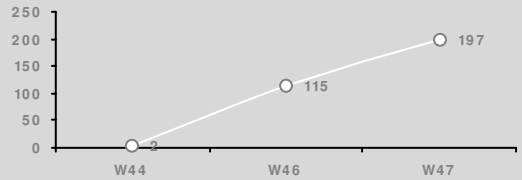

New Registrations include New Arrivals and New Births

Weekly registration
(24-Nov-13 to 30-Nov-13)

TOTAL NEW REGISTRATION: 0
Newly registered HH: 0
Including
- New birth: 0 (0%)
- Minor: 0 (0%)
- Female: 0 (0%)
- Unaccompanied and separated children: 0
- Women at risk: 0
* All individuals with specific needs have been referred to concerned partners
* An individual may have more than one specific needs

INACTIVE/CLOSURE AND REACTIVATION:
- Died: 0
- Inactivation: 0
- Reactivation: 0
- Rejection: 0

Transfer IN: Transfer OUT:

Cumulative statistics and trends

TOTAL POPULATION REGISTERED TO DATE:
- 47,159 individuals
- 12,089 households
-Female headed households: 4,911(41%)

Cumulative statistics
From 01-Jan-13 To 30-Nov-13
New Registered Refugees: 5,255
New Births: 2,433

Transfer IN:
KAYA - 2543
Doro - 30039
BATIL - 84

Transfer OUT:
KAYA - 60
BATIL - 14
GENDRASSA - 9

CONTACT DETAILS

For specific data request, kindly contact

Juba Information Management Officer
tornieri@unhcr.org
Juba Associate Registration Officer
oot@unhcr.org

Upper Nile Registration Officer
binene@unhcr.org
Upper Nile Registration Associate
amos@unhcr.org