Za'atri | Jordan

#### **Public Health Profile** Week 10 | 2 - 8 March 2013

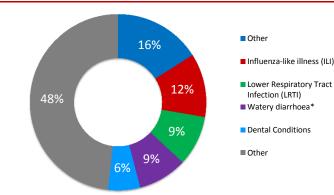
**Refugee population** Total refugee population: 149,956 Demographic breakdown: > 60 1% <mark>2</mark>% 18% 24% 18 - 59 20% 19% 5 - 17 8% 11% 0 - 4 % Male Female

**Key facts** Camp opened: July 2012 Jordan

Indicators at a glance		
1 Health utilisation rate	6.2	8
2 Number of consultations per clinician per day	58	8
3 Hospitalisation rate	2.9	<b>P</b>
4 Referral rate		?
5 % deliveries attended by skilled personnel	100%	<b>O</b>
6 Crude Mortality Rate (CMR) (/1000/month)	0.1	<b>O</b>
7 Under-five Mortality Rate (U5MR) (/1000/month)	0.3	0
8 Neonatal Mortality Rate (NNMR) (/1000 livebirths)	0.0	<b>S</b>

### Morbidity

## Acute health conditions (%)



## Top 5 acute health conditions

	% morbidity	# of cases
1 Other	16%	1,979
2 Influenza-like illness (ILI)	12%	1,446
3 Lower Respiratory Tract Infection (LRTI)	9%	1,140
4 Watery diarrhoea*	9%	1,117
5 Dental Conditions	6%	728
- Other	48%	5,955

#### Breakdown of acute health conditions

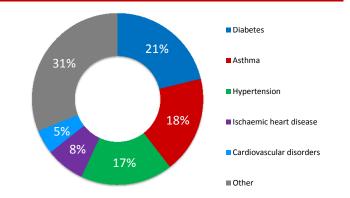
## Notes

This public health profile for Za'atri refugee camp is compiled from health facility data from the following partners:

- French Field Hospital
- Gynécologie Sans Frontières JHAS Clinic
- .
- MDM clinic Moroccan Field Hospital RMS Field Hospital •
- .
- Saudi clinic

Data is collected using standardised Health Information System (HIS) data collection and reporting tools and aims to be as accurate as possible. However, at this early stage of implementation, indicators should be interpreted with care whilst the quality of data continues to be improved.

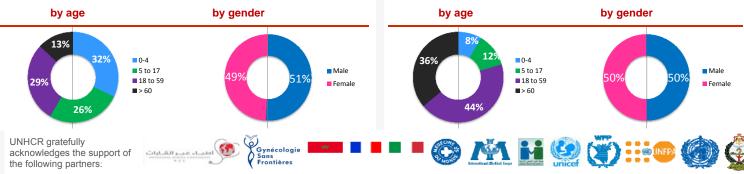
## **Chronic health conditions (%)**



## **Top 5 chronic health conditions**

	% morbidity	# of cases
1 Diabetes	21%	919
2 Asthma	18%	793
3 Hypertension	17%	753
4 Ischaemic heart disease	7%	320
5 Cardiovascular disorders	5%	199
- Other	31%	1,346

#### Breakdown of chronic health conditions



D	blio	 00	141-
PU		ea	144

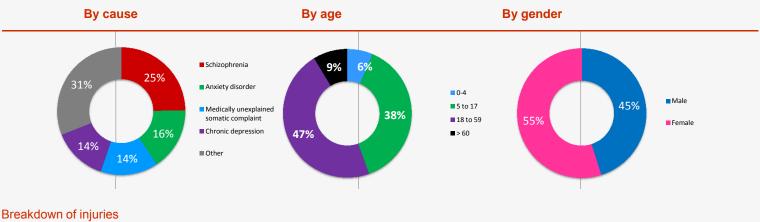
Health Impact	Indicator	Standard	
Crude Mortality Rate (CMR) (/1000/month)	0.1	< 1.5	0
Under-five Mortality Rate (U5MR) (/1000/month)	0.3	< 3.0	0
Neonatal Mortality Rate (NNMR) (/1000 livebirths)	0.0	< 40	0

#### Access and utilization

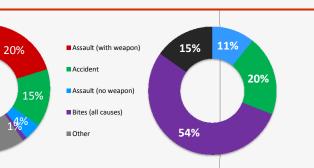
No. of health facilities	6	1 : 24993	1 : < 10,000	٢
Total number of consultations		17,811		
Health utilisation rate		6.2	1 - 4	8
No. of consultations per trained clinicia	in per day	58	< 50	8

Outbreak Alert and Response	Indicator	Standard	
Number of outbreaks reported	0		
% of outbreaks investigated within 48 hours		100%	
Laboratory			
Number of laboratory samples	478		
Immunization			
Measles vaccination rate		> 95%	0
Full vaccination rate		> 95%	0
Program drop-out rate		< 10%	•
Vaccine wastage rate		< 8%	?

#### Breakdown of mental health conditions

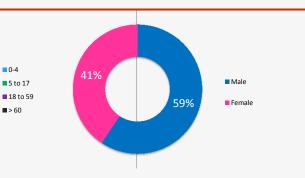


By cause



By age

By gender



# In-patient and referral In-patient department Indicator Standard Hospitalisation rate (/1000/month) 2.9 50 - 150 Im Bed occupancy rate 7% > 75% Im Mean length of stay for authorised discharges (days) 0.3 Im

Reproductive Health			
Antenatal care	Indicator	Standard	
Coverage of antenatal care (4 or more visits)	38%	≥ 90%	
Coverage of TT vaccination	30%	≥ 90%	1
Coverage of anaemia screening in pregnancy	29%	≥ 90%	1
Delivery care			
Proportion of deliveries attended by skilled personnel	100%	≥ 90%	0
Proportion of deliveries performed by caesarean section	14%	5 - 15%	0
Proportion of low birth weight deliveries (<2500g)	0%	< 15%	0
Maternal mortality			
Number of maternal deaths reported	0		
% of maternal deaths investigated within 48 hours		100%	

	Indicator	Standard
Overall case fatality rate	0%	
Proportion of deaths within 24 hours of admission	0%	
Referral		
Total referral rate		0

Postnatal care	Indicator	Standard	
Coverage of postnatal care	0%	≥ 90%	
Family Planning			
Contraceptive prevalence rate	0%		1
Sexual and Gender-based Violence			
Incidence of rape (reported cases/10,000/year)*	0		
% of rape survivors who received $PEP^{\star\star}$ < 72 hours		100%	
% of rape survivors who received $ECP^{***} < 120$ hours		100%	
% of rape survivors who received STI**** prophylaxis < wks	2	100%	1
	Ludeule ###Forester		

\*Only includes rapes reported at health facilities \*\*Post-exposure prophylaxis \*\*\*Emergency contraceptive pill \*\*\*\*Sexually transmitted infection



# Legend

Standard met Interpret data with care A Standard borderline
 Data missing





