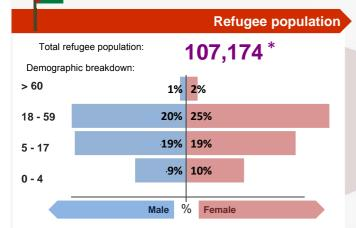
Za'atri | Jordan

### **Public Health Profile** Week 18 | 27 April - 3 May 2013



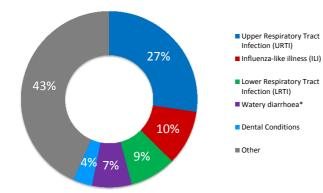
**Key facts** Camp opened: July 2012 Jordan \* Source of population data: WFP Distribution Figures

Indicators at a glance		
1 Health utilisation rate	9.5	8
2 Number of consultations per clinician per day	50	4
3 Hospitalisation rate	4.1	<b>P</b>
4 Referral rate		?
5 % deliveries attended by skilled personnel	100%	0
6 Crude Mortality Rate (CMR) (/1000/month)	0.2	0
7 Under-five Mortality Rate (U5MR) (/1000/month)	0.2	<b>v</b>

8 Neonatal Mortality Rate (NNMR) (/1000 livebirths)

### Morbidity

# Acute health conditions (%)



# **Top 5 acute health conditions**

	% morbidity	# of cases
1 Upper Respiratory Tract Infection (URTI)	27%	3,821
2 Influenza-like illness (ILI)	10%	1,414
3 Lower Respiratory Tract Infection (LRTI)	8%	1,187
4 Watery diarrhoea*	7%	1,021
5 Dental Conditions	4%	492
- Other	43%	6,071

### Breakdown of acute health conditions

# Notes

This public health profile for Za'atri refugee camp is compiled from health facility data from the following partners:

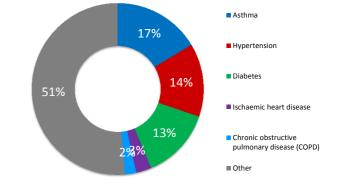
- French Field Hospital
- Gynécologie Sans Frontières IMC Clinic . .
- .
- JHAS Clinic MDM Clnic •
- .
- MSF Hospital Moroccan Field Hospital .
- . **RMS Field Hospital** Saudi clinic

Ø

0.0

Data is collected using standardised Health Information System (HIS) data collection and reporting tools and aims to be as accurate as possible. However, at this early stage of implementation, indicators should be interpreted with care whilst the quality of data continues to be improved.

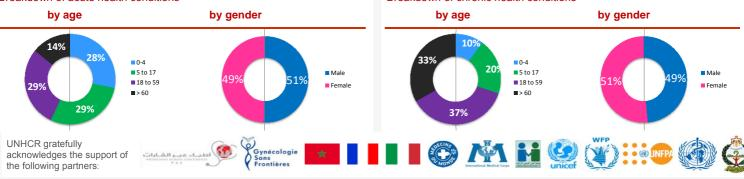




# **Top 5 chronic health conditions**

	% morbidity	# of cases
1 Asthma	16%	760
2 Hypertension	14%	639
3 Diabetes	13%	620
4 Ischaemic heart disease	3%	134
5 Chronic obstructive pulmonary disease (COPD)	2%	99
- Other	51%	2,377





<b>D</b> -	1.0			141-
Ρι				111
		_	ou	

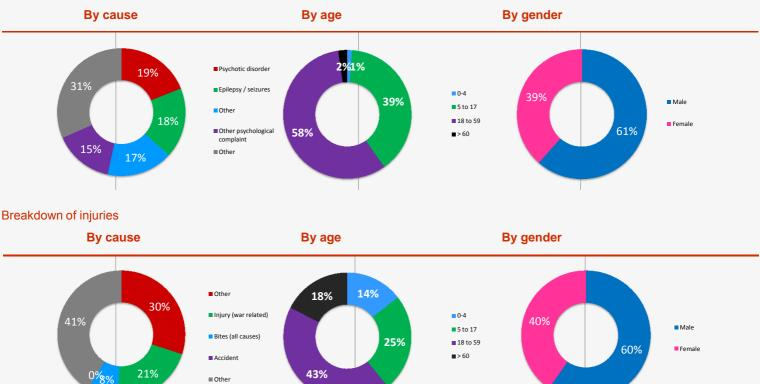
Health Impact	Indicator	Standard	
Crude Mortality Rate (CMR) (/1000/month)	0.2	< 1.5	0
Under-five Mortality Rate (U5MR) (/1000/month)	0.2	< 3.0	0
Neonatal Mortality Rate (NNMR) (/1000 livebirths)	0.0	< 40	0

### Access and utilization

No. of health facilities	6	1 : 17863	1 : < 10,000	8
Total number of consultations		19,638		
Health utilisation rate		9.5	1 - 4	⊗
No. of consultations per trained clinician per	er day	50	< 50	

Outbreak Alert and Response	Indicator	Standard	
Number of outbreaks reported	0		
% of outbreaks investigated within 48 hours		100%	
Laboratory			
Number of laboratory samples	583		
Immunization			
Measles vaccination rate		> 95%	0
Full vaccination rate		> 95%	0
Program drop-out rate		< 10%	0
Vaccine wastage rate		< 8%	0

### Breakdown of mental health conditions



# In-patient and referral Indicator Standard In-patient department

Hospitalisation rate (/1000/month)	4.1	50 - 150	
Bed occupancy rate	51%	> 75%	8
Mean length of stay for authorised discharges (days)	2.0		

Indicator	Standard	•
15%	≥ 90%	8
0%	≥ 90%	8
13%	≥ 90%	8
100%	≥ 90%	0
า 11%	5 - 15%	0
2%	< 15%	0
0		
	100%	
	15% 0% 13% 100% 111% 2%	$     \begin{array}{r}       15\% ≥ 90\% \\       0\% ≥ 90\% \\       13\% ≥ 90\% \\       13\% ≥ 90\% \\       110\% ≥ 90\% \\       2\% < 15\% \\       0     \end{array} $

Legend:

d met

ot data with care

🕑 s

100

	Indicator	Standard
Overall case fatality rate	0%	
Proportion of deaths within 24 hours of admission	0%	
Referral		
Total referral rate		0

Postnatal care	Indicator	Standard	
Coverage of postnatal care	7%	≥ 90%	
Family Planning			
Contraceptive prevalence rate	0%		
Sexual and Gender-based Violence			
Incidence of rape (reported cases/10,000/year)*	0		
% of rape survivors who received $PEP^{**} < 72$ hours		100%	
% of rape survivors who received ECP*** < 120 hours		100%	
% of rape survivors who received STI**** prophylaxis < wks	2	100%	
*Only includes range reported at health facilities **Post-exposure prop	hylavis ***Emorgon	y contracentive nil	1

\*Only includes rapes reported at he \*\*\*\*Sexually transmitted infection 'Emergency contracept



View interactive maps and statistics online http://twine.unhcr.org



Standard not met



 $\langle \hat{\mathbf{m}} \rangle$ 

