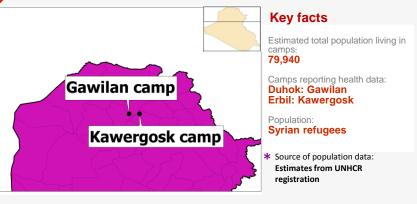
Refugee population Total refugee population in *reporting* 15,819 camps: Demographic breakdown: 50+ 7% **7**% 15 - 49 24% 22% 13% 12% 5 - 14 0 - 4 % Female



ndicators at a glance	Indicator	Standard
1 Health utilisation rate	4.2	1 - 4
2 Number of consultations per clinician per day	27	< 50
Proportion of first time antenatal visits made < 1st trimester	N/A	≥ 90%
4 Measles vaccination rate	N/A	> 95%
5 Full vaccination rate	N/A	> 95%
6 Crude Mortality Rate (CMR) (/1000/month)	0.0	< 1.5
7 Under-five Mortality Rate (U5MR) (/1000/month)	0.0	< 3.0
8 Neonatal Mortality Rate (NNMR) (/1000 livebirths)	0.0	< 40

Notes

Iraq

This public health profile for Kurdistan camps is compiled from health data obtained from reporting agencies. Data is collected using standardised Health Information System (HIS) data collection and reporting tools and aims to be as accurate as possible.

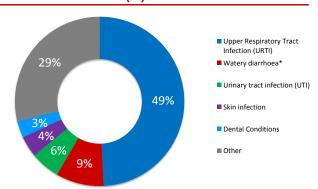
Agencies reporting:

PU-AMI (Gawilan)

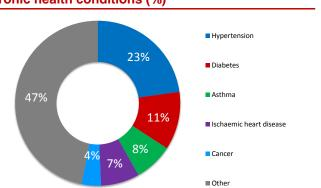
MSF (Kawergosk)

Morbidity

Acute health conditions (%)



Chronic health conditions (%)



Top 5 acute health conditions

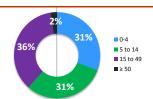
	% morbidity	# of cases
1 Upper Respiratory Tract Infection (URTI)	49%	567
2 Watery diarrhoea*	9%	105
3 Urinary tract infection (UTI)	6%	64
4 Skin infection	4%	47
5 Dental Conditions	3%	37
- Other	29%	331

Top 5 chronic health conditions

	% morbidity	# of cases
1 Hypertension	23%	18
2 Diabetes	11%	9
3 Asthma	8%	6
4 Ischaemic heart disease	8%	6
5 Cancer	4%	3
- Other	47%	37

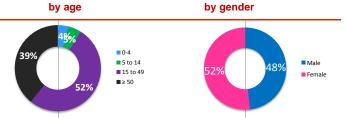
Breakdown of acute health conditions

by age by gender





Breakdown of chronic health conditions



Public Health					
Health Impact	ndicator	Standard	Outbreak Alert and Response	Indicator	Standard
Crude Mortality Rate (CMR) (/1000/month)	0.0	< 1.5	Number of outbreaks reported	0	
Under-five Mortality Rate (U5MR) (/1000/month)	0.0	< 3.0	% of outbreaks investigated within 48 hours		100%
Neonatal Mortality Rate (NNMR) (/1000 livebirths)	0.0	< 40	Laboratory		
			Number of laboratory samples	16	
Access and utilization			Immunization		
No. of health facilities	1.0	1:<10,000	Measles vaccination rate	N/A	> 95%
Total number of consultations	1,264		Full vaccination rate	N/A	> 95%
Health utilisation rate	4.2	1 - 4	Program drop-out rate	N/A	< 10%
No. of consultations per trained clinician per day	27	< 50	Vaccine wastage rate	N/A	< 8%
Reproductive health			Sexual and gender-based violence		
Proportion of first time antenatal visits made < 1st trimester	N/A	≥ 90%	Incidence of reported rape	0.0	

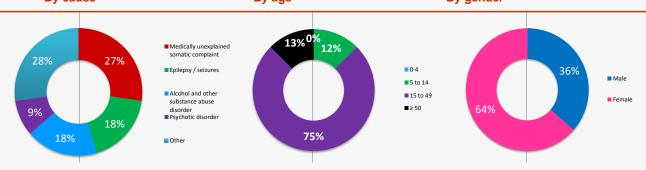
Top 3 Mental health conditions

Top 3 injuries

% mo	elai ditar	# of cases		% morbidity	# of cases
76 HO	rbidity	# Of Cases		% morbidity	# Of Cases
1 Medically unexplained somatic complaint	27%	3	1 Injury (uninte	entional) 65%	15
2 Epilepsy / seizures	18%	2	2 Burns	9%	2
3 Alcohol and other substance abuse disorder	18%	2	3 Accident	9%	2
- Other	27%	3	- Other	17%	0

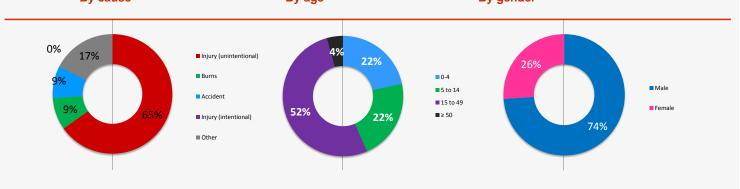
Breakdown of mental health conditions

By cause By age By gender



Breakdown of injuries

By cause By age By gender



We gratefully acknowledge the support of the following agencies:















