## WASH Cluster Water Sanitation Hygiene

## KACHIN STATE (2017-Qtr 1- 4W Analysis, as of 31 March 2017)

## Hiahliaht of the 1st Otr 2017

- \* Approximately 6,500 new IDPs moved from Munga Zup and Zai Awung camps to existing IDP camps in GCA and NGCA, and new locations.
- \* WASH Cluster members conducted WASH rapid assessment for new
- \* UNICEF, KBC, Metta, KMSS and SI responded to new arrival of IDPs with WASH activities that include temporary latrines, drinking water distribution, installation of pipe water supply systems. HH water treatment at point of use, hygiene promotion and hygiene kit distribution.
- \* Water quality monitoring was conducted at existing water point sources among 99 IDP camps in Kachin during this quarter.

Township	WASH focal agencies				
Bhamo	Metta, SI				
Chipwi	KBC, KMSS, Shalom				
Hpakant	KBC, KMSS, Shalom				
Mansi	KBC, KMSS, Metta, SCI, SI, WPN				
Mogaung	KBC, KMSS				
Mohnyin	KBC, KMSS				
Momauk	KMSS, Metta, SI, WPN				
Myitkyina	KBC, KMSS, Shalom				
Puta-O	KBC				
Shwegu	Metta				
Sumprabum	KBC				
Waingmaw	KBC, KMSS, Metta, Shalom, SI				

## Disclaime

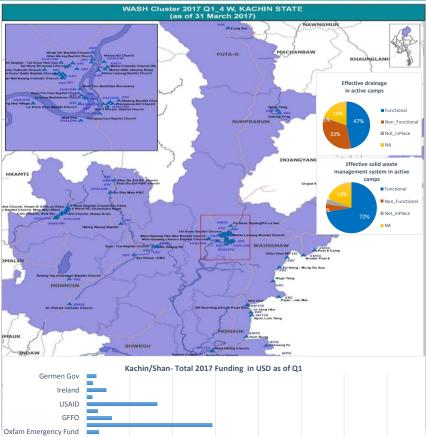
>>WASH Cluster revised indicators based on discussion points from WASH Partners. Started using new indicators in the 1st Qtr 2017


Partners. Started using new indicators in the 1st Qtr 2017

>> Data from hard to reach area is still challenging

>>WASH Cluster partners Metta (Bhamo & Myitkyina), SI (Bhamo), KBC

>>WASH Cluster partners Metta (Bhamo & Myitkyina), SI (Bhamo), KBC (Bhamo & Myitkyina), Shalom and KMSS (Bhamo) reported for the 4W Q1 2017. KMSS (Myitkyina) did not report.





- \* Water coverage considers improved sources
- \* Sanitation coverage considers number of latrines only
- \* Hygiene coverage considers access to soap, sanitary pad and ratio of hygiene promoters to population



	Gap in active camps / township	People targetted	Partners	% Water Gap		% Sanitation Gap		% Hygiene Gap		
I	Bhamo	7,136	Metta, SI		2%		20%		0%	
	Chipwi	2,709	KBC, KMSS, Shalom		60%		31%		44%	
I	Hpakant	3,562	KBC, KMSS, Shalom		16%		27%		77%	
	Mansi	12,995	KBC, KMSS, Metta, SCI, SI, WPN		30%		36%		68%	
I	Mogaung	367	KBC, KMSS		0%		7%		13%	
I	Mohnyin	163	KBC, KMSS		0%		1%		37%	
	Momauk	18,220	KMSS, Metta, SI, WPN		42%		55%		69%	
I	Myitkyina	6,952	KBC, KMSS, Shalom		0%		21%		9%	
	Puta-O	274	КВС		0%		27%		0%	
	Shwegu	515	Metta		0%		0%		0%	
	Sumprabum	730	КВС		100%		100%		0%	
	Waingmaw	31,126	KBC, KMSS, Metta, Shalom, SI		17%		14%		43%	
	Grand Total	84,749 (in active camps)			24%		29%		47%	



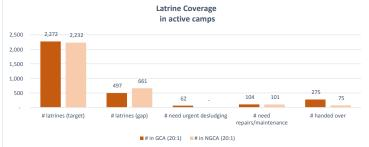
MHE

ECHO

100,000

200,000

300,000



400,000

500,000

700,000

600,000

