

## Italy weekly snapshot - 30 Jul 2017

(The charts below are based on figures from the Italian Ministry of Interior and UNHCR estimates. All figures are provisional and subject to change)

<b>Total arrivals (1 Jan - 30 Jul 2017):</b>	<b>94,740</b>
Total arrivals (1 Jan - 30 Jul 2016):	91,894
<b>Total arrivals 1 Jul - 30 Jul 2017</b>	<b>10,988</b>
Total arrivals 1 Jul - 30 Jul 2016	21,672
Average daily arrivals in July 2017 so far:	<b>366</b>
Average daily arrivals in June 2017:	784
Dead and missing in 2017 (as of 30 Jul)	2,378
Dead and missing in 2016 (as of 30 Jul)	3,121
Dead and missing in 2016	5,096

## Estimated # of arrivals during the last seven days

(Based on arrivals or registration figures collected by UNHCR staff) Mon. 24 Jul 2017 0

0	Mon, 24 Jul 2017
1,029	Tue, 25 Jul 2017
0	Wed, 26 Jul 2017
0	Thu, 27 Jul 2017
254	Fri, 28 Jul 2017
50	Sat, 29 Jul 2017
48	Sun, 30 Jul 2017

## Sea arrivals of last weeks

	8,010		
	0,010		
112		152	1,381
112		152	

26/06-02/07 03/07-09/07 10/07-16/07 17/07-23/07 24/07-30/07

Persons relocated (as of 30 Jul)



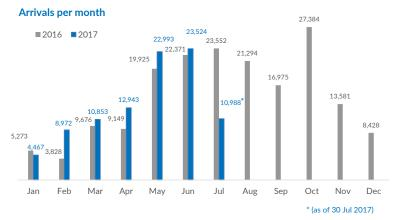
15

\* Out of 39,600 originally foreseen to be relocated from Italy, 34,953 commitments have been legally foreseen in the Council Decisions.

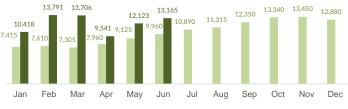


(comparison with previous month)





Asylum applications (Applications are not necessarily lodged by new arrivals)



## Sea arrivals by gender and age - Jan - Jun 2017

children |

4,207

women | 9,213

- 11%



7,185

12,239 - 15%

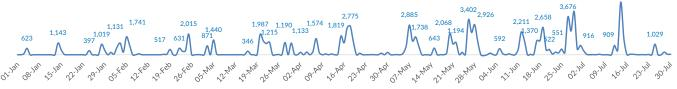
5.115

unaccompanied children |

11,406 - 14%

accompanied children | 833 - 1%





United Nations High Commissioner for Refugees (UNHCR) -

data.unhcr.org/mediterranean