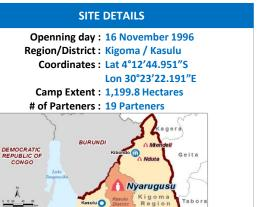
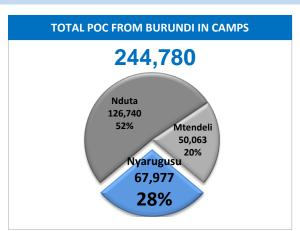
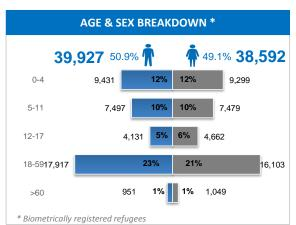


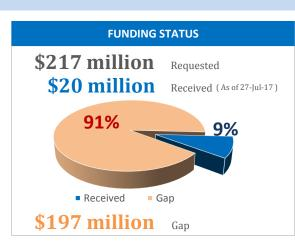


## **KEY FIGURES**











## **PROTECTION**

# of individuals who received MSR support (PSS, legal, medical and safety)

1.050 Target:

Current:

42% Gap/Target:

% of children aged 6-14 yrs enrolled in primary education

**EDUCATION** 

75% Target:

88% Current:

Gap/Target: No gap

**HEALTH** 

Crude Mortality Rate (CMR) - per 1,000 population/month

0.7 Target:

Current: 0.4

Gap/Target: No gap

**WASH** 

# litres of safe drinking water per

20 Target:

persons per day

Current: 19.9

0.4% Gap/Target:

**FOOD** 

% of refugees receiving timely monthly food assistance

100% Target:

Current: 99.9% (1)

0.2% Gap/Target:

adequate dwellings (Transitional Shelters)

% of households living in

**SHELTER** 

51% Target:

42% Current:

18% Gap/Target:

% of at risk children identified screened and registered

100% Target:

100% Current:

Gap/Target: No gap

% of children aged 15-18 enrolled in secondary education

50% Target:

Current:

Gap/Target:

Under 5 Mortality Rate (U5MR) per 1,000 population/month

1.5 Target:

Current:

Gap/Target: No gap

% of households with family latrines

40% Target:

43% Current:

Gap/Target: No gap % of required food quantity distributed (2,100 kcal)

100% Target:

Current:

17% Gap/Target:

# of educational facilities constructed or improved

Target:

Current:

100% Gap/Target:

Target reached or exceeded





① Target borderline (≥75% of the target)

Target not met (<75% of the target)

UNHCR Tannzania gratefully acknowledges generous support from following donors





















**Good Neighbors** 









