## **UNHCR Rwanda - Monthly Population Statistics**

Statistics as of 31 August 2017



Ť

957

922

658

537

500

%

43.5%

36.1%

3.9%

1.4%

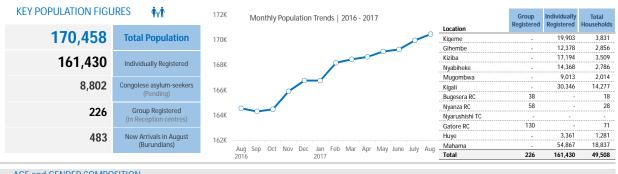
1.1%

0.8%

0.6%

0.6%

1.8%

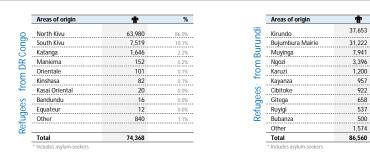


AGE and GENDER COMPOSITION														
0-17 ♠↑ 50% ♠↑ 47% ♠		<b>60+</b> 3%	60+	Male Female										
	l π		18-59	21.9%		25.4%	Age	0-4	5-11	12-17	18-59	60+	Total	Percentage
					_	23.470	Female	11,711	15,999	12,130	41,069	3,023	83,932	52.0%
Women & children	Female	Male	12-17	7.6%	7.5%		Male	12.000	15.985	12,224	35.330	1.959	77,498	48.0%
			5-11	9.9%	9.9%		Total	23,711	31,984	24,354	76,399	4,982	161,430	
<b>11</b> 77%	<b>§</b> 52%	¶ <sup>48%</sup>	0-4	7.4%	7.3%			14.7%	19.8%	15.1%	47.3%	3.1%	Average fan	nily size 3.3

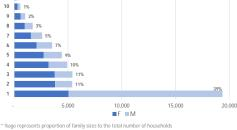
## COUNTRIES OF ORIGIN

Country of Origin	0 - 4 years		5 - 11 years		12 - 17 years		18 - 59 years		60+ years		Total	Main Countries of Origin		
	F	M	F	M	F	M	F	M	F	M	rotai			
Angola	1			_			4	1			6	Burundi	53.6%	
Burundi	6,410	6,685	8,007	8,083	5,435	5,845	21,593	22,635	1,174	693	86,560			
Belgium							1				1	DRC	46.1%	
Central African Rep.		1						1			2			
Chad				1			2	3		1	7	Others	0.3%	
DR Congo	5,289	5,299	7,970	7,878	6,684	6,371	19,115	12,660	1,842	1,260	74,368	Camp	vs Urban Refugees	
Eritrea			1	1			1	10			13	oump	to orbannoi agoos	
Ethiopia								4			4			
Guinea								1			1			
Haiti		1									1			
Kenya							1				1	7	9%	
Rwanda	11	12	18	19	11	5	351	11	7	3	448			
Somalia		1	1	1		3		1		1	8			
South Sudan								2			2			
Tanzania			2	1							3			
Uganda		1		1			1	1		1	5	-		
Total	11,711	12,000	15,999	15,985	12,130	12,224	41,069	35,330	3,023	1,959	161,430	Can	np Based Urban	

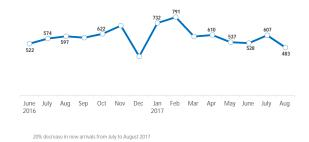
Specific Needs	Ť	%
Child at risk	603	3.0%
Disability	3.951	19.7%
Family unity	622	3.1%
Older person at risk	1,947	9.7%
Serious medical condition	4,193	20.9%
SGBV	788	3.9%
Single parent	2,221	11.1%
Legal & physical protection needs	523	2.6%
Torture	553	2.8%
Unaccompanied or separated child	2,732	13.6%
Woman at risk	1,892	9.4%
Total	20,025	



Family Size Breakdown >10 📗 1% 3%



Monthly New Arrivals Trend - Burundians | 2016 - 2017



COO Rwanda represents spouses of registered refugees Congolese asylum seekers and the group registered individuals are not included in the demographic and other breakdowns For More Information: http://data.unhcr.org/drc/country.php?id=182 and http://data2.unhcr.org/en/situations/burundi/location/2006