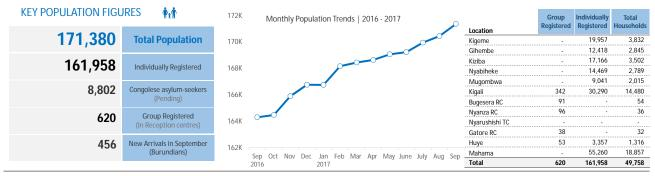
UNHCR Rwanda - Monthly Population Statistics

Statistics as of 30 September 2017



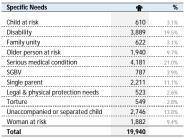


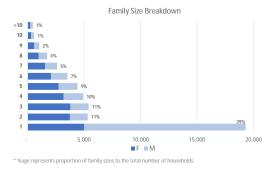
AGE and GENDER COMPOSITION

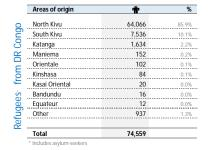
0-17 18-59 60 + 3 60 +	3% ₆₀₊	Male Female											
	18-59	21.8%	_	25.4%		Age	0-4	5-11	12-17	18-59	60+	Total	Percentage
		21.0/0	7.6%	7.5%	23.470	Female	11.874	16.049	12,146	41,101	3.016	84,186	52.0%
	12-17					Male	12,164	16.024	12.271	35.358	1,955	77,772	48.0%
Women & children Female Male	5-11		9.9%	9.9%									48.0%
						Total	24,038	32,073	24,417	76,459	4,971	161,958	
	8% 0-4		7.5%	7.3%			14.8%	19.8%	15.1%	47.2%	3.1%	Average fam	nily size 3.3

COUNTRIES OF ORIGIN

Country of Origin	0 - 4 years		5 - 11 years		12 - 17 years		18 - 59 years		60+ years		Total	Main Countries of Origin		
	F	М	F	Μ	F	М	F	M	F	М	Total			
Angola	1						4	1			6	Burundi		53.7%
Burundi	6,492	6,777	8,033	8,103	5,439	5,876	21,643	22,668	1,172	694	86,897			
Belgium							1				1	DRC		46.0%
Central African Rep.		1						1			2			
Chad				1			2	3		1	7	Others	0.3%	
DR Congo	5,370	5,371	7,994	7,898	6,696	6,386	19,097	12,655	1,837	1,255	74,559	Camr	o vs Urban	Refunees
Eritrea			1	1			1	10			13	oun	5 V5 010d11	Relagees
Ethiopia								4			4			
Guinea								1			1			
Haiti		1									1			
Kenya							1				1		79%	
Rwanda	11	12	18	19	11	5	351	11	7	3	448			
Somalia		1	1	1		3		1		1	8			
South Sudan								2			2			
Tanzania			2			1					3			
Uganda		1		1			1	1		1	5	-0-	Decend	- 11-6
Total	11.874	12.164	16.049	16.024	12,146	12.271	41,101	35,358	3.016	1.955	161.958	Ca	mp Based	Urban







Areas of origin % Ť 37,864 Burundi Kirundo 43.6% Bujumbura Mairie 31,234 35.9% Muyinga 7,976 9.2% from F Ngozi 3,417 3.9% Karuzi 1,194 1.4% 968 Kayanza 1.1% Refugees 914 Cibitoke 1.1% Gitega 661 0.8% Ruyigi 550 Bubanza 498 0.6% 1,621 Other 1.9% Total 86,897

Monthly New Arrivals Trend - Burundians | 2016 - 2017



6% decrease in new arrivals from August to September 2017

COO Rwanda represents Rwandan spouses of registered refugees

Congolese asylum sekers and the group registered individuals are not included in the demographic and other breakdowns For More Information: http://data.unhcr.org/drc/country.php?id=182 and http://data2.unhcr.org/en/situations/burundi/location/2006