

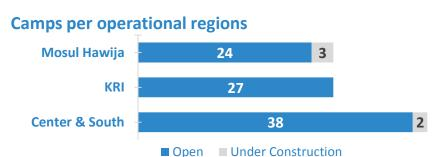
IDPs in camps Center & South

Planned capacity in camps



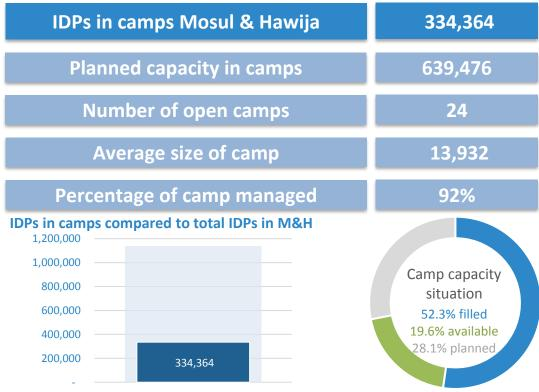
151,692

225,960

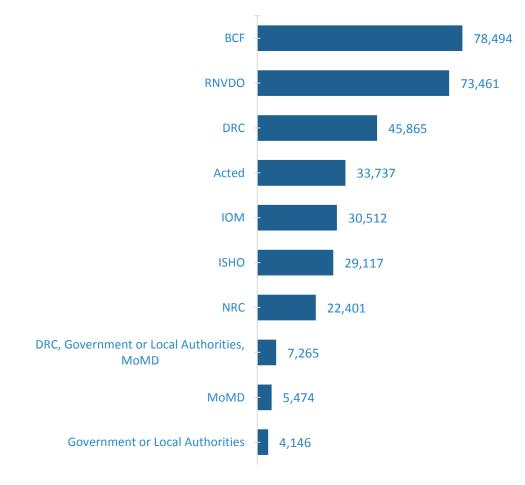


Planned capacity in camps Number of open camps 27 Average size of camp Percentage of camp managed IDPs in camps compared to total IDPs in KR-I 1,200,000 1,000,000 800,000 400,000 200,000 207,087 Camp capacity situation 80% filled 19.8% available 0.2% planned IDPs population managed by Camp Management Agency in KR-I B.R.H.A. 148,989	IDPs in camps Kurdistan	
Average size of camp Percentage of camp managed IDPs in camps compared to total IDPs in KR-I 1,200,000 1,000,000 800,000 400,000 200,000 207,087 IDPs population managed by Camp Management Agency in KR-I B.R.H.A 148,989	Planned capacity in camps	
Percentage of camp managed IDPs in camps compared to total IDPs in KR-I 1,200,000 1,000,000 800,000 400,000 200,000 207,087 IDPs population managed by Camp Management Agency in KR-I B.R.H.A 148,989	Number of open camps	
IDPs in camps compared to total IDPs in KR-I 1,200,000 1,000,000 800,000 400,000 200,000 207,087 IDPs population managed by Camp Management Agency in KR-I B.R.H.A B.R.H.A 148,989	Average size of camp	
1,200,000 1,000,000 800,000 400,000 200,000 207,087 IDPs population managed by Camp Management Agency in KR-I B.R.H.A 148,989	Percentage of camp managed	
Soo,000 400,000 200,000 207,087 IDPs population managed by Camp Management Agency in KR-I B.R.H.A B.R.H.A 24,795		
B.R.H.A, UNHCR - 24,795	800,000 600,000 400,000 200,000 207,087	situation 80% filled 19.8% available 0.2% planned
	B.R.H.A -	148,989
JCCC - 15,575	B.R.H.A, UNHCR	
	JCCC -	
Government or Local Authorities, UNHCR, YAO 8,730	the state of the s	

Number of open camps		38			
Average size of camp			3,992		
Percentage of camp managed			97%		
IDPs in camps compared to total IDPs in 2,500,000	n C&S				
2,000,000 ——————————————————————————————		si	p capacity tuation		
1,000,000 ——————————————————————————————		28.3	.1% filled % available % planned		
IDPs population Managed by Camp Management Agency in C&S Saba Salabol NGO / Amriyat Al-Fallujah DC					
/ Amal Al-Manshoud / AMF	-			33,138	
IRD	-		25,370		
Saba Salabol NGO / Local Authorities	-		24,798		
Saba Salabol NGO / UMIS / IDPs / AFAD	-		23,179		
Government or Local Authorities	-	15,755			
MoMD	8,034				
Saba Salabol NGO	4,758				
IRD, UNHCR	4,635				
Habaniya tourist city office	4,219				
AFAD	3,944				



IDPs population Managed by Camp Management Agency in Mosul & Hawija response



Church

BCF, JCCC, UNHCR

3,972

3,540

1,486