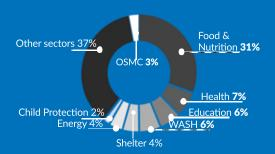


Ethiopia

GAP ANALYSIS

Quarterly UNHCR Gap Analysis | September Edition Data as of 30 September 2017

Budget allocation by sector



335 4M gap **UNHCR** funding requirement



883,546 registered refugees in

243,410 refugée households, of whom 171,147 are camp based.

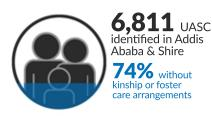
Other sectors: Logistics & Telecoms; Durable Solutions; Community Empowerment & Self-Reliance; Core Relief Items; Registration & Documentation; Protection; SGBV.

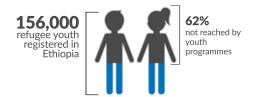
OSMC: Operation Support, Management & Coordination

Budget allocation period: 1 January - 31 December 2017

CHILD PROTECTION



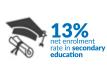




EDUCATION
















target ratio of **60** students per classroom

*The NET enrolment rates are estimated. The official data is being collected in November

ENERGY



of refugee households without sustainable energy for lighting



144,000 camp based refugee households without access to alternative cooking fuel


FOOD & NUTRITION

KCAL per person per day

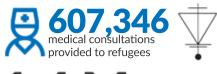








HEALTH





2,736 OUT Medical referrals OF conducted

24,400 estimated needed










4,626

projected **2** funding for **2**

health facilities required

SHELTER

transitional shelters



SGBV




SASA* methodology

*SASA is a four-year methodology which mobilises the community, provide support and take concrete actions in regards to SGBV. It engages all actors in the community (women, men, religious leaders, local officials, health care providers, etc.)

> The SASA approach is not being implemented in all camps due to staffing and capacity constraints.

WASH





latrines to be built with projected funding in 2017



131,685 remaining gap to reach 100% coverage

For more information:

Gavin David White, Senior External Relations Officer, whiteg@unhcr.org, +251 944 168472



