

INTER-AGENCY FINANCIAL TRACKING - JORDAN

Second Quarter (January- June) 2018 - RESILIENCE COMPONENT





Inter-Agency
Coordination
Jordan

Funding Status

50_r

40

30

20

10

26% - \$79m

of the total requested funds have been received under Resilience component



Total Requested (USD)

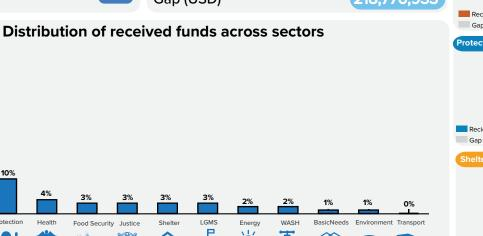
298,468,683

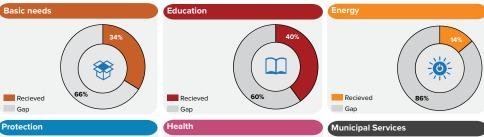
Funds Received (USD)

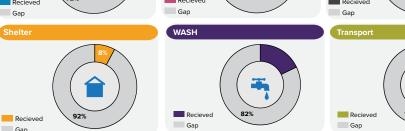
79,691,750

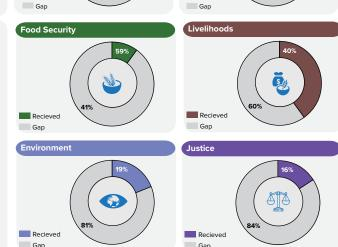
Gap (USD)

218,776,933









Received funds by sectors

| Sector | Total Required (in USD) | Received (in USD) | % Received |
|--------------------|-------------------------|-------------------|------------|
| BASIC NEEDS | \$3,321,215 | \$1,137,377 | 34% |
| EDUCATION | \$86,500,768 | \$34,691,234 | 40% |
| ENERGY | \$13,012,235 | \$1,860,726 | 14% |
| ENVIRONMENT | \$5,250,000 | \$1,000,000 | 19% |
| FOOD SECURITY | \$23,110,939 | \$2,414,786 | 10% |
| HEALTH | \$14,374,678 | \$3,772,418 | 26% |
| JUSTICE | \$14,375,000 | \$2,243,558 | 16% |
| Municipal Services | \$37,992,156 | \$2,000,000 | 5% |
| LIVELIHOODS | \$46,846,681 | \$18,834,203 | 40% |
| PROTECTION | \$28,730,815 | \$8,054,719 | 28% |
| SHELTER | \$2,250,000 | \$2,069,095 | 92% |
| TRANSPORT | \$13,635,000 | \$ 0 | 0% |
| WASH | \$9,069,196 | \$1,613,634 | 18% |
| Grand Total | \$298,468,683 | \$79,691,750 | 26.7% |

Participating Agencies

39 Requested35 Reported (90% of total appeal)4 Not Reported (10% of total appeal)

Agencies without funding

8 Agencies without funding



For more information on FTS please contact:

boudon@unhcr.org dioufg@unhcr.org alsagban@unhcr.org **Disclaimer:** This Financial Tracking System (FTS) is based on funds received by refugee response partners in Jordan. It only covers the inter-agency appeal for the refugee pillar of the 3RP in support of the Jordan Response Plan (JRP). The JRP FTS remains the authoritative source for funds pledged and allocated to the JRP log-frame. For more information, see http://www.jrpsc.org/jrpfts/