


■2017 ■2018

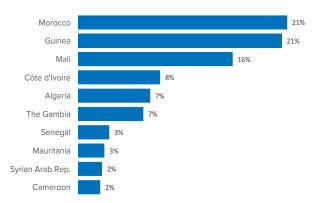
2 182

## Sea and land arrivals during the last five weeks<sup>2</sup>



22 - 28 Oct 11 Oct - 4 Nov 5 - 11 Nov 12 - 18 Nov 19 - 25 Nov 26 Nov-2 Dec

## Most common nationalities. Jan-Oct 2018<sup>2</sup>

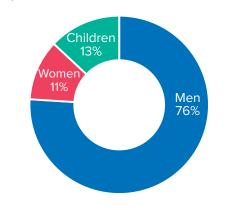


## Demographic breakdown, Jan-Oct 2018<sup>2</sup>

May

Apr

Ma



8 940

7.313

Jun

Jul

Aug

10.912

Sep

Oct

5.581

Nov

Dec

as of 2 Dec

## UNHCR / December 4 2018

Source: UNHCR Spain data portal

Proportion of arrivals is based on UNHCR estimates from data collected in the field.

<sup>2</sup>Based on figures from the Spanish Ministry of Interior and UNHCR estimates. <sup>3</sup>Data collected only until 2nd of November. Therefore, unable to provide data on a weekly basis for December yet.