

#### Indicators at a glance Х 1 Health utilisation rate 7.7 $\sqrt{}$ 2 Number of consultations per clinician per day 44 $\sqrt{}$ 3 Crude Mortality Rate (CMR) (/1000/month) 0.2 4 Under-five Mortality Rate (U5MR) (/1000/month) 0.5 $\sqrt{}$ 5 Neonatal Mortality Rate (NNMR) (/1000 livebirths) 16.4 Х

# **Notes**

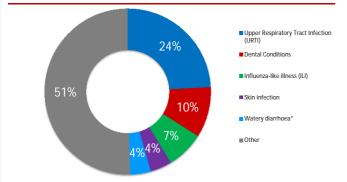
This public health profile for Azraq refugee camp is compiled from health facility data from the following partners:

•	IMC Clinics in Villages 3,5, and 6
•	IMC Hospital
٠	Arab Medical Relief Clinics in Villages 2 and 6
•	IRC RH Services Villages 3,5, and 6
	into this out those thinking of biol and b

Data is collected using standardised Health Information System (HIS) data collection and reporting tools and aims to be as accurate as possible

## Morbidity

## Acute health conditions (%)

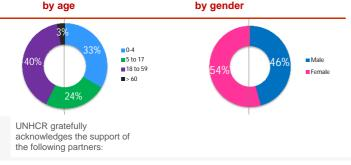


# Top 5 acute health conditions

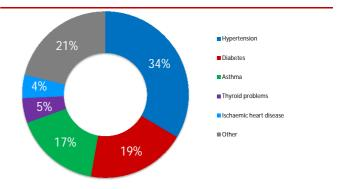
	% morbidity	# of cases
1 Upper Respiratory Tract Infection (URTI)	24%	11,091
2 Dental Conditions	10%	4,536
3 Influenza-like illness (ILI)	7%	3,365
4 Skin infection	4%	1,926
5 Watery diarrhoea*	4%	1,842
- Other	50%	23,211

#### Breakdown of acute health conditions

by gender



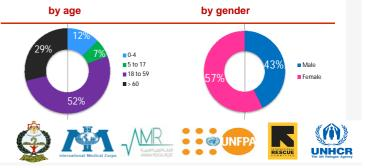
# Chronic health conditions (%)



# **Top 5 chronic health conditions**

	% morbidity	# of cases
1 Hypertension	34%	1,380
2 Diabetes	19%	794
3 Asthma	17%	687
4 Thyroid problems	5%	199
5 Ischaemic heart disease	5%	186
- Other	21%	871

### Breakdown of chronic health conditions

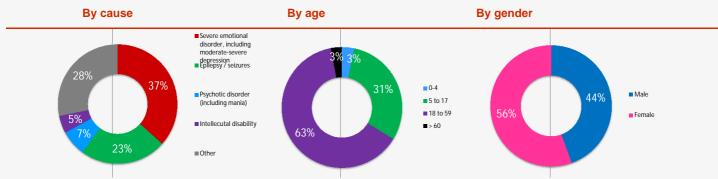


Public Health			
Health Impact	Indicator	Standard	
Crude Mortality Rate (CMR) (/1000/month)	0.2	< 0.5	$\checkmark$
Under-five Mortality Rate (U5MR) (/1000/month)	0.5	< 1.5	$\checkmark$
Neonatal Mortality Rate (NNMR) (/1000 livebirths)	16.4	< 14.9	Х
Access and utilization			
No. of health facilities	1 : 7372	1 : < 10,000	V
Total number of consultations	71,231		
Health utilisation rate	7.7	1 - 4	Х
No. of consultations per trained clinician per day	44	< 50	

### Breakdown of mental health conditions

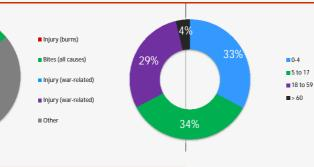
By cause

12%



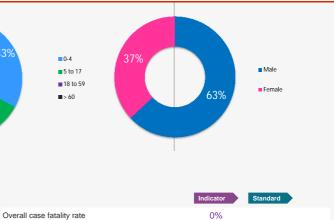
Breakdown of injuries

By age





Proportion of deaths within 24 hours of admission



0%

# In-patient and referral

In-patient department	Indicator	Standard	
Hospitalisation rate (/1000/year)	96.5	50 - 150	^
Bed occupancy rate	77%	> 75%	$\checkmark$
Mean length of stay for authorised discharges (days)	2.0		

Reproductive Health			
Antenatal care	Indicator	Standard	•
Coverage of antenatal care (4 or more visits)	67%	≥ 90%	Х
Coverage of TT vaccination	30%	≥ 90%	Х
Coverage of anaemia screening in pregnancy	98%	≥ 90%	$\checkmark$
Delivery care			
Proportion of deliveries attended by skilled personnel	95%	≥ 90%	$\checkmark$
Proportion of deliveries performed by caesarean section	16.4%	5 - 15%	Х
Proportion of low birth weight deliveries (<2500g)	8%	< 15%	$\checkmark$
Maternal mortality			
Number of maternal deaths reported	0		
% of maternal deaths investigated	0%	100%	

Postnatal care	Indicator	Standard	
Coverage of postnatal care	121%	≥ 90%	$\checkmark$

#### Sexual and Gender-based Violence 1 Incidence of rape (reported cases/10,000/year)\* 1.1 100% % of rape survivors who received $\mathsf{PEP}^{**} < 72$ hours % of rape survivors who received ECP\*\*\* < 120 hours 100% ~ 1 100% % of rape survivors who received STI\*\*\*\* prophylaxis < 2 wks

es rapes reported at health faciliti \*Post-exposure prophylaxis \*\*\*Emergency contraceptive pill





http://twine.unhcr.org

Legend:



Standard not met

(M)