#### IHCR **RRSEE - Asylum Statistics - Summary of key trends observed**

As of 30 June 2019

## Monthly applications since 2018

2018-2019 Key figures

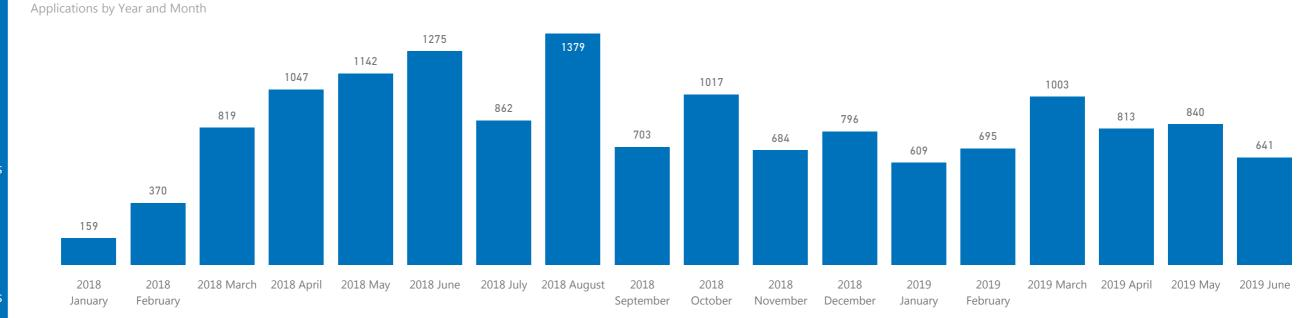
10K **New Applications** in 2018

# 4601 New Applications

in 2019

85 Recognized Refugees in 2018

39 Recognized Refugees in 2019



## Summary of key trends observed

- Data available to UNHCR RR SEE indicated that the overall number of submitted asylum applications in the region (Albania, Bosnia and Herzegovina, Kosovo\*, Montenegro, North Macedonia, Serbia) in June 2019 dropped and compared to other months was one of the lowest in 2019. This decrease is particularly evident in Montenegro and Albania, while at the same time the overall numbers of arrivals recorded in these two countries has not decreased. Lower number of applications for asylum in comparison to the same numbers of observed arrivals, could indicate faster onward movements from Albania and Montenegro and also possibly decline in interest to pursue asylum or access to procedure, in those two countries.

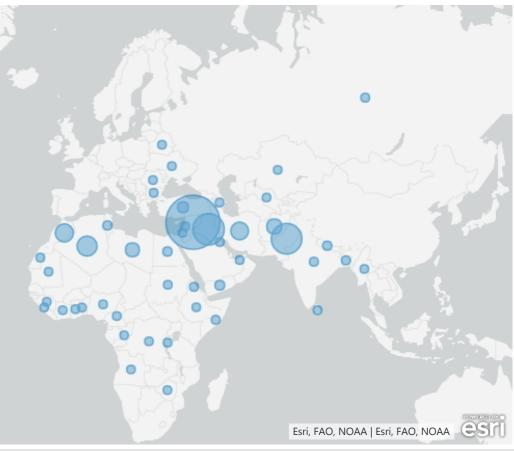
- Latest data reveal different and increasing dynamics when it comes to correlation between the numbers of expressions to seek asylum versus actual numbers of lodged applications. But only 8% of the intentions are converted to applications. It is important to analyse the trend with the relevant data on the asylum decisions and their grounds at the end of the year. This comparative insight will offer better understanding of how the concept of intention to seek asylum actually impacts the asylum processing and whether it contributes to its efficacy and or would indicate possible trends in the misuse of Asylum Avenue in the countries introducing it.

- Current asylum processing trend analysis indicate that out of the total of 4601 applications for asylum, only 134 first instance decisions (only 3% of the overall number of applications) have been reached in 2019. At the same time, it is important to observe that out of this limited number of decisions, only 29% of them correlate to granting the refugee status (only in MNE, Serbia and Kosovo\*), while 44% applications have been rejected.

- However, the total number of pending decisions recorded in June stands at above 1000 only. As the majority of applications habe been closed, mainly due to the applicant having move onward and hence have absconding. It is important to note that only 2 cases have been granted refugee and subsidiary protection status in the region in June.

- Age, gender and vulnerability indicate that number of applications by female asylum seekers in June represents only 8% of total applications. The June trend analysis indicates some 130 children (only 21 UASC) among applicants. It is estimated that families registered constitute some 30% of the total applicants.

#### Applications in 2018-2019 by country of origin



Kosovo\*: Designations of Kosovo\* are without prejudice to positions on status, and are in line with the United Nations Security Council Resolution 1244 (1999). Data source: SEE Regional Asylum Statistics and UNHCR data available at https://popstats.unhcr.org. For further information or any guestion: concerning this factsheet please contact: Gabriel MATHIEU, mathieu@unhcr.org In most cases, data for this factsheet is provided by country level governmental institutions. Retroactive changes in data may occur.



## IHCR **RRSEE - Asylum Statistics - 2019 Trends Analysis**

The UN Refugee Agency As of 30 June 2019

## 2019 New Applications Regional Trends

1008

2019 Total 2019 New Asylum Applications by Country of Asylum Total 2019 Asylum Intentions by Country of Asylum Total 2019 New Asylum Applications by Month

525

197

165

145

Albania

Kosovo\*

Serbia

Montenegro

Bosnia and ..

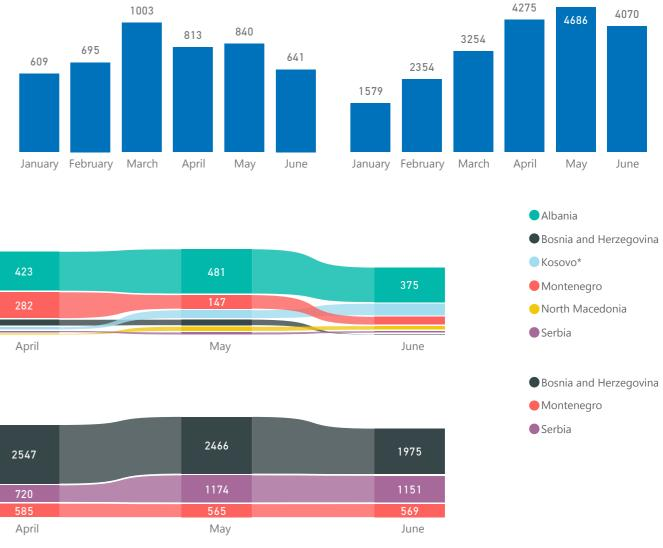
North Mace..

4594

2853

2561

10210



## 98 Unaccompanied or separated children\*

**Key figures** 

4601

New

**Applications** 

of which:

39 Recognized Refugees

36 Subsidiary Protection

59 Rejected

1848 Closed cases

\*disaggregated figures by age/gender are not always available



Total 2019 New Asylum Applications by Month and Country of Asylum

2561

Bosnia and

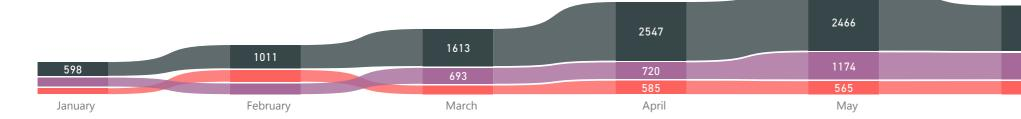
Montenegro

Serbia

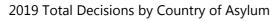
Albania

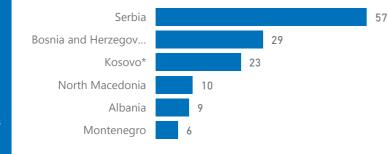
## Total 2019 New Asylum Intentions by Month and Country of Asylum



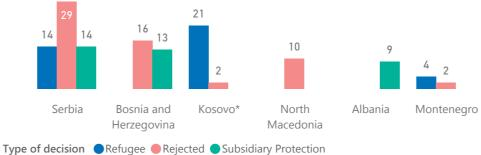


## 2019 First Instance Decisions Trends

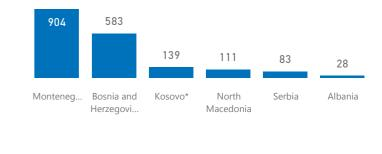




## 2019 First instance Decisions by Type and Country



## 2019 Total Otherwise Closed Applications by Country



Kosovo\*: Designations of Kosovo\* are without prejudice to positions on status, and are in line with the United Nations Security Council Resolution 1244 (1999)

Data source: SEE Regional Asylum Statistics and UNHCR data available at https://popstats.unhcr.org. For further information or any questions concerning this factsheet please contact: Gabriel Mathieu, mathieu@unhcr.org

In most cases, data for this factsheet is provided by country level governmental institutions. Retroactive changes in data may occur.

## Total 2019 New Asylum Intentions by Month

#### **RRSEE - Asylum Statistics - Monthly Analysis** HCR

The UN Refugee Agency As of 30 June 2019

June 2019 Key figures\*

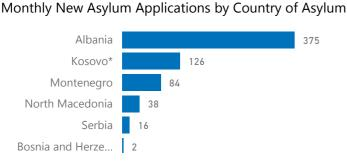
641

New Applications

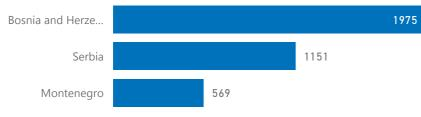
54

Women

## Monthly New Applications



#### Monthly New Intentions to Seek Asylum by Reporting Country

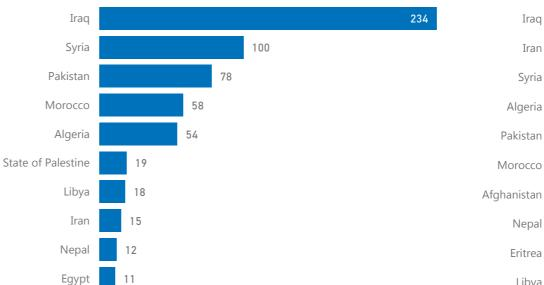


# Monthly New Asylum Applications by Country of Origin (Top 10)

Iraq

Iran

Syria



### Monthly Interviews by Country of Asylum



## Monthly Decisions by Country of Asylum and Type of Decision





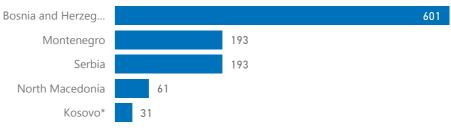


## between application and decision

Libya

## Montenegro Kosovo\* Bosnia and Herze

## Total Pending Asylum Applications by Country of Asylum




Kosovo\*: Designations of Kosovo\* are without prejudice to positions on status, and are in line with the United Nations Security Council Resolution 1244 (1999). Data source: SEE Regional Asylum Statistics and UNHCR data available at https://popstats.unhcr.org. For further information or any



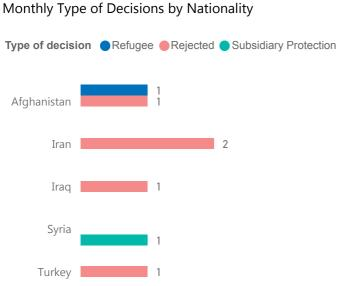


# Monthly Decisions by Type of Decision

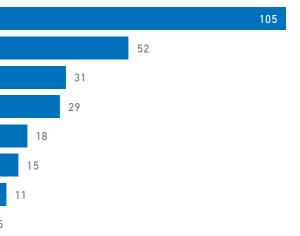


21 Unaccompanied or separated child(ren)

\*disaggregated figures by age/gender are not always available



## Monthly Otherwise Closed Applications by Nationality (Top 10)



#### Average Lenght of Procedure (days) by Country

	42
	77
egovina	209

#### Albania has not provided any pending cases information for June

- questions concerning this factsheet please contact: Gabriel MATHIEU, mathieu@unhcr.org
- In most cases, data for this factsheet is provided by country level governmental institutions. Retroactive changes in data may occur.