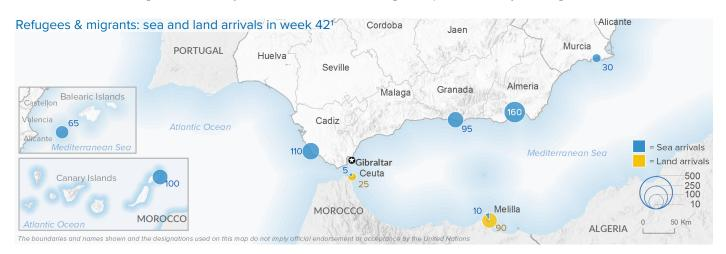


SPAIN Weekly snapshot - Week 42 (14 - 20 Oct 2019)

The charts below are based on figures from the Ministry of Interior and UNHCR estimates. All figures are provisional and subject to change



Total Sea and Land

25,191 Arrivals as of 20 Oct 2019²

-50% Dif. 2018

683
Arrivals Week 42
if. last week: +50%

Dif. last week: +50% Dif. 2018: -72%

Avg. daily arrivals Week 42¹
Dif. 2018: -72%

646 Avg. weekly arrivals in Oct so far¹ Dif. 2018: -74% **20,321** Arrivals as of

-55% Dif. 2018

> Arrivals Week 42¹ Dif. last week: +69% Dif. 2018: -75%

Sea

Avg. daily arrivals Week 42¹
Dif. 2018: -75%

531Avg. weekly arrivals in Oct so far¹
Dif. 2018: -77%

Land (Ceuta & Melilla)

4,870Arrivals as of 20 Oct 2019²

-11% Dif. 2018

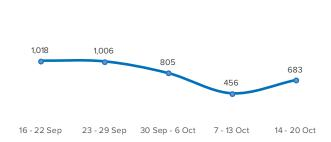
112 Arrivals Week 42¹ Dif. last week: -6%

Dif. last week: -6% Dif. 2018: -26%

Avg. daily arrivals Week 42¹ Dif. 2018: -26%

Avg. weekly arrivals in Oct so far¹ Dif. 2018: -24%

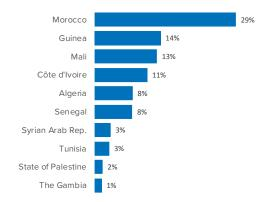
Sea and land arrivals during the last five weeks¹



Arrivals per month²



Most common nationalities, Jan - Aug 2019²



Demographic breakdown, Jan - Aug 2019²

