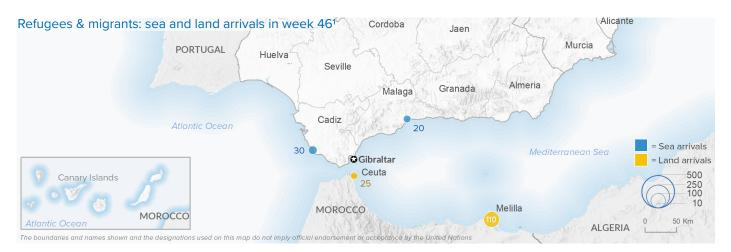


SPAIN Weekly snapshot - Week 46 (11 - 17 Nov 2019)

The charts below are based on figures from the Ministry of Interior and UNHCR estimates. All figures are provisional and subject to change



Total Sea and Land

27,797Arrivals as of 17 Nov 2019²

-54% Dif. 2018

186 Arrivals Week 46¹ Dif. last week: +51% Dif. 2018: -86%

Dif. 2018: -86%

27 Avg. daily arrivals Week 46¹

478 Avg. weekly arrivals in Nov so far Dif. 2018: -87%

22,451
Arrivals as of

,451 -58% Dif. 2018 51

Arrivals Week 46¹ Dif. last week: +629% Dif. 2018: -96%

Sea

Avg. daily arrivals Week 46¹ Dif. 2018: -96%

57Avg. weekly arrivals in Nov so far¹
Dif. 2018: -95%

Land (Ceuta & Melilla)

5,346 Arrivals as of 17 Nov 2019² -12% Dif. 2018

Arrivals Week 46¹
Dif. last week: +16%

Dif. 2018: -10%

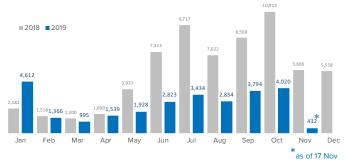
Avg. daily arrivals Week 46¹ Dif. 2018: -8%

Avg. weekly arrivals in Nov so far¹
Dif. 2018: -20%

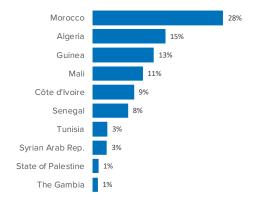
Sea and land arrivals during the last five weeks¹

1,143 1,073 683 123 186 14-20 Oct 21-27 Oct 28 Oct-3 Nov 4-10 Nov 11-17 Nov

Arrivals per month²



Most common nationalities, Jan - Oct 2019²



Demographic breakdown, Jan - Oct 2019²

