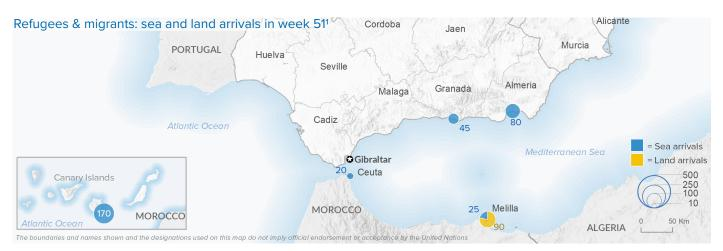


SPAIN Weekly snapshot - Week 51 (16 - 22 Dec 2019)

The charts below are based on figures from the Ministry of Interior and UNHCR estimates. All figures are provisional and subject to change



Total Sea and Land

31,399 Arrivals as of 22 Dec 2019²

-51% Dif. 2018

430 Arrivals Week 51¹ Dif. last week: -5% Dif. 2018: -66%

Avg. daily arrivals Week 51

Dif. 2018: -66%

525Avg. weekly arrivals in Dec so far¹
Dif. 2018: -58%

25,268 Arrivals as of

318
Arrivals Week 51

Dif. last week: -2%

Dif. 2018: -72%

45 Avg. daily arrivals Week 51¹ Dif. 2018: -72%

397 Avg. weekly arrivals in Dec so far¹ Dif. 2018: -65%

Land (Ceuta & Melilla)

6,131Arrivals as of 22 Dec 2019²

-8% Dif. 2018

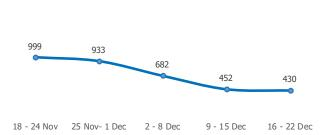
112

Arrivals Week 51¹
Dif. last week: -12%
Dif. 2018: +5%

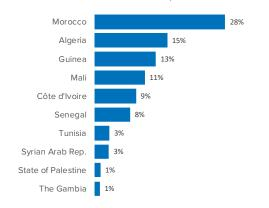
Avg. daily arrivals Week 51¹
Dif. 2018: +5%

128
Avg. weekly arrivals in Dec so far¹
Dif. 2018: +20%

Sea and land arrivals during the last five weeks¹



Most common nationalities, Jan - Oct 2019²

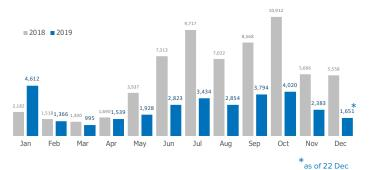


Arrivals per month²

Sea

-56%

Dif. 2018



Demographic breakdown, Jan - Oct 2019²

