

# Financial Summary - Q2 2019

as of 30 June 2019

#### **FUNDING STATUS**

3RP Total Requirements	USD <b>5,534,930,516</b>	
Total Funding Received	USD <b>1,633,224,902</b>	

% funded against 3RP Total Requirements 30%

#### **3RP FUNDING STATUS BY COMPONENT**

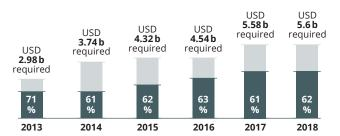


## AGENCY FUNDING

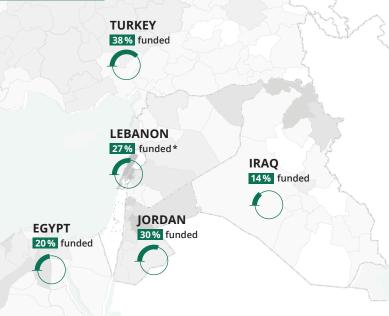
**Q2 SECTOR FUNDING** 


Type of Agency	Requirements (in USD)	Received (in USD)	% Funded
UN Agencies, Fund, Programmes	4,751,471,487	1,410,634,033	30%
International NGOs	633,062,999	216,677,862	34%
National NGOs	150,396,031	13,795,423	9%

### FUNDING IN PREVIOUS YEARS (END-YEAR)



## **COUNTRY FUNDING**





Regional funding includes contributions that have not yet been allocated to a specific country. Figures may differ from country level, where some governments have established financial tracking with different criteria and definitions. \* For Lebanon Carryover funding received in 2018 is reflected in the overall amount received for 2019