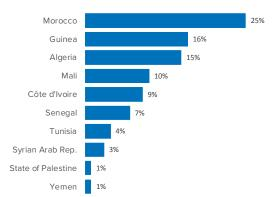


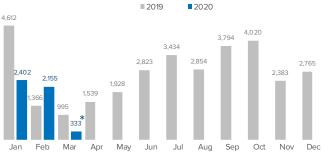
## Sea and land arrivals during the last five weeks<sup>1</sup>



### Most common nationalities. Jan - Dec 2019<sup>2</sup>

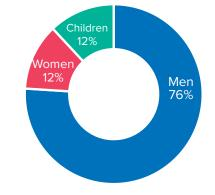


# Arrivals per month<sup>2</sup>



#### \* as of 8 Mar

# Demographic breakdown, Jan - Dec 2019<sup>2</sup>



#### UNHCR / Mar 10 2020 Source: UNHCR Spain data portal

Proportion of arrivals is based on UNHCR estimates from data collected in the field <sup>2</sup>Based on figures from the Spanish Ministry of Interior and UNHCR estimates.