

# SPAIN Weekly snapshot - Week 15 (6 - 12 Apr 2020)

The charts below are based on figures from the Ministry of Interior and UNHCR estimates. All figures are provisional and subject to change



### **Total Sea and Land**

**6,034** Arrivals as of 12 Apr 2020<sup>2</sup>

Dif. 2019

101 Arrivals Week 15 Dif. last week: -73% Dif. 2019: -72%

Avg. daily arrivals Week 151 Dif. 2019: -72%

163 Avg. weekly arrivals in Apr so far1 Dif. 2019: -55% 4,838

45 Arrivals Week 15<sup>1</sup> Dif. last week: -88% Dif. 2019: -83%

Sea

-20%

Avg. daily arrivals Week 15<sup>1</sup> Dif. 2019: -83%

130 Avg. weekly arrivals in Apr so far1 Dif. 2019: -50%

## Land (Ceuta & Melilla)

1,196 Arrivals as of 12 Apr 2020<sup>2</sup> Dif. 2019

**56** Arrivals Week 15 Dif. last week: -Dif. 2019: -44%

\* as of 12 Apr

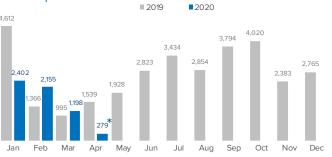
Avg. daily arrivals Week 151 Dif. 2019: -44%

33 Avg. weekly arrivals in Apr so far1 Dif. 2019: -68%

#### Sea and land arrivals during the last five weeks<sup>1</sup>

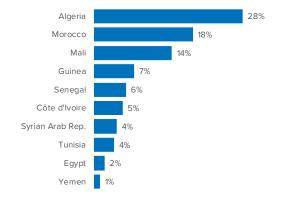


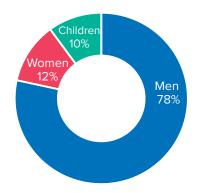
Arrivals per month<sup>2</sup>



Demographic breakdown, Jan - Feb 2020<sup>2</sup>

Most common nationalities. Jan - Feb 2020<sup>2</sup>





#### UNHCR / Apr 14 2020