

SPAIN Weekly snapshot - Week 17 (20 - 26 Apr 2020)

The charts below are based on figures from the Ministry of Interior and UNHCR estimates. All figures are provisional and subject to change



Total Sea and Land

6,189 Arrivals as of 26 Apr 2020²

Dif. 2019

Arrivals Week 17 Dif. last week: -63% Dif. 2019: -85%

Avg. daily arrivals Week 17¹ Dif. 2019: -85%

Avg. weekly arrivals in Apr so far1 Dif. 2019: -67% 4,988

-24%

Arrivals Week 17 Dif. last week: -63% Dif. 2019: -79%

Sea

Avg. daily arrivals Week 17¹ Dif. 2019: -79%

100 Avg. weekly arrivals in Apr so far1 Dif. 2019: -61%

Land (Ceuta & Melilla)

1,201 Arrivals as of 26 Apr 20202 Dif. 2019

Arrivals Week 171 Dif. last week: -Dif. 2019: -100%

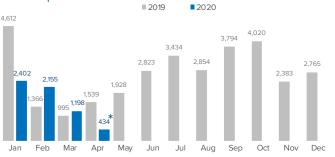
Avg. daily arrivals Week 17¹ Dif. 2019: -100%

16 Avg. weekly arrivals in Apr so far1 Dif. 2019: -84%

Sea and land arrivals during the last five weeks¹

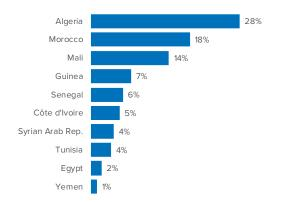


Arrivals per month²

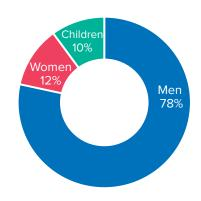


* as of 26 Mar

Most common nationalities. Jan - Feb 2020²



Demographic breakdown, Jan - Feb 2020²



UNHCR / Apr 28 2020