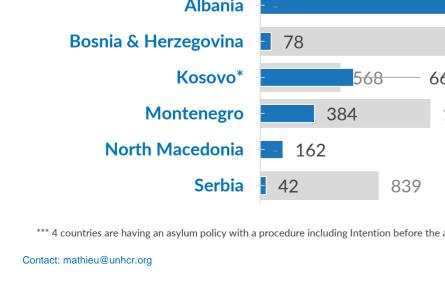
Western Balkans - Refugees, asylum-seekers and other mixed movements



*** 4 countries are having an asylum policy with a procedure including Intention before the application to asylum. The percentage is reflacting this information for only the concerned countries.

19,322


Regional

considered as intentions as well.

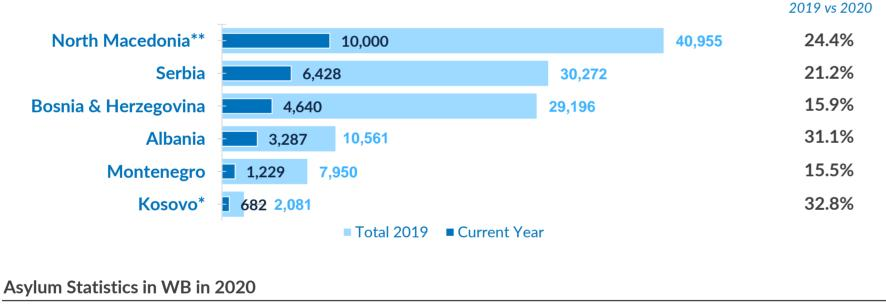
official figures are released at the end of each month.

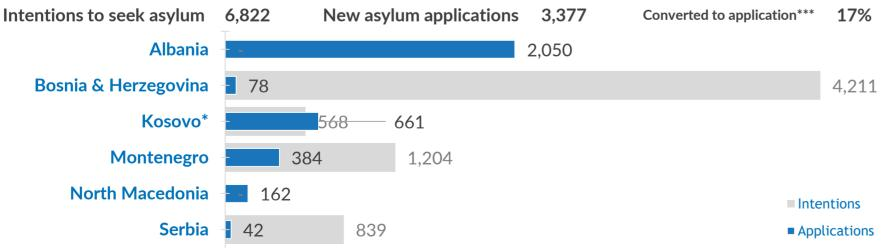
* Security Council Resolution 1244 (1999) ** for North Macedonia, data on arrivals are not official government data, they are UNHCR estimation based on different sources and do not imply official endorsement by UNHCR.

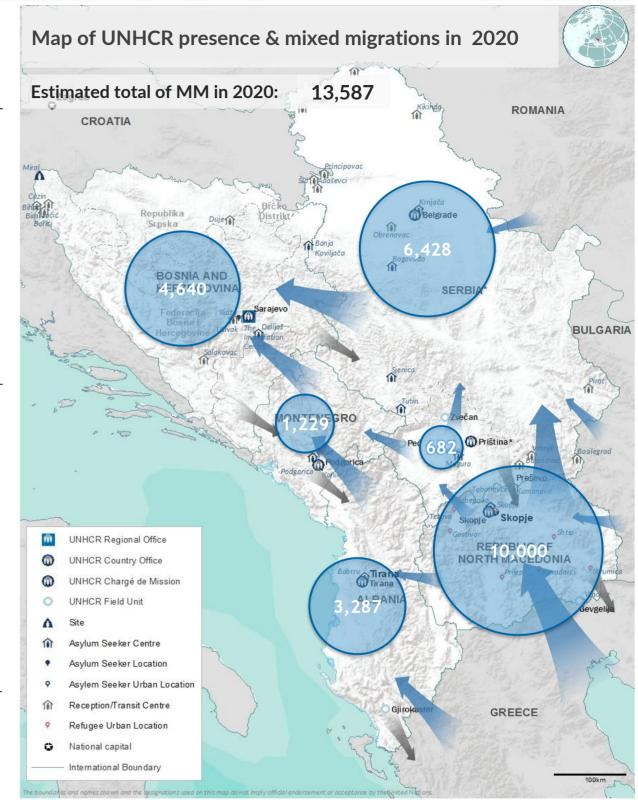
Asylum-seekers, refugees and other mixed migrations at the end of reporting period in each country



Mixed Migrations "new arrivals" comparison between current year and total of 2019









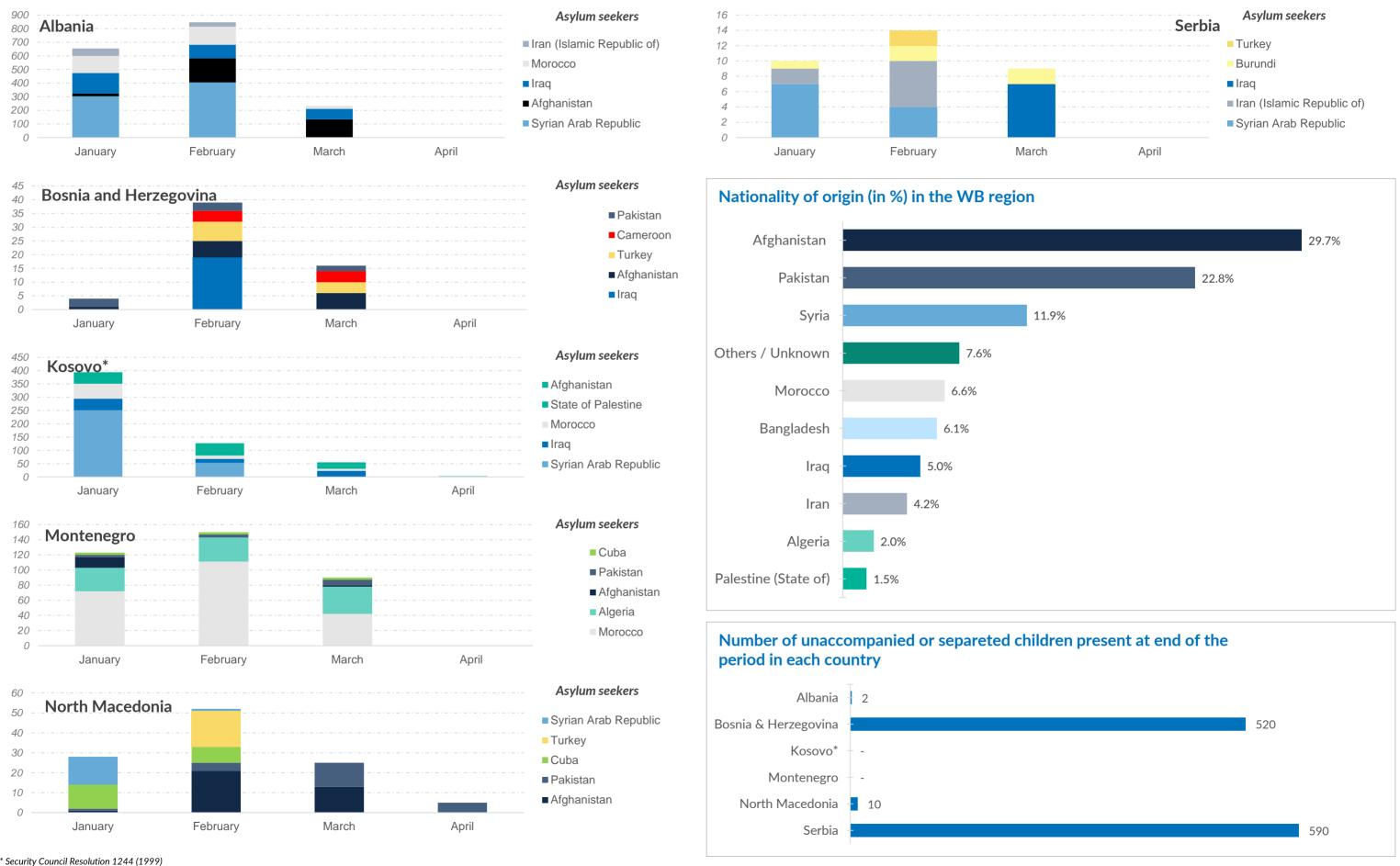
Key figures at Regional level

as of end April 2020

This dashboard contains data and information collected by the UNHCR in Western Balkans based on several databases. Data sources include Information Management and Public Information focal points at UNHCR country offices in the region. Relevant information was also collected through Border Protection Monitoring, as well as from Asylum monthly statistics, as provided by official sources in each country. The information presented in the dashboard can change, in line with the latest updates made available by the authorities in charge, as the

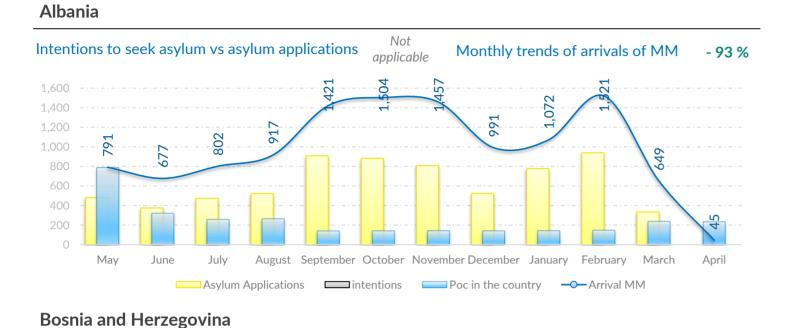
Mixed Migrations (MM) are considered as "new arrivals" or new entries of populations. However, it is not possible to add them up in order to establish how many individuals are transiting or arriving in the region. Partners gathering information for the Border Protection Monitoring are receiving information on the people on the move through direct contact/communication. UNHCR aims to collect, at regional level, accurate information, mainly from agreed and official sources. Asylum procedures in the region differ. In some countries, before formally lodging asylum claims, asylum-seekers need to express their intention to do so. In others, people in search of international protection directly register their applications. In order to compare them, if a country is not applying an intention procedure before, the applications are

Asylum seekers, Refugees and other mixed migrations present at end of period - Demographic and Nationality of origins



as of end April 2020

Evolution of mixed migrations & asylum applications during last 12 months



+2%

Not

applicable

August September October November December January

371

intentions

232

462

Poc in the country

225

Poc in the country

326

OCTOPE

Monthly trends of arrivals of MM

March

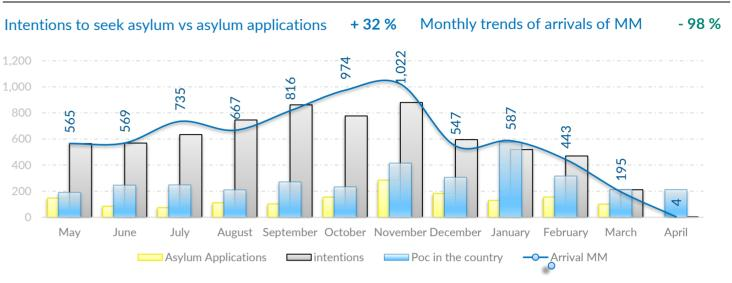
February

March

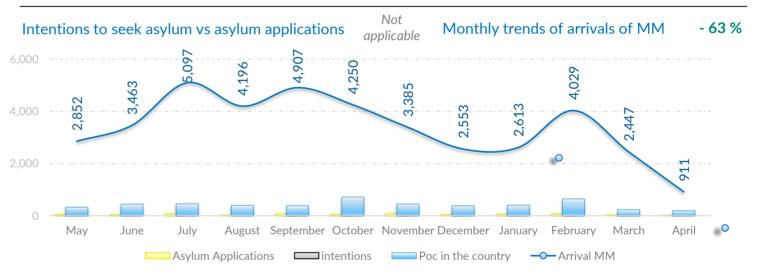
Monthly trends of arrivals of MM

4

Montenegro



North Macedonia

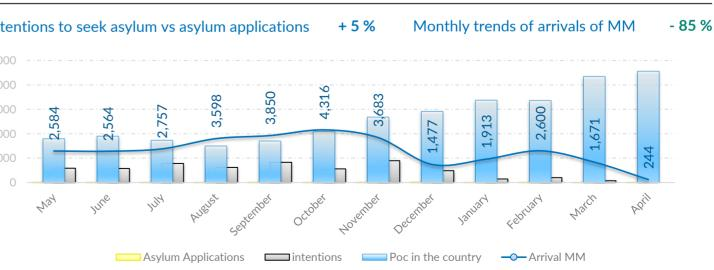


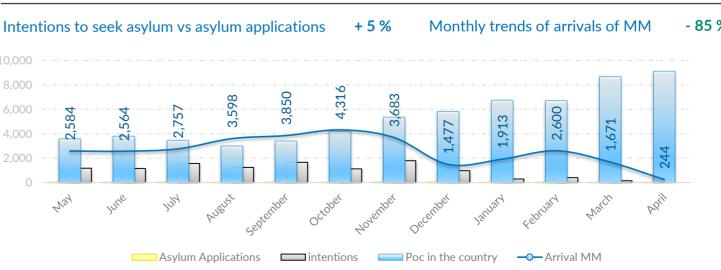
Serbia

- 96 %

- 89 %

April





* Security Council Resolution 1244 (1999)

May

June

July

Asylum Applications

Intentions to seek asylum vs asylum applications

Intentions to seek asylum vs asylum applications

913

AUBUST

eptern

Asylum Applications

192

Contact: mathieu@unhcr.org

10,000

6.000

4.000

way

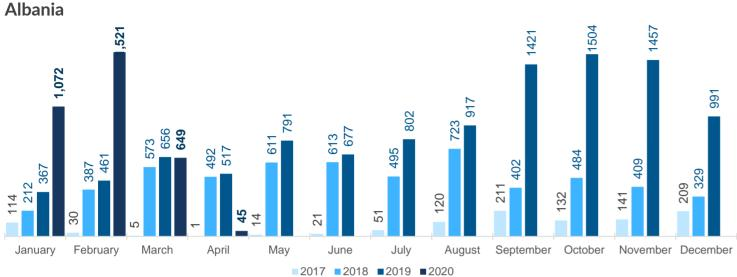
Kosovo*

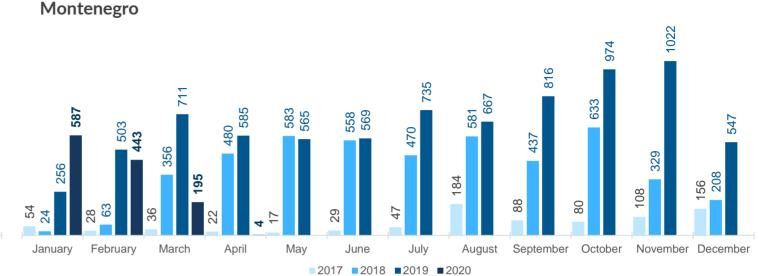
1,000

as of end April 2020



Monthly Mixed Movements (new arrivals) 2017 - 2018 - 2019 - 2020

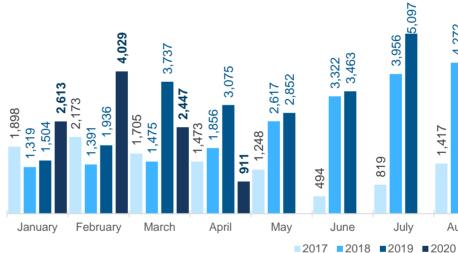




Bosnia and Herzegovina



North Macedonia



Kosovo* 449 37 225 192 156 136 126 23 õ 96 06 82 February January March April May July August September October November December June ■2017 ■2018 ■2019 ■2020

Serbia

1,110



Data from the above graphics are coming from the Information Management reports from each countries. the data sources can be various from BPM, to border police, official sources or UNHCR protection partners. * Security Council Resolution 1244 (1999)

as of end April 2020

,472 2,201 1,605 1,454 1,417 September October August November December

4.316 3,850 3.683 3,598 2,630 2,474 1,235 1031 673 647 August September October November December

