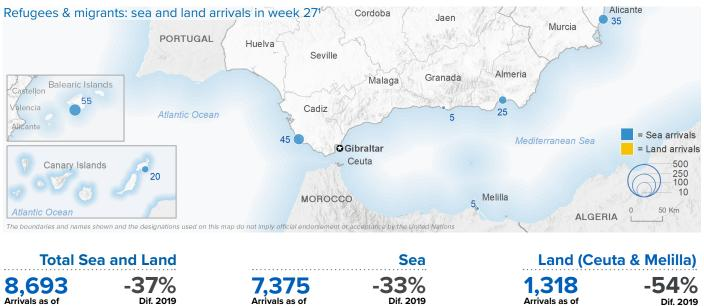


SPAIN Weekly snapshot - Week 27 (29 June - 5 July 2020)

The charts below are based on figures from the Ministry of Interior and UNHCR estimates. All figures are provisional and subject to change

5 July 2020²



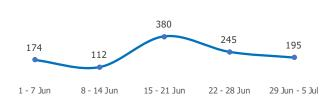
Arrivals as of 5 July 2020²

195 Arrivals Week 27 Dif. last week: -20% Dif. 2019: -74%

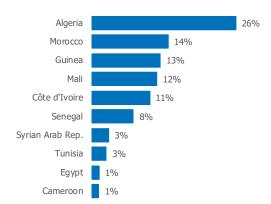
28 Avg. daily arrivals Week 27¹ Dif. 2019: -74%

Avg. weekly arrivals in July so far² Dif. 2019: -

Sea and land arrivals during the last five weeks¹



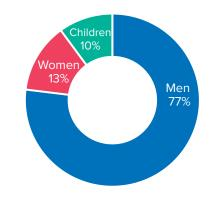
Most common nationalities, Jan - May 2020²



UNHCR / July 7 2020 Source: UNHCR Spain data portal ¹Based on UNHCR estimates

²Based on figures from the Spanish Ministry of Interior and UNHCR estimates

Demographic breakdown, Jan - May 2020²



192

27

Arrivals Week 27¹

Dif. last week: -19%

Avg. daily arrivals Week 27¹

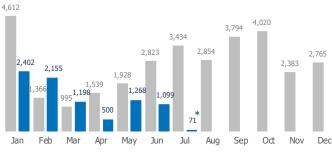
Avg. weekly arrivals in July so far²

Dif. 2019: -70%

Dif. 2019: -70%

Dif. 2019: -

Arrivals per month²



2019

2020

5 July 2020²



3

0

Arrivals Week 27¹

Dif. last week: -57%

Avg. daily arrivals Week 27

Avg. weekly arrivals in July so far²

Dif. 2019: -97%

Dif. 2019: -97%

Dif. 2019: -