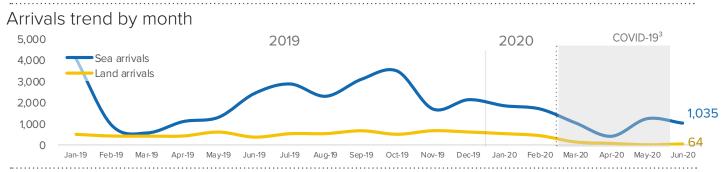


SPAIN SEA AND LAND ARRIVALS

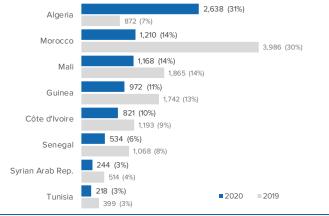
1 Jan- 30 Jun 2020

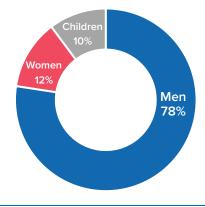


8,622 Jan-Jun 2020
13,263 Jan-Jun 2019
Dead and Missing²
Land
1,316
15%
Sea
7,306
85%
Sea
7,306
85%
To sea
10,475
79%
Dead and Missing²
246
Jan-Jun 2020
Jan-Jun 2019



Most common nationalities of arrivals, Jan-Jun 2020 Demography of arrivals, Jan-Jun 2020





The charts in this document are based on figures from the Ministry of Interior and UNHCR estimates. All figures are provisional and subject to change.

The figures depicted here do not include arrivals to Spain by air.

^{&#}x27;Arrivals in the Andalusian Coast (Strait of Gibraltar, Malaga, Motril and Almeria) are based on UNHCR estimates.

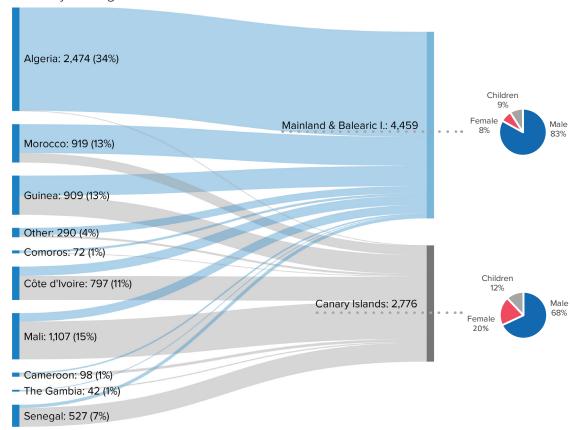
²Includes events that took place on the Western Mediterranean route as well as the Western African route to the Canary Islands. ³Strict border restrictions have applied since 15 March 2020, due to the COVID-19 pandemia.



ARRIVALS to Andalusia, Eastern Med.⁴ & Canary Islands: **7,235** Jan-Jun 2020

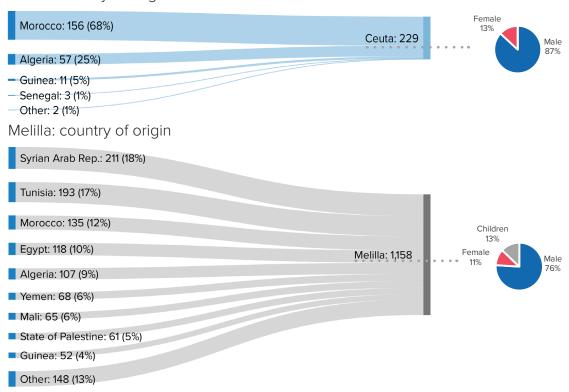
≥ 29% Dif. 2019





ARRIVALS to Ceuta & Melilla⁵: 1,387 Jan-Jun 2020 3,56%

Ceuta: country of origin



⁴Eastern Med. includes Catalonia, Valencian Community and Murcia.

⁵Ceuta & Melilla sea and land arrivals. Includes only accompanied children data. Unaccompanied separated children data unavailable.