


# **Statistical Dashboard**

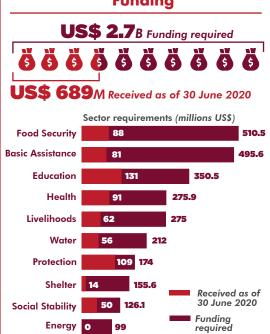
The monthly dashboard summarizes the progress made by partners involved in the Lebanon Crisis Response Plan (LCRP) and highlights trends affecting people in need.

Partners in Lebanon are working to: 1) ensure protection of vulnerable populations; 2) provide immediate assistance to vulnerable populations; 3) support service provision through national systems; and 4) reinforce Lebanon's economic, social, institutional and environmental stability. Reported progress towards targets is cumulative since January 2020, unless otherwise specified.

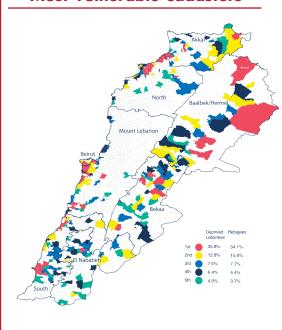
#### 2020 **Planning Figures**



#### 2020 **Funding**



#### 251 **Most Vulnerable Cadasters**

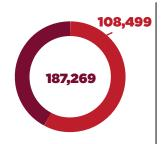




### **Basic Assistance**

Reached until this month

Yearly target



# of households that received multi-sector/ purpose cash transfers (monthly target)1

#### 78,354,371

#### 283,940,152

Total USD amount distributed as regular multi-sector/purpose cash (Leb, Syr, & Pal)



0 / 237,299

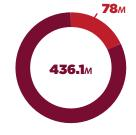
# of households that received seasonal cash grants or vouchers



**0 / 152.2**<sub>M</sub>

Total amount of seasonal cash distributed in USD\*

(Leb, Syr & Pal) \*Seasonal assistance for the year 2020 / 21 will start in November



**Total USD amount** injected into economy in forms of cash assistance (seasonal + regular)

76% Syrian refugee families living on less than MEB (\$114/capita/month)<sup>2</sup>

**58%** Syrian refugee families living on less than SMEB (\$87/capita/month)<sup>2</sup>

665 Lebanese families receiving regular multipurpose cash

**59,304** Syrian families receiving regular multipurpose cash

This month: partners reporting 15 population reached 694,394



Reached until this month

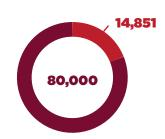
Yearly target



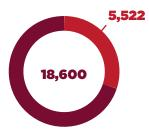
#### No data available / 471,950

# of children and youth whose registration fees for public formal education are partially or fully subsidised

This month: partners reporting 26 population reached 3, 32



# of children and youth whose registration fees for regulated NFE programmes were partially or fully subsidised



# of children and youth who benefitted from remedial or homework support programs

59% of school aged refugees out of formal education $^3$  1 of 3 Non-Lebanese students in basic education

enrolled in the first shift<sup>3</sup>

32% of non-Lebanese among all students enrolled in first shift basic education<sup>3</sup>

**50%** of non-Lebanese among all students enrolled in public schools in basic education<sup>3</sup>



Reached until this month

Yearly target

78,577

1,118,200

# of affected people assisted with improved access to adequate quantity of safe water for drinking and for domestic use

(e.g. public water supply system improvements)<sup>5</sup>

309.941

193, 240

# of affected people assisted with temporary access to adequate quantity of safe water for drinking and water for domestic use (monthly target; e.g. water trucking, on-site water treatment)

1,265



# of rehabilitated latrines to meet environmentally friendly practices

This month: partners reporting 16 population reached 19.076

250,762 209,720

# of affected people provided with access to improved safe sanitation in temporary locations [monthly target; e.g. installation of latrines, septic systems, desludging]

271,435

236,400

# individuals who experienced a WASH behaviour change session/activity

64% population in Lebanon without access to safely managed drinking water<sup>4</sup>

**22%** Syrian refugee families with no access to improved drinking water sources5

97% of all Lebanon's sewage not receiving secondary (biological) treatment<sup>5</sup>

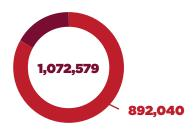
**14%** Syrian refugee families with no access to improved sanitation facilities5

39% Syrian refugee families without access to private sánitation facilities<sup>5</sup>

13% Syrian refugee families with no access to personal hygiene items<sup>5</sup>

Reached until this month

Yearly target

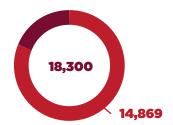


# individuals accessing food assistance through various modalities



**2,398 / 21,678** 

# farmers with increased improved capacities for farming practices



# of individuals employed to provide seasonal labour in agriculture sector

1,211

2,000

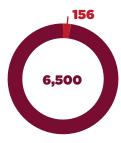
# of youth aged 15-25 years enrolled to enhance employability skills in: agricultural schools, agriculture vocational skills training and basic numeracy and literacy trainings

326.5M



**135**M

Total USD transferred as cash for food



# of individuals with enhanced skills and competencies to access temporary/seasonal labors through Food Assistance for Trainings.

92% of Syrians Displaced HHs present some level of food insecurity

25% of Syrians Displaced HHs with poor and borderline food consumption<sup>6</sup>

45% of Syrians Displaced HHs depend on food voucher/ecard for income source<sup>6</sup>

73% of Farmers in need of agriculture support

63% of Syrians Displaced HHs adopt severe and crisis coping strategies6

55% of Syrians Displaced HHs unable to cover SMEB (Survival Minimum Expenditures Basket)6

10% of Lebanese HHs vulnerable to food insecurity<sup>7</sup>

95% of PRS are food insecure<sup>8</sup>

# Energy



# individuals that benefitted from renewable energy equipment (solar water heaters, pico solar system, etc.)



0 / 38

# municipalities or informal settlements provided with off-grid lighting



# renewable energy power generationsystems installed for communities and/or institutions



# individuals reached through installation of necessary equipment to reinforce the distribution network

486<sub>MW</sub> Power generation required to cater for the daily electricity needs of displaced Syrians

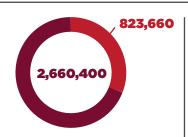
**75**MW Power added to the grid since 2010 by MoEW

33% Percentage of energy supplied to displaced Syrians out of total energy supplied in Lebanon

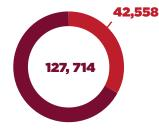


Reached until this month

Yearly target



# of subsidized primary health care consultations provided



# of persons assisted with their hospital bills

49 30

# of primary health care staff who received salary support at central, peripheral and PHClevel

> This month: partners reporting 19 population reached 62,984

11% of Syrian refugees not able to access needed primary healthcare in past 6 months?

of Syrian refugees unable to access needed secondary \$52 Syrian Refugees household monthly health-are in past 6 months?

13% of Syrian Refugee households monthly health-related expenditure share?

# Livelihoods



**624 / 3670** 

# of MSMEs & cooperatives supported through financial/ non-financial services or technology transfer



**735 / 7,530** 

# of targeted vulnerable people who worked on public infrastructure/ environmental assets upgrading



# of people provided with market-based skills training

### population reached **2,456**

13% of Lebanese families registered with NPTP with access to full-time employment10

**68%** of Syrians households having at least one working member<sup>1</sup>

18% of Syrian children at work<sup>12</sup>

**69%** of Syrian refugee families living below the povérty line<sup>11</sup>

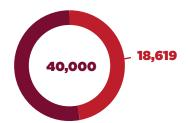
55% of Syrian female headed households without working members<sup>1</sup>

6% of Lebanese children at work<sup>12</sup>



Reached until this month

Yearly target

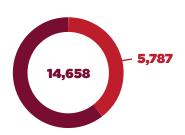


# of individuals who benefitted from legal counseling, assistance and representation regarding legal stay

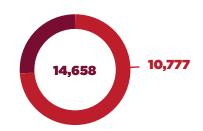
30,950

100,000

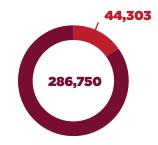
# of individuals who benefitted from counseling, legal assistance and legal representation regarding civil registration including birth registration and marriage



# Number of persons with specific needs supported with protection cash or emergency cash



# of individuals with specific needs who received specific support (non-cash)



# of women, girls, men and boys sensitized at SGBV



5.201

# of new individuals trained, supported, and monitored to engage in community-based mechanisms



28,779 140,000

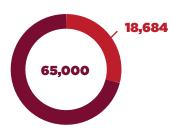
> # of women, girls, men and boys at risk and survivors who accessed SGBV prevention and response services in safe spaces



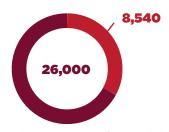
30,500

# of boys and girls who received case management services & those assisted through Child Protection focused psychosocial support

> This month: partners reporting 28 population reached 30,563



# of boys and girls engaged in communitybased Child Protection activities



# of caregivers engaged in activities to promote wellbeing and protection of children

950.334 Total registered Syrian refugees<sup>13</sup>

19% of Syrian refugee families reporting that all members have legal residency permits 14

**64,153** Individuals participating in activities in community centres and SDCs (2017)<sup>16</sup>

81% of Syrian refugees who are women and children<sup>14</sup>

12% of Syrian families reported having at least one member with specific needs15

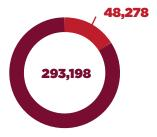
1476 Institutional actors trained who demonstrate increased knowledge of SGBV (2017)16

**387** of partners and government staff provided with general training on child protection and children's rights (2017)17



Reached until this month

Yearly target



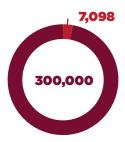
#of people who benefitted from weather proofing and/or maintenance of makeshift shelters within informal settlements, residential and non-residential buildings

6,358 350,654

> # of people benefitting from residential shelter upgrading to minimum standards

> > UNHCR data as of 30 November 2018
> > VASyR 2017
> > VASyR2018
> > Activity Info Partner Reports - 2018

<sup>17</sup> Activity Info Partner Reports - 2017



# of people received fire-fighting kits and awareness sessions in informal settlements, residential and non-residential buildings

13,652

40,600

# of people benefitted from site improvements in informal settlements

### population reached 16,513

17% of displaced Syrians living in Informal Settlements18

9% in non-residential buildings (ex: worksites, garages, shops)

**30%** of displaced Syrians living in substandard shelter conditions18

Average cost for rent per household for displaced Syrians<sup>18</sup> **\$183** 

3 assessments and profiles of (mainly poor urban) neighbourhoods (target: 15)19

# **Social Stability**

Reached until this month

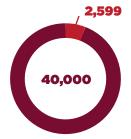
Yearly target



# of municipalities that received Community Support or Basic Service Projects



# new dispute resolution and conflict revention mechanisms established



# youth who participated in social stability initiatives



# of municipalities that benefitted from improved integrated solid waste management systems & approaches



# of partners' staff trained on conflict sensitivity

114 vulnerable cadastres where population has increased by 50% or more<sup>20</sup>

95% of people believe Lebanese people have been good hosts to refugees since 2011<sup>21</sup>

**32%** of people reporting competition for services and utilities as source of tension<sup>21</sup>

**79%** of people able to identify conflict resolution mechanisms/actors in their community they would turn to<sup>21</sup>