

# Aegean Islands Weekly Snapshot

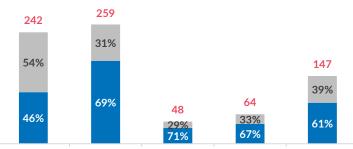
# Arrivals

This week, 13 people arrived on the Aegean islands, a decrease from last week's 145 arrivals and from last year's 1,957 arrivals during the same period.

The average daily arrivals on all islands this week equaled 2, compared to 21 in the previous week.



## Departures to the mainland



09 - 15 Nov 16 - 22 Nov 23 - 29 Nov 30 Nov - 06 Dec 07 - 13 Dec ■ UNHCR supported transfers ■ Other departures\* Total number of departures

# Present Population on the Islands

Some 19,500 refugees and asylum-seekers reside on the Aegean islands. The majority of the population on the Aegean islands are from Afghanistan (46%), Syria (18%) and DRC (7%).

Women account for 21% of the population, and children for 27% of whom nearly 7 out of 10 are younger than 12 years old.

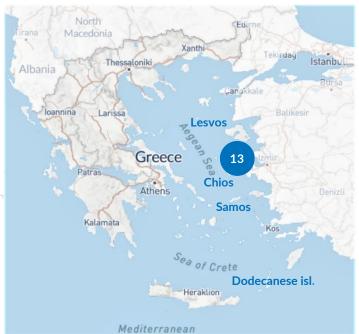
Approximately 6% of the children are unaccompanied mainly or separated, from Afghanistan.

# Shielding against Covid-19

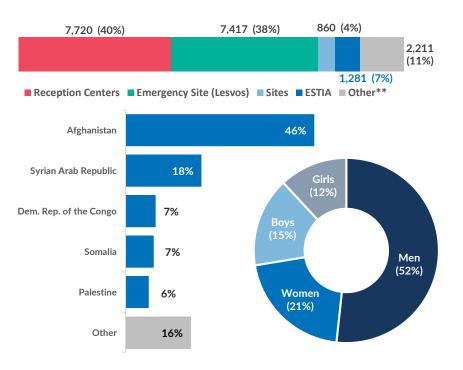
To 'shield' the older and immune-compromised asylum-seekers from the risk of COVID19, UNHCR is currently prioritizing their transfer out of the island RICs into ESTIA apartments on the islands or the mainland. This week, 8 people were moved, all of whom to ESTIA on the islands.

### **Entry Points by Sea**

Chios received the highest number of arrivals (13). The Dodecanese islands, Lesvos and Samos received no arrivals.



This week, 147 asylum-seekers departed, once authorized by the authorities, from the Aegean islands to the mainland. Of those, 89 were transferred by the Government with the support of UNHCR.



#### Published on 15 December 2020

more information: UNHCR Operation Portal - Greece

\*Other departures includes i) transfers within IOM AVRR, ii) transfers of UASCs to State-run facilities, iii) transfers both to open reception facilities/sites and closed centres in the mainland organised and supported by the Government and iv) those who depart on their own means (following the lift of geographical restriction). \*\*Other includes other facilities and self

accommodated. Statistics regarding Returns in the framework of the EU-Turkey Statement, can be found in UNHCR's data portal. Data Sources: Population data – UNHCR estimates based on enrolment; Arrivals/Departures – Hellenic Police, Hellenic Coast Guard.

Figures are subject to future adjustment based on consolidated figures provided by authorities. Percentages may not total 100 due to rounding.