

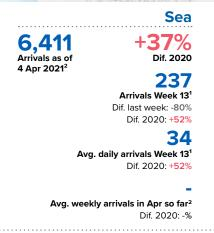
SPAIN Weekly snapshot - Week 13 (29 Mar- 4 Apr 2021)

The charts below are based on figures from the Ministry of Interior and UNHCR estimates. All figures are provisional and subject to change



Total Sea and Land 6,651 Arrivals as of 4 Apr 2021² 272 Arrivals Week 13¹ Dif. 2020: +49% Avg. daily arrivals Week 13¹ Dif. 2020: +49%







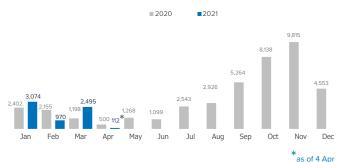
Avg. weekly arrivals in Apr so far²

Dif. 2020: -%

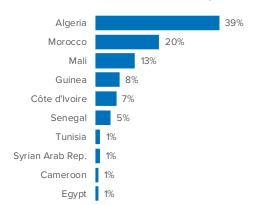
Sea and land arrivals during the last five weeks¹



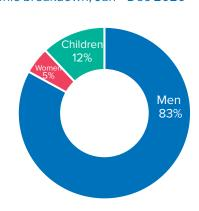
Arrivals per month²



Most common nationalities, Jan - Sep 2020²



Demographic breakdown, Jan - Dec 2020²



UNHCR / Apr 08 2021

²Based on figures from the Spanish Ministry of Interior and UNHCR estimates.