

SPAIN Weekly snapshot - Week 31 (2 - 8 Aug 2021)

The charts below are based on figures from the Ministry of Interior and UNHCR estimates. All figures are provisional and subject to change

Arrivals as of

8 Aug 2021²



Land (Ceu	ta & Melilla)
900	-34%
Arrivals as of 8 Aug 2021 ²	Dif. 2020

18 Arrivals Week 31¹

Dif. last week: +0% Dif. 2020: +149%

3 Avg. daily arrivals Week 31¹ Dif. 2020: +191%

16

Avg. weekly arrivals in Aug so far² Dif. 2020: +118%



Dif. 2020: -14%

80 Avg. daily arrivals Week 31¹ Dif. 2020: -14%

492 Avg. weekly arrivals in Aug so far² Dif. 2020: -25%



508

Total Sea and Land

+44%

Arrivals Week 31¹

Dif. 2020: -13%

Dif. 2020: -13%

Dif. 2020: -23%

Dif. last week: +42%

Avg. daily arrivals Week 31¹

Avg. weekly arrivals in Aug so far²

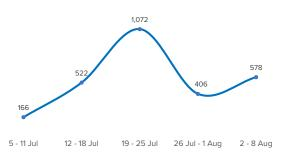
Dif. 2020

578

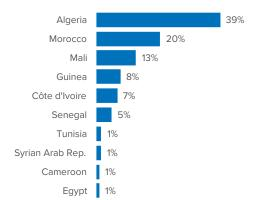
83

17,167 Arrivals as of

8 Aug 2021²



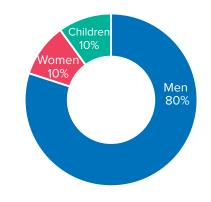
Most common nationalities, Jan - Sep 2020²



Arrivals per month²



Demographic breakdown, Jan - Sep 2020²



UNHCR / Aug 12 2021

Source: UNHCR Spain data portal & Ministry of Interior Note: official data of arrivals in Ceuta from 17 May onwards have not been made available and are currently under analysis by the Ministry of Interior. UNHCR will include this information as soon as it becomes available. 1Based on UNHCR estimates

²Based on figures from the Spanish Ministry of Interior and UNHCR estimates