

SPAIN Weekly snapshot - Week 43 (25 - 31 Oct 2021)

The charts below are based on figures from the Ministry of Interior and UNHCR estimates. All figures are provisional and subject to change



Land (Ceuta & Melilla) -26%

1,068 Arrivals as of 31 Oct 2021²

Dif. 2020

2 Arrivals Week 43¹ Dif. last week: -67%

Dif. 2020: -77%

0 Avg. daily arrivals Week 43¹ Dif. 2020: -77%

5

Avg. weekly arrivals in Oct so far² Dif. 2020: -41%



Arrivals Week 43¹ Dif. last week: -22% Dif. 2020: -48%

136 Avg. daily arrivals Week 43¹ Dif. 2020: -48%

1,286 Avg. weekly arrivals in Oct so far² Dif. 2020: -30%

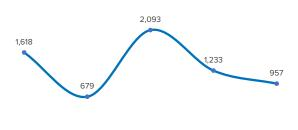


Total Sea and Land 34,774 Arrivals as of +26% Dif. 2020 31 Oct 2021² 957 Arrivals Week 43¹ Dif. last week: -22% Dif. 2020: -48%

137 Avg. daily arrivals Week 43¹ Dif. 2020: -48%

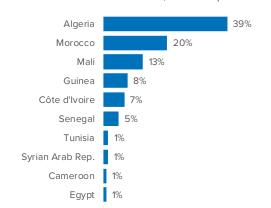
1,291 Avg. weekly arrivals in Oct so far² Dif. 2020: -30%

Sea and land arrivals during the last five weeks¹

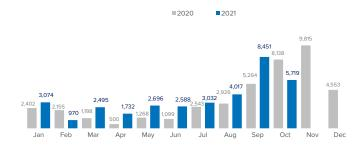


27 Sep - 3 Oct 4 - 10 Oct 11 - 17 Oct 18 - 24 Oct 25 - 31 Oct

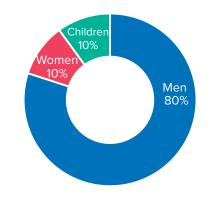
Most common nationalities, Jan - Sep 2020²



Arrivals per month²



Demographic breakdown, Jan - Sep 2020²



UNHCR / Nov 3 2021

Source: UNHCR Spain data portal & Ministry of Interior Note: official data of arrivals in Ceuta from 17 May onwards have not been made available and are currently under analysis by the Ministry of Interior. UNHCR will include this information as soon as it becomes available. Based on UNHCR estimates

²Based on figures from the Spanish Ministry of Interior and UNHCR estimates