

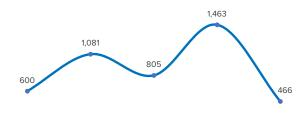
SPAIN Weekly snapshot - Week 48 (29 Nov - 5 Dec 2021)

The charts below are based on figures from the Ministry of Interior and UNHCR estimates. All figures are provisional and subject to change



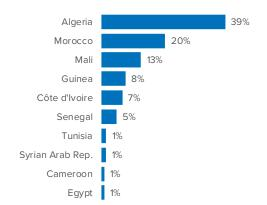
Land (Ceuta & Melilla)		Sea		Total Sea and Land		
1,148 Arrivals as of 5 Dec 2021 ²		38,334 Arrivals as of 5 Dec 2021 ² 456 Arrivals Week 48 ¹ Dif. last week: -68%		39,482 Arrivals as of 5 Dec 2021 ² 466 Arrivals Week 48 ¹ Dif. last week: -68%		
Dif. 2020: -32%		Dif. 2020: -67%		Dif. 2020: -66%		
daily arrivals Week 48 ¹ Dif. 2020: -32%			Avg. daily arrivals Week 48 ¹		67 Avg. daily arrivals Week 48 ¹ Dif. 2020: -66%	
y arrivals in Dec so far ² Dif. 2020: -	Avg. weekly arrivals in Dec so far ² Avg. weekly arrivals		- Avg. weekly arrivals in Dec so far ² Dif. 2020: -			





1 - 7 Nov 8 - 14 Nov 15 - 21 Nov 22 - 28 Nov 29 Nov - 5 Dec

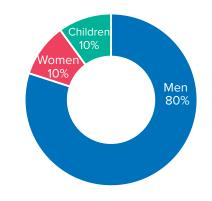
Most common nationalities, Jan - Sep 2020²



Arrivals per month²



Demographic breakdown, Jan - Sep 2020²



UNHCR / Dec 9 2021

Source: UNHCR Spain data portal & Ministry of Interior Note: official data of arrivals in Ceuta from 17 May onwards have not been made available and are currently under analysis by the Ministry of Interior. UNHCR will include this information as soon as it becomes available. 1Based on UNHCR estimates

²Based on figures from the Spanish Ministry of Interior and UNHCR estimates