

# SPAIN Weekly snapshot - Week 49 (6 - 12 Dec 2021)

The charts below are based on figures from the Ministry of Interior and UNHCR estimates. All figures are provisional and subject to change



**Total Sea and Land** 

39,823 Arrivals as of 12 Dec 2021<sup>2</sup>

Dif. 2020

Arrivals Week 49 Dif. last week: -27% Dif. 2020: -67%

Avg. daily arrivals Week 491 Dif. 2020: -67%

467 Avg. weekly arrivals in Dec so far<sup>2</sup> Dif. 2020: -55% 38,658

Arrivals Week 49<sup>1</sup> Dif. last week: -29% Dif. 2020: -68%

Dif. 2020: -55%

Sea

Dif. 2020

Avg. daily arrivals Week 491 Dif. 2020: -68%

Avg. weekly arrivals in Dec so far<sup>2</sup>

Land (Ceuta & Melilla)

1,165

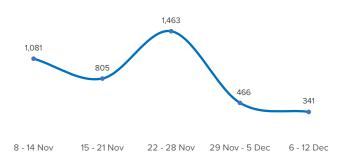
Dif. 2020

17 Arrivals Week 49<sup>1</sup> Dif. last week: +70% Dif. 2020: -11%

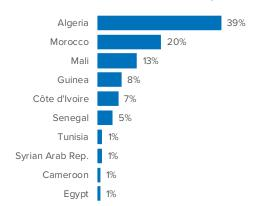
Avg. daily arrivals Week 49<sup>1</sup> Dif. 2020: -11%

16 Avg. weekly arrivals in Dec so far<sup>2</sup> Dif. 2020: -18%

### Sea and land arrivals during the last five weeks<sup>1</sup>



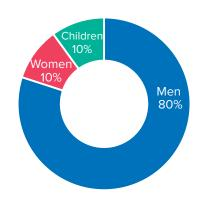
## Most common nationalities, Jan - Sep 2020<sup>2</sup>



#### Arrivals per month<sup>2</sup>



#### Demographic breakdown, Jan - Sep 2020<sup>2</sup>



Source: UNHCR Spain data portal & Ministry of Interior

Note: official data of arrivals in Ceuta from 17 May onwards have not been made available and are currently under analysis by the Ministry of Interior. UNHCR will include this information as soon as it becomes available.

Based on UNHCR estimates

<sup>2</sup>Based on figures from the Spanish Ministry of Interior and UNHCR estimates