

SPAIN Weekly snapshot - Week 6 (7 - 13 Feb 2022)

The charts below are based on figures from the Ministry of Interior and UNHCR estimates. All figures are provisional and subject to change

Refugees & migrants: sea and land arrivals in week 61



Arrivals in Spain

6,393Arrivals as of 13 Feb 2022²

+81% Dif. 2021

6,312Sea Arrivals²
Dif. 2021: +85%

81 Land Arrivals² Dif. 2021: -31%

1,333Arrivals Week 6¹
Dif. last week: +44%
Dif. 2021: +450%

■ Western Mediterranean

1,586Arrivals as of 13 Feb 2022²

+20% Dif. 2021

1,505 Sea Arrivals²
Dif. 2021: +25%

Land Arrivals² Dif. 2021: -31%

349

Arrivals Week 6¹
Dif. last week: +139%
Dif. 2021: +98%

Northwest African maritime (Canary Islands)

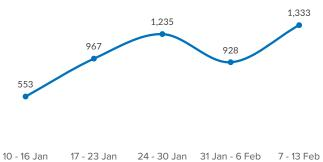
4,807Arrivals as of 13 Feb 2022²

+119% Dif. 2021

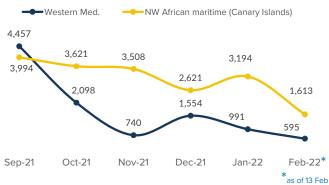
4,807 Sea Arrivals²
Dif. 2021: +119%

984
Arrivals Week 6¹
Dif. last week: +26%
Dif. 2021: +1.391%

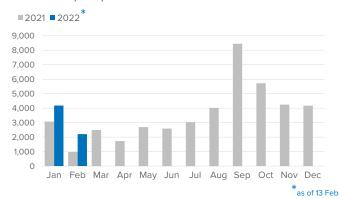
Arrivals in Spain during the last five weeks¹



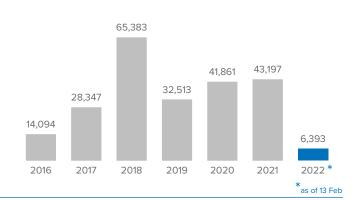
Arrivals in Spain by route during the last six months¹



Arrivals in Spain per month²



Arrivals in Spain per year²



UNHCR / Feb 18 2022