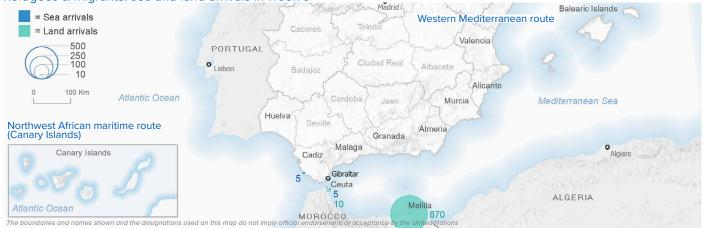


SPAIN Weekly snapshot - Week 9 (28 Feb - 6 Mar 2022)

The charts below are based on figures from the Ministry of Interior and UNHCR estimates. All figures are provisional and subject to change

Refugees & migrants: sea and land arrivals in week 91



Arrivals in Spain

8,317 Arrivals as of 6 Mar 2022² +84% Dif. 2021

7,343
Sea Arrivals²
Dif. 2021: +68%
974
Land Arrivals²
Dif. 2021: +549%

887Arrivals Week 9¹
Dif. last week: +23%
Dif. 2021: +71%

Western Mediterranean

2,713 Arrivals as of 6 Mar 2022²

Dif. 2021

1,739
Sea Arrivals²
Dif. 2021: -4%
974
Land Arrivals²

Dif. 2021: +549%

887Arrivals Week 9¹
Dif. last week: +1,308%
Dif. 2021: +208%

Northwest African maritime (Canary Islands)

5,604Arrivals as of 6 Mar 2022²

+119% Dif. 2021

5,604 Sea Arrivals² Dif. 2021: +119%

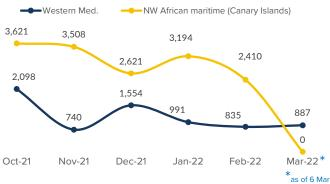
Arrivals Week 9¹
Dif. last week: -100%
Dif 2021: -100%

Arrivals in Spain during the last five weeks¹

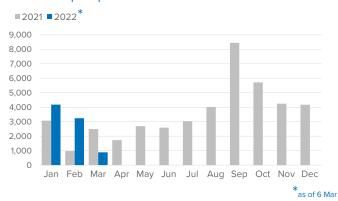


31 Jan - 6 Feb 7 - 13 Feb 14 - 20 Feb 21 - 27 Feb 28 Feb - 6 Mar

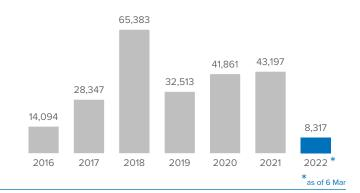
Arrivals in Spain by route during the last six months¹



Arrivals in Spain per month²



Arrivals in Spain per year²



UNHCR / Mar 9 2022

Source: <u>UNHCR Spain data portal</u> ¹Based on UNHCR estimates.

²Based on figures from the Spanish Ministry of Interior and UNHCR estimates.