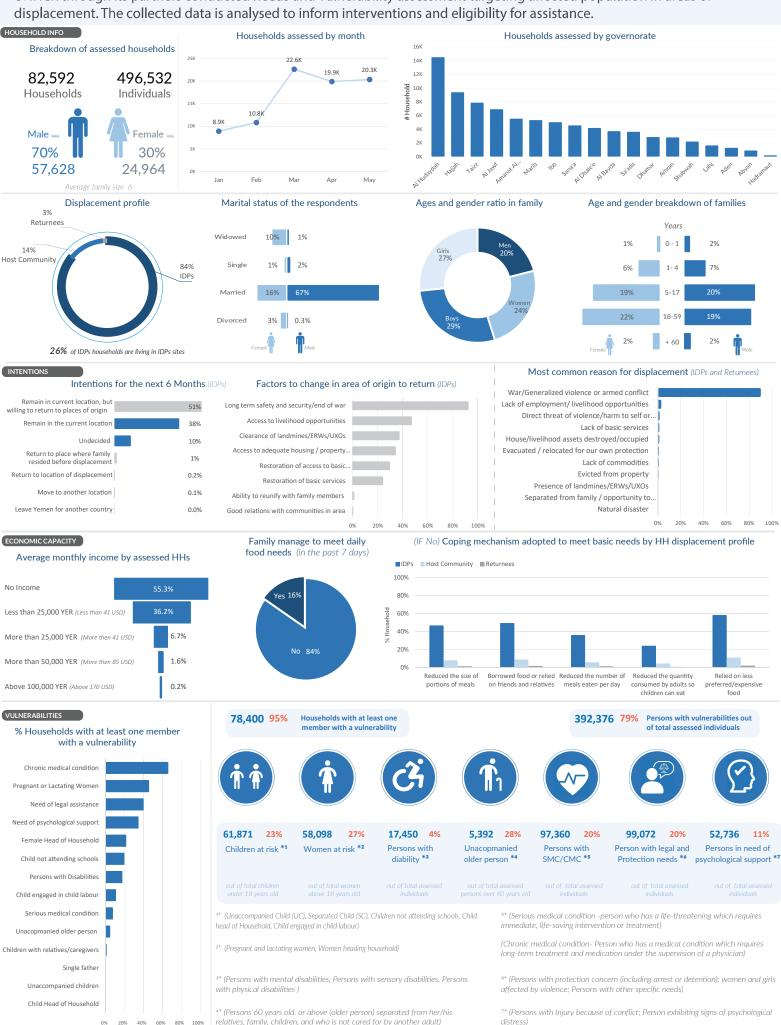


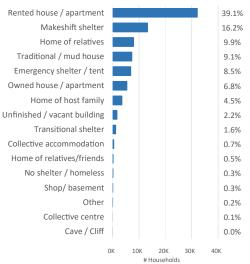
UNHCR through its partners conducted needs and vulnerability assessment targeting affected population in areas of



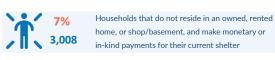
% Households

1 Jan 2022 - 31 May 2022 SHELTER & HOUSING, LAND and PROPERTY (HLP)

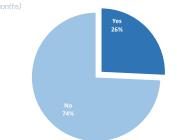
% Households by type of shelter







HHs received notification of eviction from their current shelter



IDPs Movement

Household per shelter condition

Type of Shelter	Good	Average	Poor	Destroyed
Cave / Cliff	0.0%	13.9%	0.0%	13.9%
Collective accommodation	8.7%	36.2%	54.4%	0.7%
Collective centre	18.4%	44.7%	36.8%	0.0%
Emergency shelter / tent	1.0%	11.7%	82.3%	5.0%
Home of host family	9.6%	44.2%	45.9%	0.3%
Home of relatives	16.6%	47.2%	35.9%	0.4%
Home of relatives/friends	17.0%	51.4%	30.9%	0.8%
Makeshift shelter	0.7%	14.0%	79.7%	5.6%
Other	18.8%	30.4%	49.3%	1.5%
Owned house / apartment	25.7%	50.0%	23.9%	0.4%
Rented house / apartment	22.5%	42.7%	34.2%	0.6%
Shop/ basement	1.3%	16.7%	79.8%	2.2%
Traditional / mud house	1.8%	38.4%	58.7%	1.2%
Transitional shelter	4.1%	57.8%	37.4%	0.8%
Unfinished / vacant building	0.8%	27.5%	68.8%	2.9%

CIVIL REGISTRATION & DOCUMENTATION

Birth Certificate



58% 42,511 Households with at least one child not registered with a birth certificate out of overall assessed households

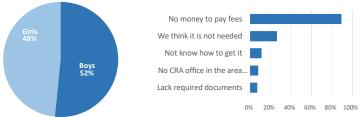


136,195

Children (ages 0-18) not registered with a birth certificate out of overall children

Children without a birth certificate

Reasons for not getting birth certificate







Households with at least one member did not obtain a national identity card out of overall assessed households

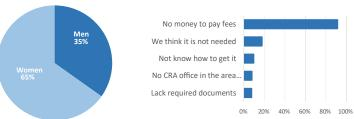


78,237

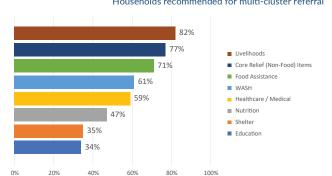
Family members (age over 18) lacking a national identity card out of overall adults

Adult lack the national ID card

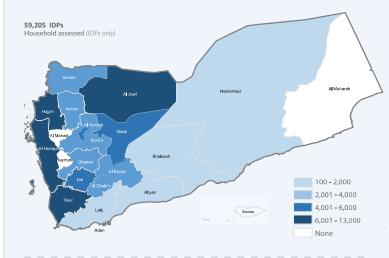
Reasons for not getting national ID card





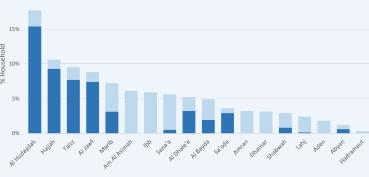


IDPs: Governorate of Displacement



Displacement within / outside governorate





Year of displacement for assessed IDP (IDPs only)

