SPAIN Weekly snapshot - Week 26 (27 Jun - 3 Jul 2022)

The charts below are based on figures from the Ministry of Interior and UNHCR estimates. All figures are provisional and subject to change

Refugees & migrants: sea and land arrivals in week 26[1]

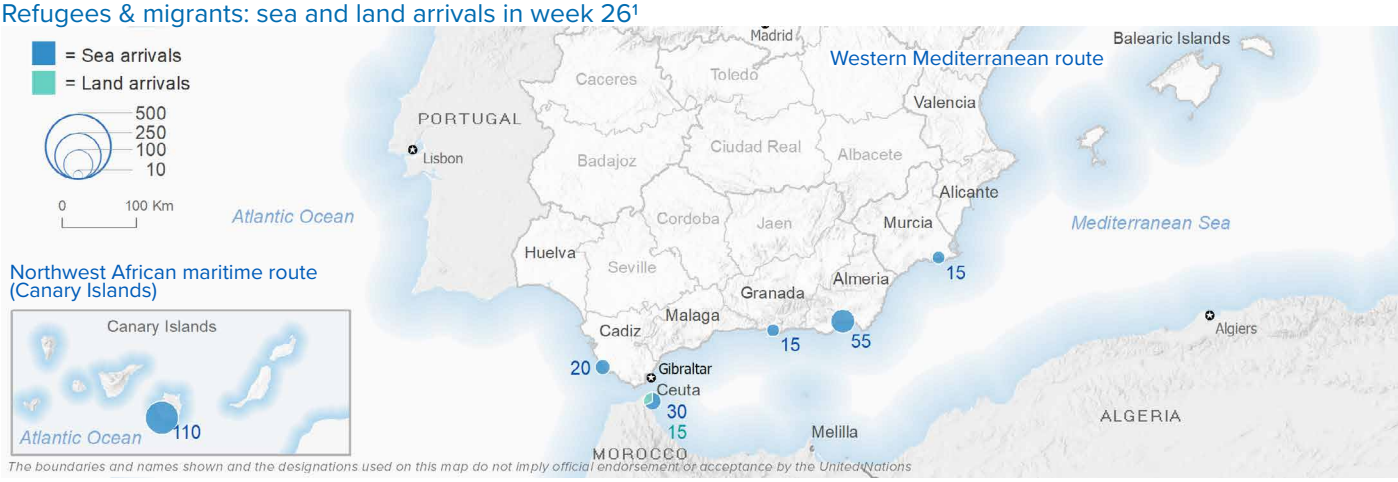

Arrivals in Spain

14,543 Arrivals as of 3 Jul 2022[2]

+5% Dif. 2021

13,044 Sea Arrivals[2]
Dif. 2021: -2%

1,499 Land Arrivals[2]
Dif. 2021: +213%

261 Arrivals Week 26[1]
Dif. last week: -13%
Dif. 2021: -59%

Western Mediterranean

5,517 Arrivals as of 3 Jul 2022[2]

-19% Dif. 2021

4,018 Sea Arrivals[2]
Dif. 2021: -37%

1,499 Land Arrivals[2]
Dif. 2021: +213%

150 Arrivals Week 26[1]
Dif. last week: -24%
Dif. 2021: -63%

Northwest African maritime (Canary Islands)

9,026 Arrivals as of 3 Jul 2022[2]

+29% Dif. 2021

9,026 Sea Arrivals[2]
Dif. 2021: +29%

111 Arrivals Week 26[1]
Dif. last week: +9%
Dif. 2021: -52%

Arrivals in Spain during the last five weeks[1]

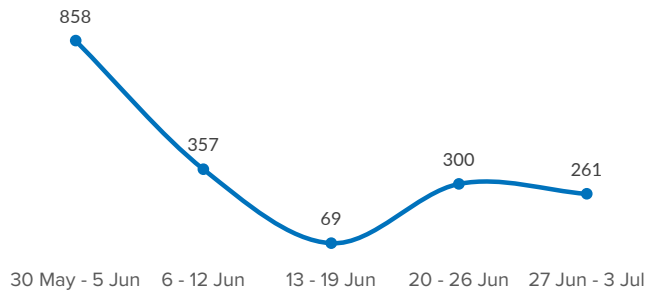

Arrivals in Spain by route during the last six months[2]

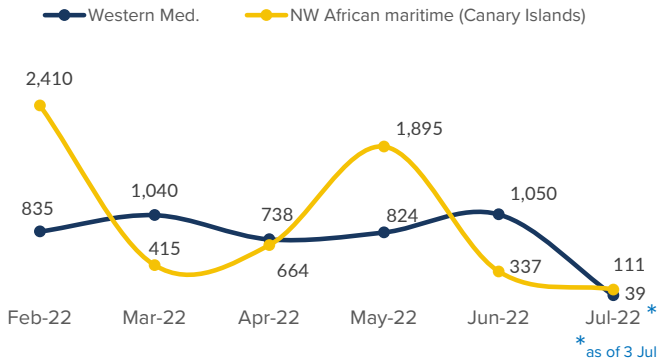

Arrivals in Spain per month[2]

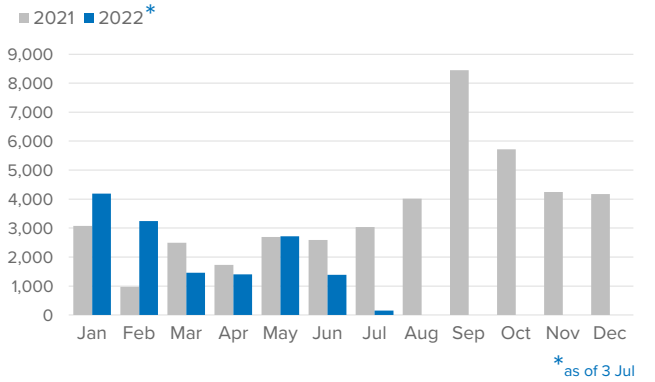

Arrivals in Spain per year[2]

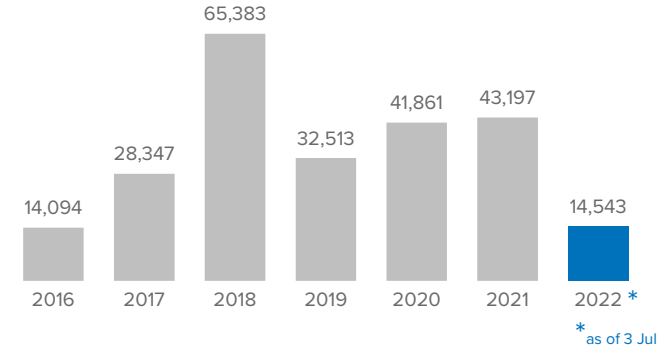

UNHCR / Jul 6 2022
Source: UNHCR Spain data portal
[1]Based on UNHCR estimates.
[2]Based on figures from the Spanish Ministry of Interior and UNHCR estimates.