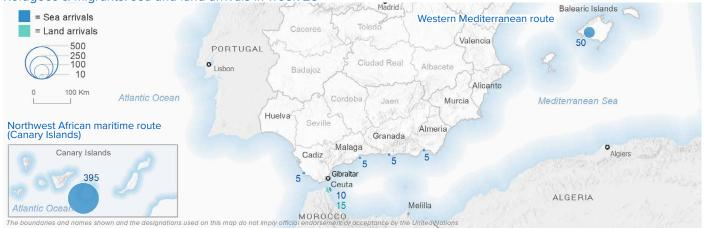


## SPAIN Weekly snapshot - Week 28 (11 - 17 Jul 2022)

The charts below are based on figures from the Ministry of Interior and UNHCR estimates. All figures are provisional and subject to change

Refugees & migrants: sea and land arrivals in week 281



### **Arrivals in Spain**

15,441 Arrivals as of 17 Jul 2022<sup>2</sup> +1% Dif. 2021

13,921 Sea Arrivals<sup>2</sup> Dif. 2021: -4%

**1,520**Land Arrivals<sup>2</sup>
Dif. 2021: +123%

48 / Arrivals Week 28¹ Dif. last week: +62%

#### **■ Western Mediterranean**

**5,873**Arrivals as of 17 Jul 2022<sup>2</sup>

**4,353**Sea Arrivals<sup>2</sup>

Dif. 2021

Dif. 2021: -40%

1,520
Land Arrivals<sup>2</sup>
Dif. 2021: +123%

92
Arrivals Week 28¹
Dif. last week: -40%
Dif 2021: -83%

# Northwest African maritime (Canary Islands)

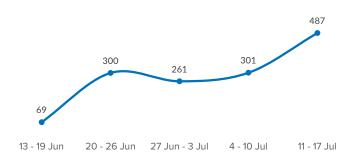
**9,568**Arrivals as of 17 Jul 2022<sup>2</sup>

+32% Dif. 2021

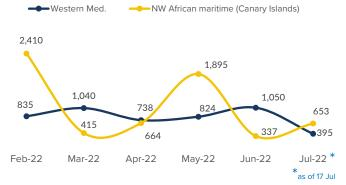
**9,568**Sea Arrivals<sup>2</sup>
Dif. 2021: +32%

395 Arrivals Week 28<sup>1</sup> Dif. last week: +169% Dif. 2021: +201%

#### Arrivals in Spain during the last five weeks<sup>1</sup>



## Arrivals in Spain by route during the last six months<sup>2</sup>



#### Arrivals in Spain per month<sup>2</sup>



#### Arrivals in Spain per year<sup>2</sup>

