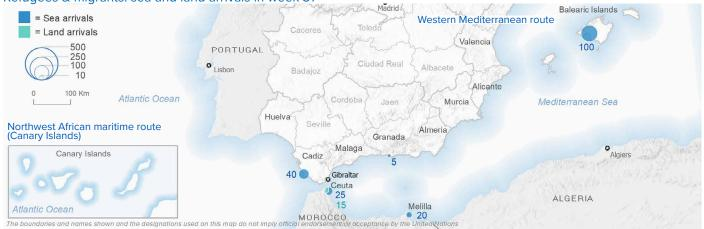


SPAIN Weekly snapshot - Week 31 (1 - 7 Aug 2022)

The charts below are based on figures from the Ministry of Interior and UNHCR estimates. All figures are provisional and subject to change

Refugees & migrants: sea and land arrivals in week 311



Arrivals in Spain

17,185Arrivals as of 7 Aug 2022²

-2% Dif. 2021

15,616 Sea Arrivals² Dif. 2021: -6%

1,569Land Arrivals²
Dif. 2021: +72%

204
Arrivals Week 31¹
Dif. last week: -63%
Dif 2021: -78%

■ Western Mediterranean

7,515Arrivals as of 7 Aug 2022²

-21% Dif. 2021

5,946 Sea Arrivals²
Dif. 2021: -31%

1,569Land Arrivals²
Dif. 2021: +72%

204
Arrivals Week 31¹
Dif. last week: -60%
Dif. 2021: -60%

Northwest African maritime (Canary Islands)

9,670 Arrivals as of 7 Aug 2022²

+22% Dif. 2021

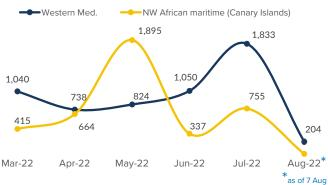
9,670Sea Arrivals²
Dif. 2021: +22%

Arrivals Week 31¹
Dif. last week: -100%
Dif. 2021: -100%

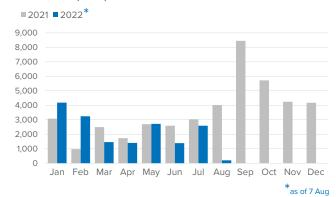
Arrivals in Spain during the last five weeks¹



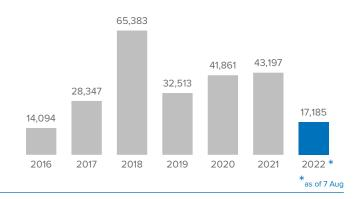
Arrivals in Spain by route during the last six months²



Arrivals in Spain per month²



Arrivals in Spain per year²



UNHCR / Aug 10 2022

Source: <u>UNHCR Spain data portal</u> ¹Based on UNHCR estimates.