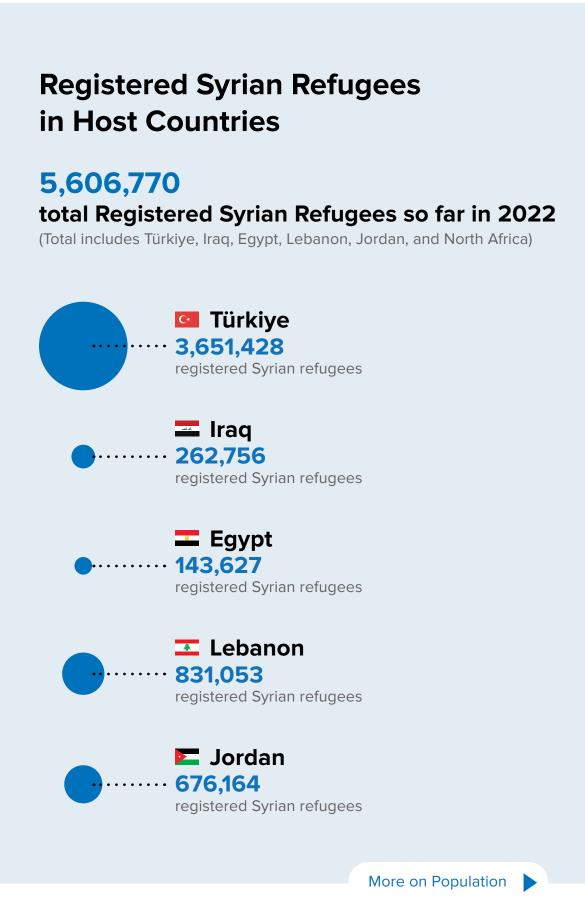




Durable Solutions

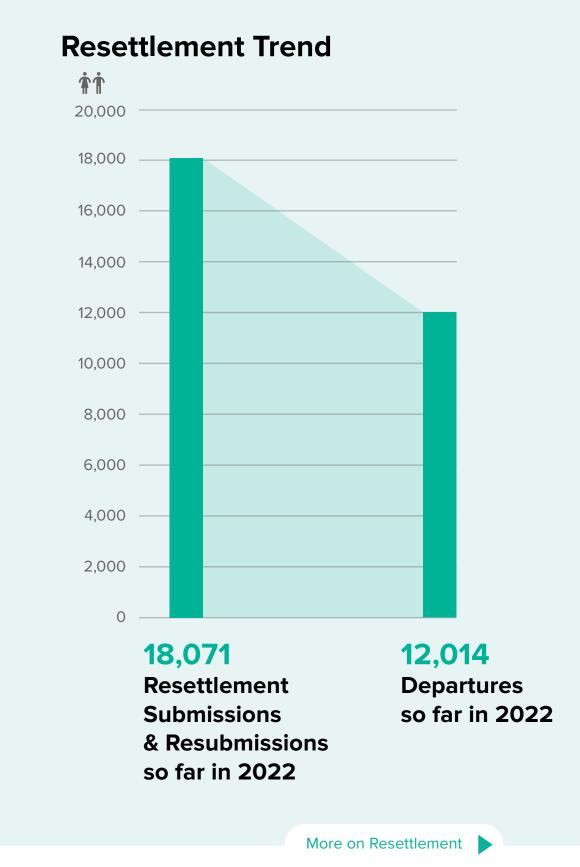
31 July 2022 / Egypt, Iraq, Jordan, Lebanon, and Türkiye

Durable solutions for refugees from Syria are based on a comprehensive protection and solutions strategy which seeks to: 1) support host country and community resilience; 2) enable refugee self-reliance, including access to services, legal work opportunities and livelihoods; 3) expand access to resettlement in third countries and other complementary pathways, and; 4) plan for the return of refugees to Syria, on a voluntary basis, when conditions for a safe, dignified and sustainable return are in place.



Data Source: UNHCR data portal





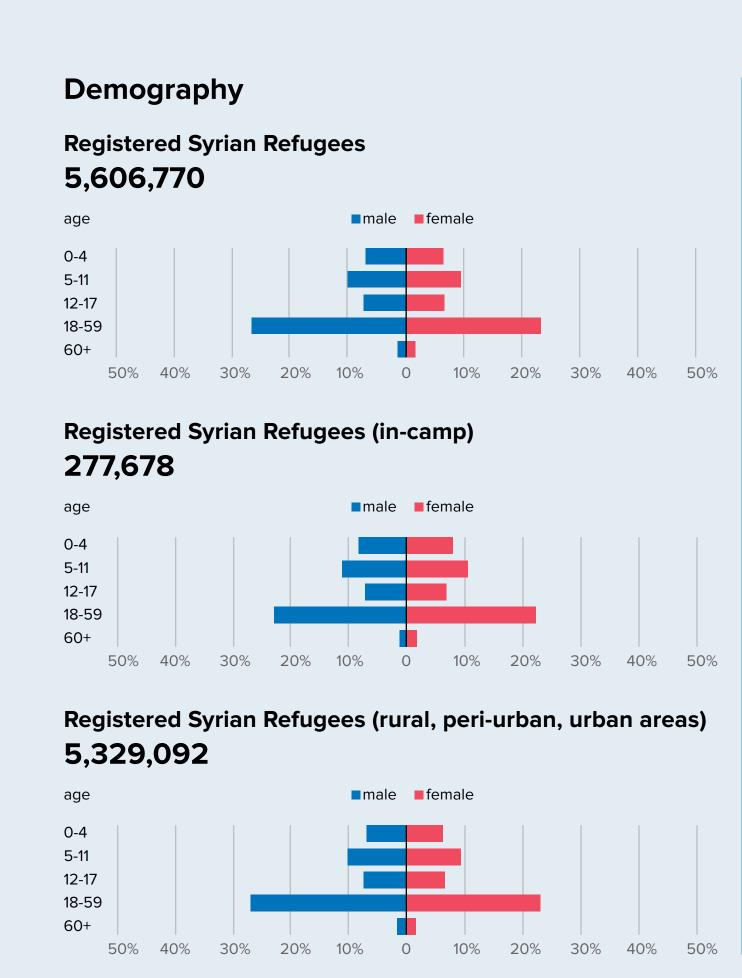




Registered Syrian Refugees in Host Countries

31 July 2022 / Egypt, Iraq, Jordan, Lebanon, and Türkiye

Registered Syrian Refugees in Host Countries 5,606,770 total Registered Syrian Refugees so far in 2022 (Total includes Türkiye, Iraq, Egypt, Lebanon, Jordan, and North Africa) **Türkiye** 3,651,428 registered Syrian refugees **Iraq** 262,756 registered Syrian refugees **Egypt** 143,627 registered Syrian refugees Lebanon 831,053 registered Syrian refugees **Jordan** 676,164 registered Syrian refugees



Key Facts



47% of the registered Syrian refugees are children under the age of 18.



95% of Syrian refugees across the region reside within the host community, mainly in urban areas; **5%** reside in camps.



Syrian refugee youth aged between 15 and 24 years old constitute around 20% of the total registered Syrian population in the five countries.



9% of individuals were found to have a disability in Lebanon, 30% with physical or intellectual needs in Jordan, and 8% of Syrian refugees are considered to have disability in Egypt.





Return Trends

31 July 2022 / Egypt, Iraq, Jordan, Lebanon, and Türkiye

Total Monitored Returns since **2016**

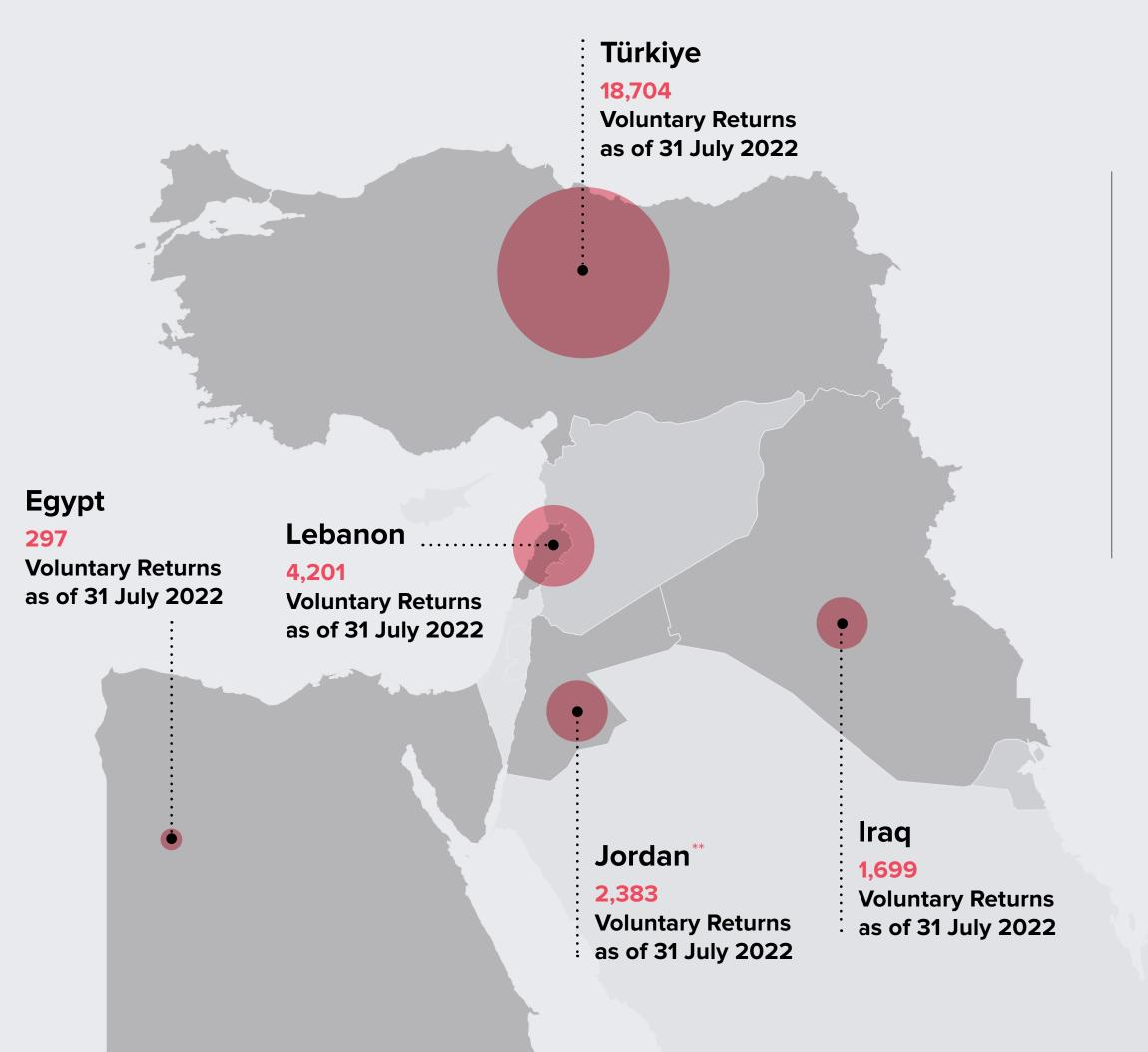
330,435^{*}

142,509 Türkiye 51,727 Iraq 2,053 **Egypt** 70,780 Lebanon 63,366 Jordan

Total Monitored Returns so far in 2022

27,284

18,704 Türkiye 1,699 Iraq 297 **Egypt** 4,201 Lebanon **Jordan** 2,383



Return Average

Daily Return Average in 2022

129

Monthly Return Average in 2022

3,893

^{*} The numbers reported are only those verified or monitored by UNHCR and do not reflect the entire number of returns, which may be significantly higher.

^{**} Since the re-opening of the border on 15 October 2018, the methodology for returns data was adapted. The return data after 15 October 2018 remains tentative and is undergoing validation and readjustments.





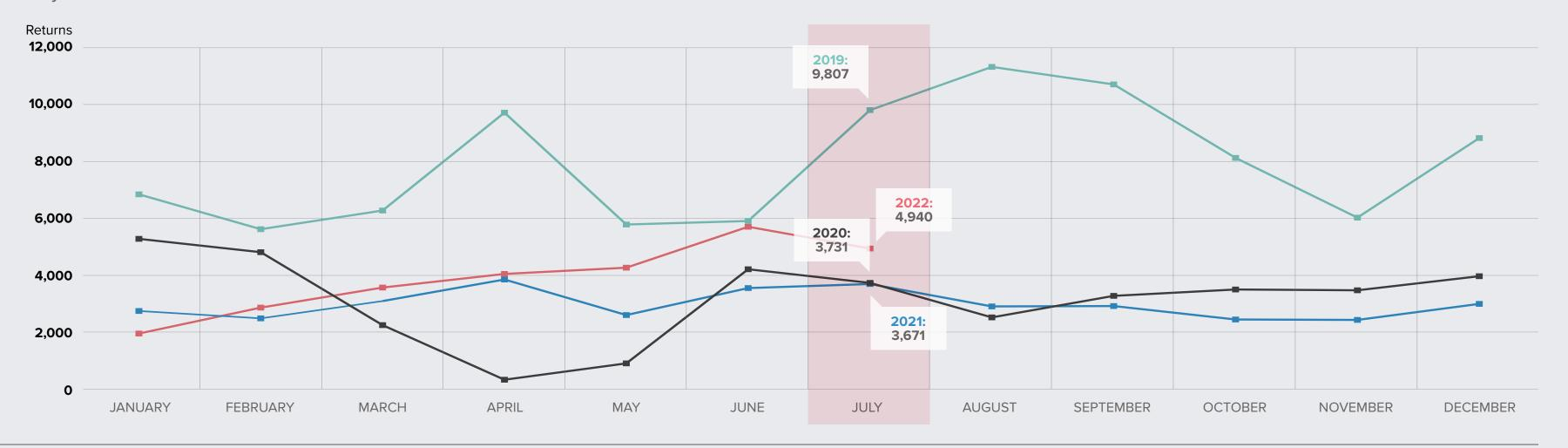
Return Trends

31 July 2022 / Egypt, Iraq, Jordan, Lebanon, and Türkiye

Regional Return Development

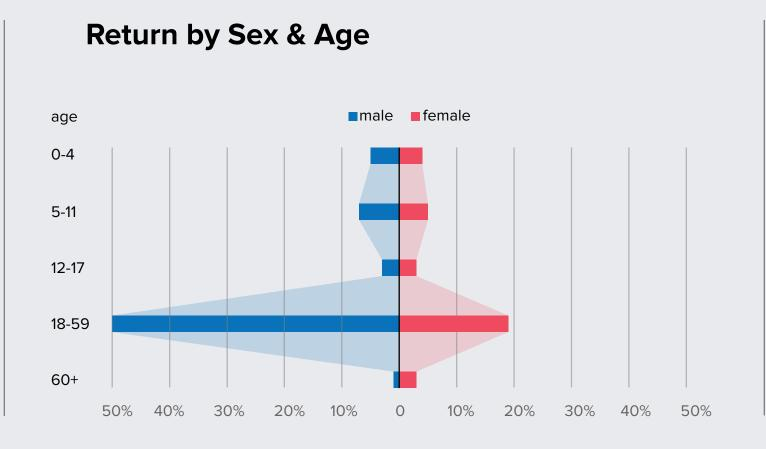
Data Source: UNHCR data portal

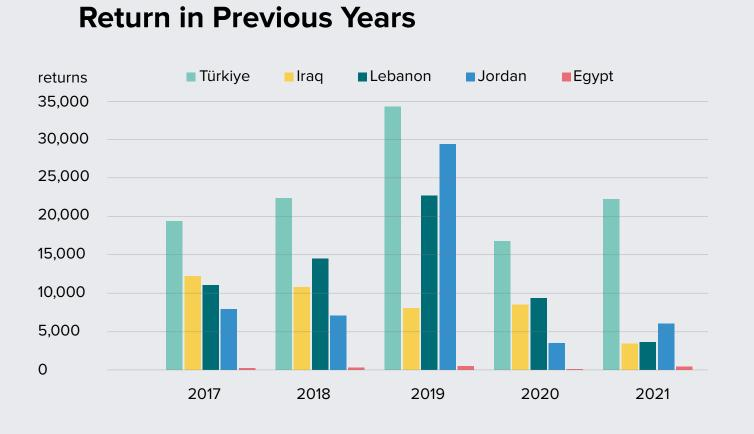




Aleppo Idleb Ar Raqqa Deir-ez-zor Al Hassakeh Hama Dar'a Damascus Homs Rural Damascus Lattakia Tartous Quneitra As Sweida

0 1,000 2,000 3,000 4,000 5,000 6,000 7,000 8,000 9,000









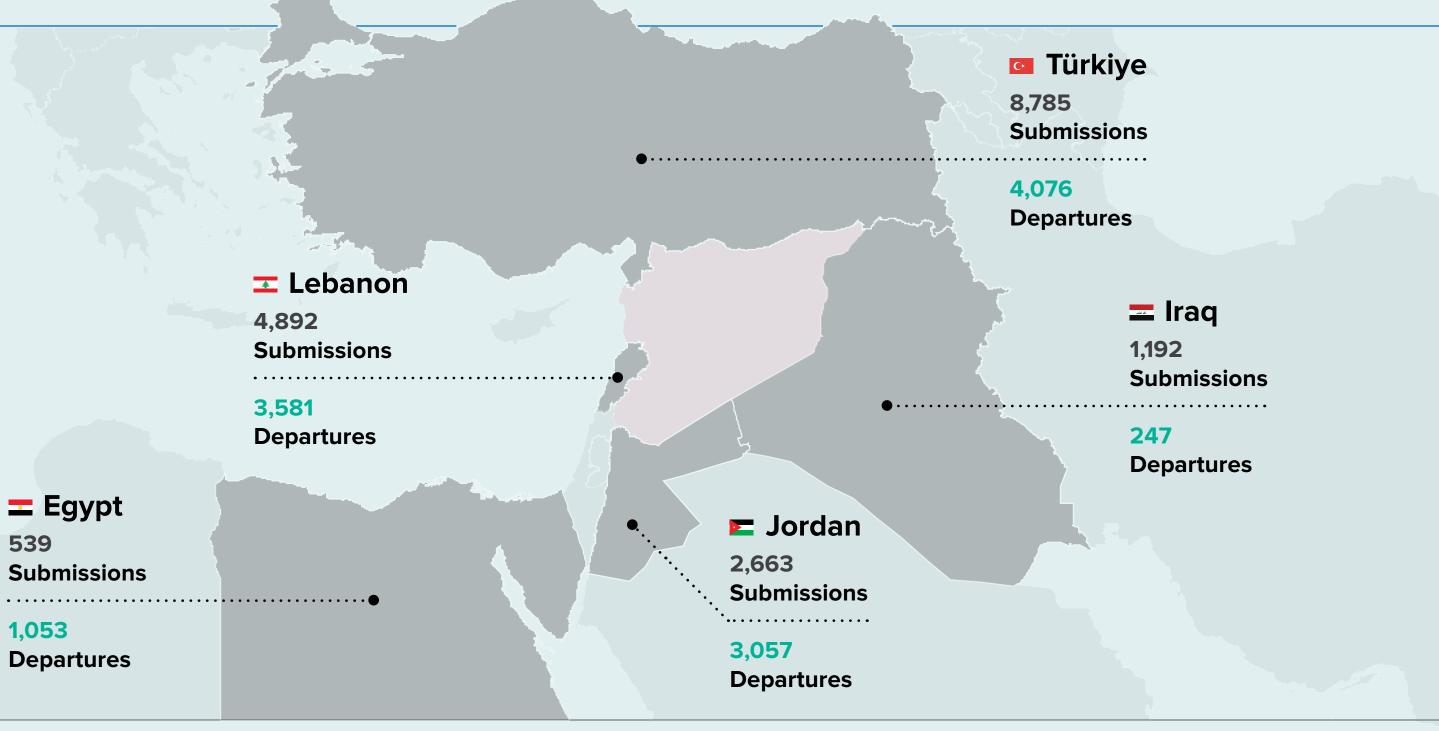
Resettlement

31 July 2022 / Egypt, Iraq, Jordan, Lebanon, and Türkiye

Resettlement Submissions & Departures so far in 2022

2022 Submissions and Resubmissions 18,071

2022 Departures 12,014

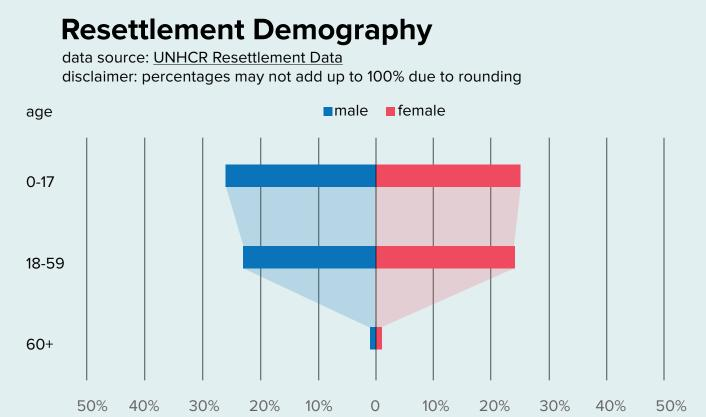


Resettlement in Previous Years



539

1,053



Main Countries of Resettlement

