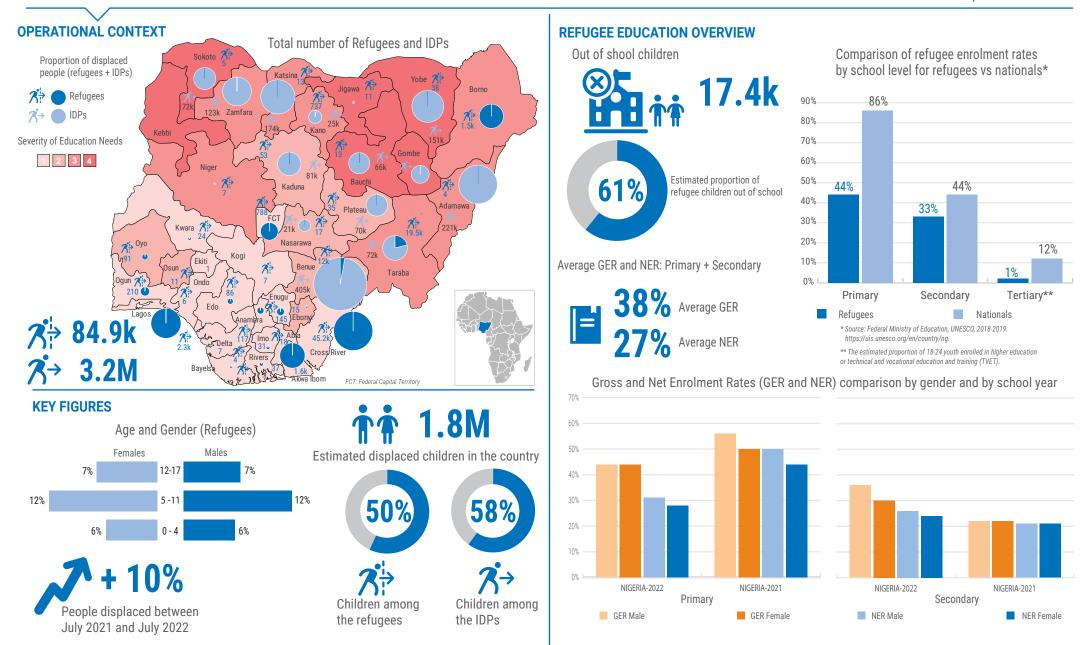


## REGIONAL BUREAU FOR WEST AND CENTRAL AFRICA Nigeria - Education Dashboard: 2021-2022 School Year

September 2022



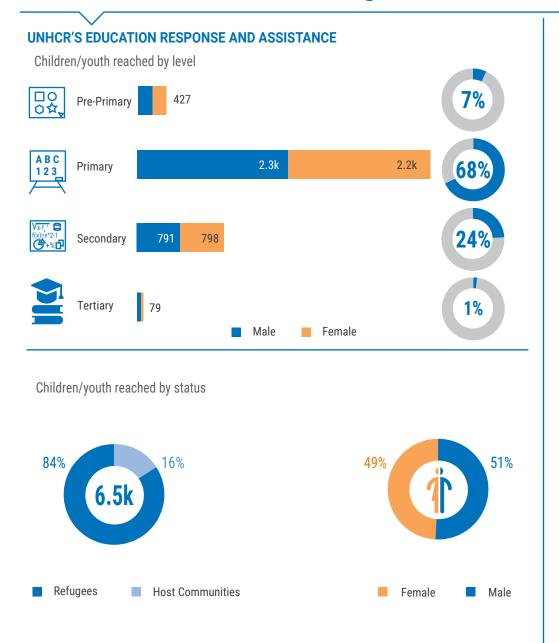
Sources: Displaced population data: UNHCR RBWCA Statistics of refugees as of July 2022, OIM DTM; Education data: RBWCA data consolidation as of August 2022, Assistance data: UNHCR and partners data consolidation.

Data consolidation is based on data available from the different operations. Data may sometimes be partial and do not always consider the whole refugee population. Data reflects the best knowledge of UNHCR and its partners. Disclaimer: The boundaries and names shown, and the designations used on these maps do not imply official endorsement or acceptance by the United Nations Creation date: 23 September 2022 Feedback: berguin@unhcr.org

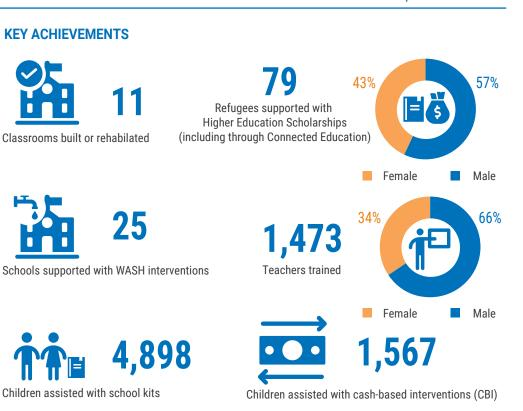


## REGIONAL BUREAU FOR WEST AND CENTRAL AFRICA Nigeria - Education Dashboard: 2021-2022 School Year

September 2022



## Sources: Education data: RBWCA data consolidation as of August 2022; Assistance data: UNHCR and partners data consolidation.



## **KEY HIGHLIGHTS**

- UNHCR partnered with ProFuturo Foundation to provide access to connected education, build teachers' capacity in digital education, and improve quality primary education for refugees in Cross River and Benue State. The majority of children supported live in refugee settlements due to budgetary constraints as they are more easily accessed by UNHCR and its partners.
- Refugee students in the host communities receive very little support due to limited funding and because they are dispersed across several communities in four refugee hosting states typically in rural underdeveloped and sometimes hard-to-reach locations. About 61% of the total refugee population live within these host communities yet are mostly left to fend for themselves.
- Huge gaps remain in tertiary education access as support is limited to DAFI, Progetto Mediterraneo, and UNICORE with limited scholarship opportunities.