

# SPAIN Weekly snapshot - Week 47 (21 - 27 Nov 2022)

The charts below are based on figures from the Ministry of Interior and UNHCR estimates. All figures are provisional and subject to change

Refugees & migrants: sea and land arrivals in week 471



## **Arrivals in Spain**

29,707 Arrivals as of 27 Nov 2022<sup>2</sup>

Dif. 2021

27,933 Sea Arrivals<sup>2</sup> Dif. 2021: -25%

1,774 Land Arrivals<sup>2</sup> Dif. 2021: +57%

240 Arrivals Week 47<sup>1</sup> Dif. last week: +2% Dif 2021: -76%

## **■ Western Mediterranean**

14,522 Arrivals as of 27 Nov 2022<sup>2</sup>

Dif. 2021

12,748 Sea Arrivals<sup>2</sup> Dif. 2021: -27%

1,774 Land Arrivals<sup>2</sup> Dif. 2021: +57%

Arrivals Week 47<sup>1</sup> Dif. last week: -60% Dif. 2021: -81%

#### Northwest African maritime (Canary Islands)

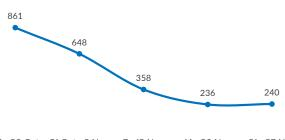
15,185 Arrivals as of 27 Nov 2022<sup>2</sup>

-24% Dif. 2021

15,185 Sea Arrivals<sup>2</sup> Dif. 2021: -24%

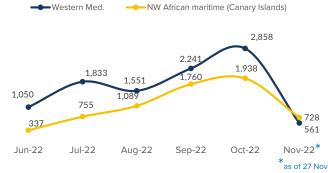
Arrivals Week 47<sup>1</sup> Dif. last week: +33% Dif. 2021: -75%

## Arrivals in Spain during the last five weeks<sup>1</sup>

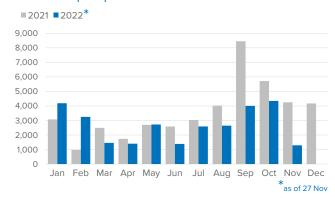


24 - 30 Oct 31 Oct - 6 Nov 7 - 13 Nov 14 - 20 Nov 21 - 27 Nov

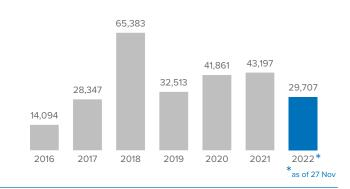
# Arrivals in Spain by route during the last six months<sup>2</sup>



#### Arrivals in Spain per month<sup>2</sup>



# Arrivals in Spain per year<sup>2</sup>



### UNHCR / Nov 30 2022

Source: UNHCR Spain data portal <sup>1</sup>Based on UNHCR estimates.