CCCM CLUSTER

CCCM YEMEN - CLUSTER TARGETS AND REACH - 2022

Dec/2022

2022 CCCM HNO







2022 CCCM PARTNERS



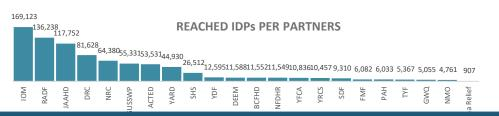
UNHCR AS A CLUSTER LEAD SUPPORTED THE CLUSTER BY FUNDING 12 PARTNERS IN THEIR IMPLEMENTATIONS WITH 47% OF THE CLUSTER OVERALL REACH



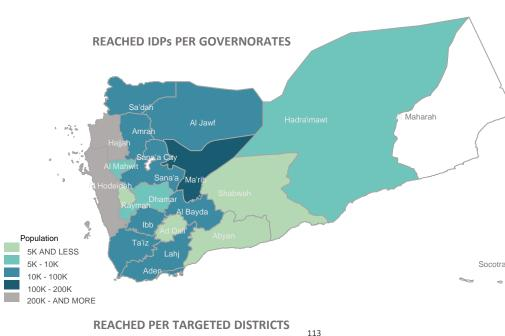
YDR CONSORTIUM HAS SUPPORTED THE CLUSTED WITH CAPCITY BUILDING MATERIALS AND TRAININGS, ALSO HAS SUPPORTED FUNDING 4 PARTNERS IN THEIR IMPLEMENTATIONS

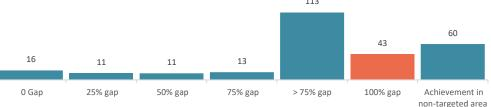
23 DIRECT IMPLEMENTING PARTNERS 1 UN PARTNER (IOM- ALSO A CLUSTER CO-LEAD WITH 20% OF THE CLUSTER OVERALL REACH), 4 INGO PARTNERS AND **18 NGO PARTNERS**

ALSO REACH PROVIDED IM SUPPORT TO THE CLUSTER AND ITS PARTNERS









Data Source : Yemen CCCM Partners Reporting - November 2022 updates

For More INFO : Gabriel Mathieu (MATHIEU@unhcr.org) /Walid Alhashdy ALHASHEW@unhcr.org

For Technical INFO : Afrah Alogaili (ALOGAILI@unhcr.org,



TARGET

4,059

CCCM YEMEN - CLUSTER INDICATORS OVERVIEW - 2022

OF CCCM STAFF AND AUTHORITIES WITH STRENGTHENED CAPACITIES IN SITE MANAGEMENT (DISAGGREGATED) REACHED Aden Hub 49% Al Hudaydah Hub 8% 4,613 CCCM Marib Hub 18% Ibb Hub 18%

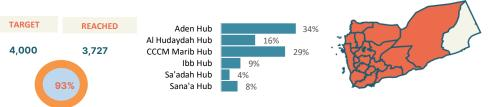
MEMBERS OF FUNCTIONAL COMMUNITY SELF-ORGANIZING COMMITTEES

3%

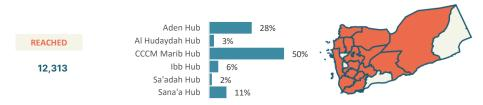
4%

Sa'adah Hub

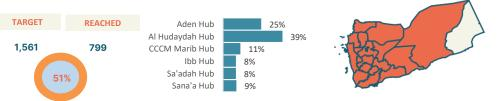
Sana'a Hub



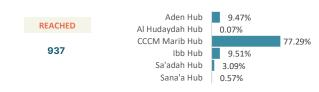
OF REFERRALS TRACKED AND ADDRESSED USING THE AREA BASED APPROACH



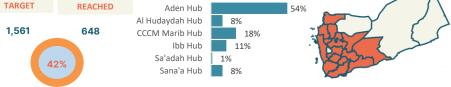
OF SITES WITH FUNCTIONAL SITE MANAGEMENT TEAMS



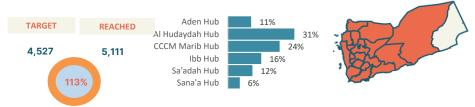
SITE TOOL KITS AND MATERIAL FOR MAINTENANCE, SAFETY AND HAZARD PREVENTION



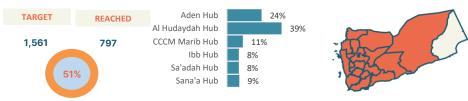





OF MASS INFORMATION CAMPAIGNS CONDUCTED



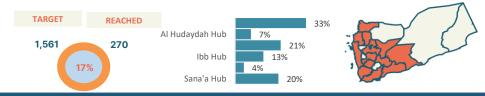
OF SITES WITH FUNCTIONAL COMPLAINTS AND FEEDBACK MECHANISMS **ESTABLISHED**



PEOPLE INCENTIVIZED THROUGH CASH FOR WORK FOR SITE MAINTENANCE




SITES WITH SAFETY AND RISK PREVENTION COMMUNITY-LED PROJECTS



For Technical INFO : Afrah Alogaili (ALOGAILI@unhcr.org)





| 744 |
|-----|
| 7 |
| 774 |
| 40 |
| 537 |
| |



| # of community-based projects aimed at site management and community ownershi | р <mark>О</mark> |
|---|------------------|
| # Members functional community self-organizing committees | 20 |
| Aaverage Mwmbers of functional community self-organizing committees Per Site | 2 |
| # of CCCM staff and authorities with strengthened capacities in site management | 264 |
| # people incentivized through cash for work for site maintenance | 200 |
| # site tool kits and material for maintenance, safety and hazard prevention | 0 |
| | |




people incentivized through cash for work for site maintenance 6 # site tool kits and material for maintenance, safety and hazard prevention 135



| # sites with safety and risk prevention community-led projects | 12 | |
|---|------|--|
| % of sites with functional Complaints and Feedback Mechanisms established | 100% | |
| # of information campaigns conducted | 384 | |
| # of referrals tracked and addressed using the Area Based Approach | 133 | |
| # of community-based projects aimed at site management and community ownership | 12 | |
| # Members functional community self-organizing committees | 22 | |
| Average Members of functional community self-organizing committees Per Site | 2 | |
| # of CCCM staff and authorities with strengthened capacities in site management | 148 | |
| # people incentivized through cash for work for site maintenance | 12 | |
| # site tool kits and material for maintenance, safety and hazard prevention | 12 | |






| # Members functional community self-organizing committees | 404 |
|---|-----|
| Aaverage Mwmbers of functional community self-organizing committees Per Site | 7 |
| # of CCCM staff and authorities with strengthened capacities in site management | 754 |
| # people incentivized through cash for work for site maintenance | 658 |
| # site tool kits and material for maintenance, safety and hazard prevention | 141 |



| # sites with safety and risk prevention community-led projects | 37 |
|---|------|
| % of sites with functional Complaints and Feedback Mechanisms established | 100% |
| # of information campaigns conducted | 106 |
| # of referrals tracked and addressed using the Area Based Approach | 542 |
| # of community-based projects aimed at site management and community ownership | 184 |
| # Members functional community self-organizing committees | 404 |
| Aaverage Mwmbers of functional community self-organizing committees Per Site | 7 |
| # of CCCM staff and authorities with strengthened capacities in site management | 754 |
| # people incentivized through cash for work for site maintenance | 658 |
| # site tool kits and material for maintenance, safety and hazard prevention | 141 |
| | |





| # sites with safety and risk prevention community-led projects | 56 | |
|---|-------|--|
| % of sites with functional Complaints and Feedback Mechanisms established | 100% | |
| # of information campaigns conducted | 79 | |
| # of referrals tracked and addressed using the Area Based Approach | 5231 | |
| # of community-based projects aimed at site management and community ownership | 64 | |
| # Members functional community self-organizing committees | 1122 | |
| Average Members of functional community self-organizing committees Per Site | 13 | |
| # of CCCM staff and authorities with strengthened capacities in site management | 651 | |
| # people incentivized through cash for work for site maintenance | 141 | |
| # site tool kits and material for maintenance, safety and hazard prevention | 13403 | |

Dec/2022

0

0

JAAHD 790K 156 **RECIVED FUND 2022 COVERED SITES 2022** 177.8 33 CCCM STAFF 2022 **COVERED IDPs 2022** # sites with safety and risk prevention community-led projects 1 % of sites with functional Complaints and Feedback Mechanisms established 100% # of information campaigns conducted 1227 # of referrals tracked and addressed using the Area Based Approach 0 # of community-based projects aimed at site management and community ownership 5 # Members functional community self-organizing committees 131 Aaverage Mwmbers of functional community self-organizing committees Per Site 1 # of CCCM staff and authorities with strengthened capacities in site management 121

people incentivized through cash for work for site maintenance

site tool kits and material for maintenance, safety and hazard prevention



| # of referrals tracked and addressed using the Area Based Approach | / |
|---|-----|
| # of community-based projects aimed at site management and community ownership | 0 |
| # Members functional community self-organizing committees | 10 |
| Aaverage Mwmbers of functional community self-organizing committees Per Site | 3 |
| # of CCCM staff and authorities with strengthened capacities in site management | 4 |
| # people incentivized through cash for work for site maintenance | 300 |
| # site tool kits and material for maintenance, safety and hazard prevention | 30 |
| | |



| % of sites | with functional Complaints and Feedback Mechanisms established | 100% |
|-------------|---|------|
| # of inforr | nation campaigns conducted | 4 |
| # of refer | als tracked and addressed using the Area Based Approach | 0 |
| # of comm | nunity-based projects aimed at site management and community ownership | 0 |
| # Member | rs functional community self-organizing committees | 24 |
| Average N | Nembers of functional community self-organizing committees Per Site | 5 |
| # of CCCI | I staff and authorities with strengthened capacities in site management | 36 |
| # people i | ncentivized through cash for work for site maintenance | 85 |
| # site too | kits and material for maintenance, safety and hazard prevention | 0 |




| # sites with safety and risk prevention community-led projects | 19 | |
|---|-----|--|
| % of sites with functional Complaints and Feedback Mechanisms established | 96% | |
| # of information campaigns conducted | 165 | |
| # of referrals tracked and addressed using the Area Based Approach | 276 | |
| # of community-based projects aimed at site management and community ownership | 12 | |
| # Members functional community self-organizing committees | 318 | |
| Average Members of functional community self-organizing committees Per Site | 7 | |
| # of CCCM staff and authorities with strengthened capacities in site management | 333 | |
| # people incentivized through cash for work for site maintenance | 388 | |
| # site tool kits and material for maintenance, safety and hazard prevention | 29 | |

Dec/2022

LUCCCM CLUSTER

CCCM YEMEN - CLUSTER IMPLEMENTING PARTNERS - 2022



| Aaverage Mwmbers of functional community self-organizing committees Per Site | |
|---|--|
| # of CCCM staff and authorities with strengthened capacities in site management | |
| # people incentivized through cash for work for site maintenance | |
| # site tool kits and material for maintenance, safety and hazard prevention | |





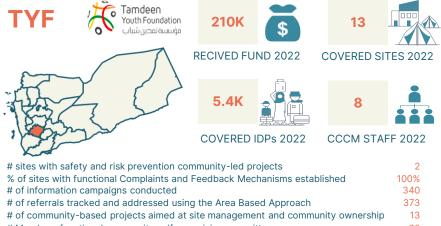
| # Members functional community sen-organizing committees | 24 |
|---|----|
| Average Members of functional community self-organizing committees Per Site | 5 |
| # of CCCM staff and authorities with strengthened capacities in site management | 36 |
| # people incentivized through cash for work for site maintenance | 85 |
| # site tool kits and material for maintenance, safety and hazard prevention | 0 |



| # sites with safety and risk prevention community-led projects | 13 | |
|---|------|--|
| % of sites with functional Complaints and Feedback Mechanisms established | 100% | |
| # of information campaigns conducted | 1215 | |
| # of referrals tracked and addressed using the Area Based Approach | 572 | |
| # of community-based projects aimed at site management and community ownership | 48 | |
| # Members functional community self-organizing committees | 97 | |
| Average Members of functional community self-organizing committees Per Site | 7 | |
| # of CCCM staff and authorities with strengthened capacities in site management | 253 | |
| # people incentivized through cash for work for site maintenance | 1746 | |
| # site tool kits and material for maintenance, safety and hazard prevention | 738 | |

CCCM CLUSTER

CCCM YEMEN - CLUSTER IMPLEMENTING PARTNERS - 2022



| the second se | |
|---|------------------|
| # Members functional community self-organizing committees | 22 |
| Aaverage Mwmbers of functional community self-organizing commit | ttees Per Site 2 |
| # of CCCM staff and authorities with strengthened capacities in site | management 340 |
| # people incentivized through cash for work for site maintenance | 127 |
| # site tool kits and material for maintenance, safety and hazard prev | vention 13 |
| | |



| # of community-based projects aimed at site management and community ownership | 6 |
|---|-----|
| # Members functional community self-organizing committees | 20 |
| Aaverage Mwmbers of functional community self-organizing committees Per Site | 2 |
| # of CCCM staff and authorities with strengthened capacities in site management | 48 |
| # people incentivized through cash for work for site maintenance | 0 |
| # site tool kits and material for maintenance, safety and hazard prevention | 501 |



| # sites with safety and risk prevention community-led projects | 0 | |
|---|------|--|
| % of sites with functional Complaints and Feedback Mechanisms established | 100% | |
| # of information campaigns conducted | 300 | |
| # of referrals tracked and addressed using the Area Based Approach | 124 | |
| # of community-based projects aimed at site management and community ownership | 0 | |
| # Members functional community self-organizing committees | 102 | |
| Average Members of functional community self-organizing committees Per Site | 2 | |
| # of CCCM staff and authorities with strengthened capacities in site management | 58 | |
| # people incentivized through cash for work for site maintenance | 66 | |
| # site tool kits and material for maintenance, safety and hazard prevention | 0 | |
| | | |



people incentivized through cash for work for site maintenance

site tool kits and material for maintenance, safety and hazard prevention For More INFO : Gabriel Mathieu (MATHIEU@unhcr.org) /Walid Alhashdy ALHASHEW@unhcr.org

381





| # of referrals tracked and addressed using the Area Based Approach |
|---|
| # of community-based projects aimed at site management and community ownership |
| # Members functional community self-organizing committees |
| Aaverage Mwmbers of functional community self-organizing committees Per Site |
| # of CCCM staff and authorities with strengthened capacities in site management |
| # people incentivized through cash for work for site maintenance |
| # site tool kits and material for maintenance, safety and hazard prevention |
| |



| # of referrals tracked and addressed using the Area Based Approach | |
|---|----|
| # of community-based projects aimed at site management and community ownership | 14 |
| # Members functional community self-organizing committees | 37 |
| Average Members of functional community self-organizing committees Per Site | 2 |
| # of CCCM staff and authorities with strengthened capacities in site management | 17 |
| # people incentivized through cash for work for site maintenance | 86 |
| # site tool kits and material for maintenance, safety and hazard prevention | 18 |

OTHER PARTNERS

