



118K

Refugees 1.7M Asylum-Seekers 117K

Refugees Returnees

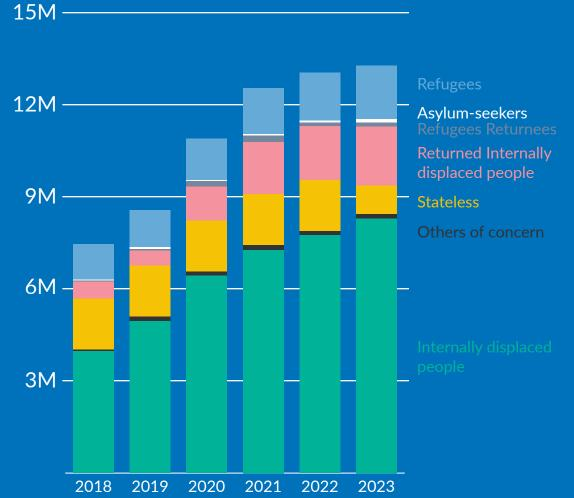
Returned IDPs 1.9M

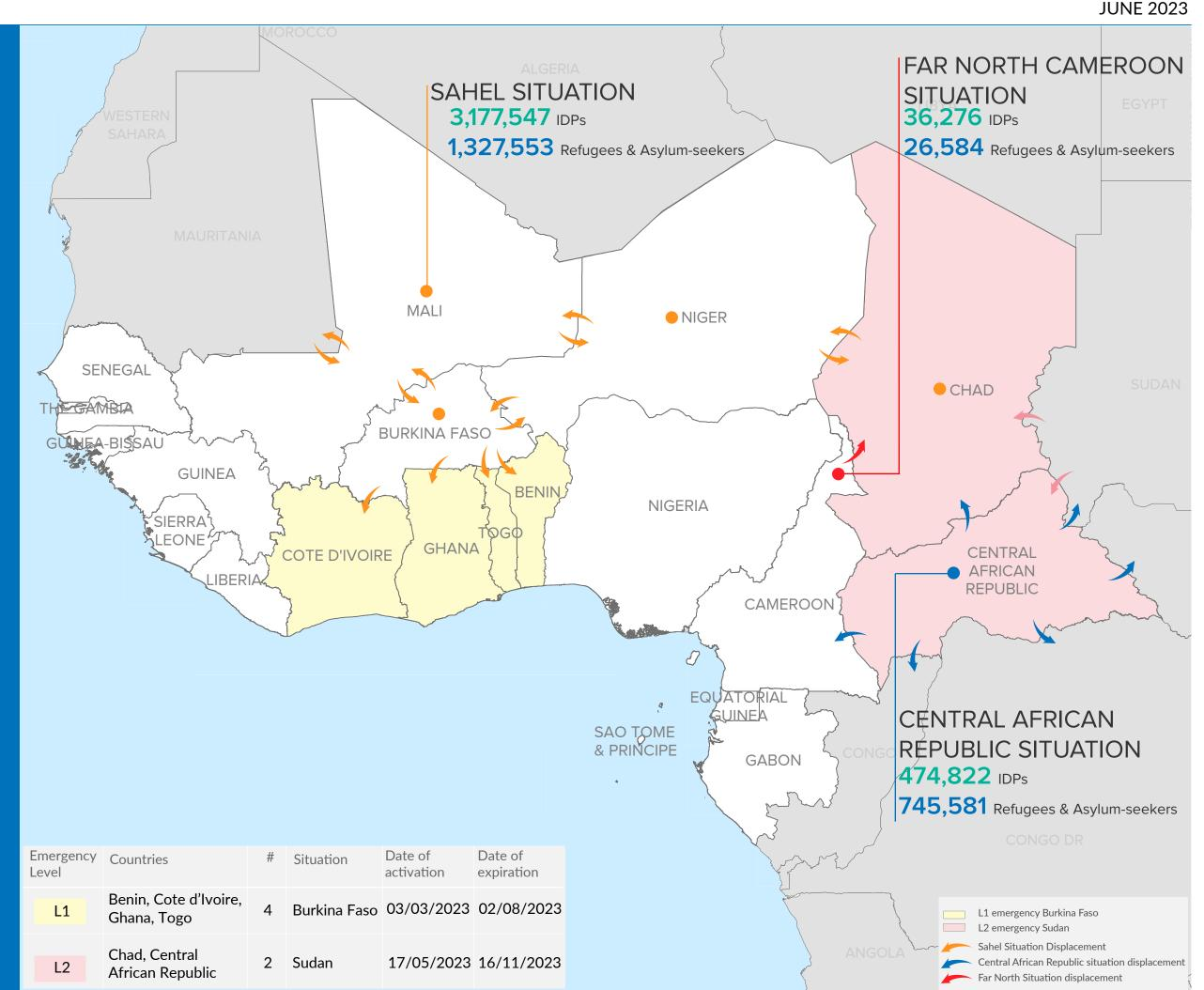
Stateless 931K

Others of Concern 139K

Internally Displaced People 8.3M

General Trends 2018 - 2023





REGIONAL BUREAU FOR WEST AND CENTRAL AFRICA FORCIBLY DISPLACED AND STATELESS POPULATION

JUNE 2023

13.3 MILLION **FORCIBLY DISPLACED POPULATION**

The total forcibly displaced and stateless population to UNHCR in West and Central Africa (WCA) relates to the people UNHCR is mandated to protect and assist. It includes those who have been forcibly displaced; those who have returned home within recent years; those who are stateless or at risk of statelessness; and other groups to whom UNHCR has extended its protection or assisted on a humanitarian basis.

> MILLION REFUGEES & ASYLUM-SEEKERS **MILLION INTERNALLY DISPLACED PERSONS K. STATELESS & AT** RISK OF STATELESSNESS **MILLION RETURNED**

INTERNALLY DISPLACED MILLION REFUGEES

MILLION OTHERS

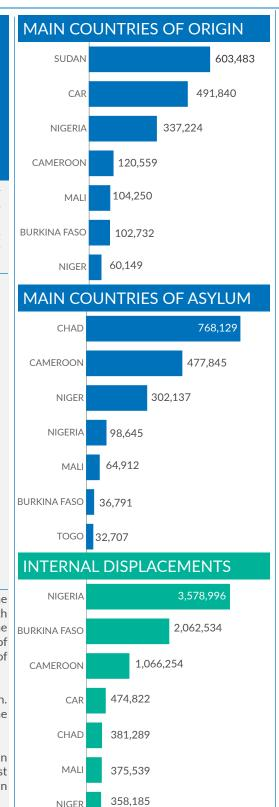
RETURNEES

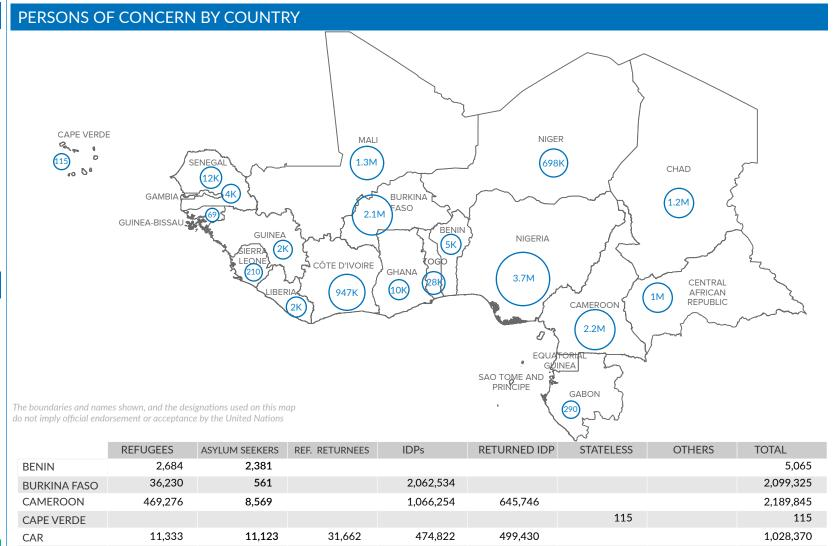
OF CONCERN The total of 1.9 million refugees represents an 15% increase from June 2022. Chad hosts the largest number of refugees in the region with 41%. Cameroon is the second largest refugee-hosting country in the

region with 26%. Sudan, CAR, and Nigeria are the main countries of origin (together 75%) of the region's refugees with a contribution of 32%, 26%, and 18% respectively.

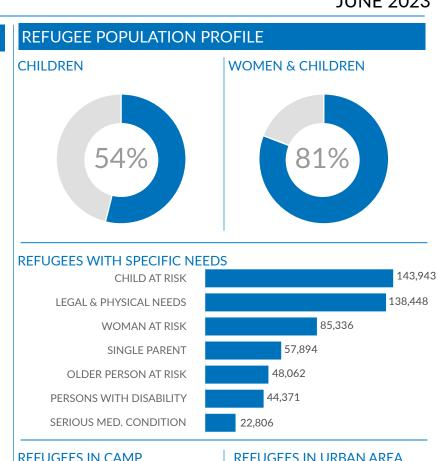
The number of internally displaced rose to an estimated 8.3 million. Nigeria hosts 43% of IDP population in the region. Burkina Faso is the second largest country in terms of IDPs (25%).

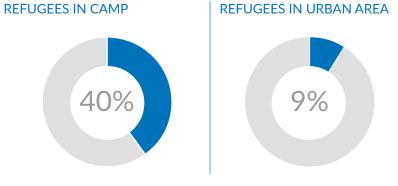
The Lake Chad Basin hosts 31% of forcibly displaced population in West and Central Africa. Central Sahel hosts the second largest number (31%) with the majority being Internally Displaced Persons in Burkina Faso (64%).

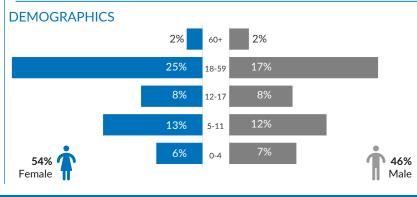




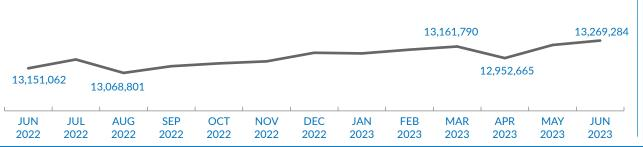
						U -		
	REFUGEES	ASYLUM SEEKERS	REF. RETURNEES	IDPs	RETURNED IDP	STATELESS	OTHERS	TOTAL
BENIN	2,684	2,381						5,065
BURKINA FASO	36,230	561		2,062,534				2,099,325
CAMEROON	469,276	8,569		1,066,254	645,746			2,189,845
CAPE VERDE						115		115
CAR	11,333	11,123	31,662	474,822	499,430			1,028,370
CHAD	762,729	5,400		381,289			101,551	1,250,969
COTE D'IVOIRE	8,746	12,610				931,076	94	952,526
GABON	211	79						290
GAMBIA	3,749	428						4,177
GHANA	6,214	4,206						10,420
GUINEA	2,203	57						2,260
GUINEA BISSAU	32	37						69
LIBERIA	1,222	636						1,858
MALI	64,002	910	85,146	375,539	776,315			1,301,912
NIGER	251,760	50,377		358,185			37,774	698,096
NIGERIA	92,974	5,671	1,319	3,578,996				3,678,960
SENEGAL	11,820	290						12,110
SIERRA LEONE							210	210
TOGO	18,811	13,896						32,707
GRAND TOTAL	1,743,996	117,231	118,127	8,297,619	1,921,491	931,191	139,629	13,269,284







POPULATION TRENDS



SITUATION

CAR SITUATION

These figures represent refugees from Central African Republic in neighboring countries (Cameroon,

Chad, Congo, the Democratic Republic of Congo, Sudan, South Sudan) and IDP in Central African

474,822 **DISPLACED PERSONS**

745,581 INTERNALLY

FAR NORTH CAMEROON

26,584 36,276 INTERNALLY **DISPLACED PERSONS**

These figures represent Cameroonian refugees in Chad and forcibly displaces people following the outbreak of violence in the Far North region of Cameroon in December 2021.

SAHEL SITUATION



INTERNALLY

These figures represent all refugees and IDPs in Central Sahel (Burkina Faso, Mali, Niger), Chad and Mauritania. Refugees from Central Sahel in neighboring coastal countries (Benin, Cote d'Ivoire, Ghana, Togo) are also included.